Practice as Research

The Goldsmiths Press Practice as Research series celebrates and explores the multiplicity of practice research and the ways in which it is published. The series is committed to pushing the boundaries of doing and disseminating research.

OPENACCESS



First published in 2001 by the Computer Related Design Research Studio Royal College of Art, Kensington Gore London SW7 2EU

RCA CRD Research Publications CRD Projects General Editor Gillian Crampton Smith Editor Giles Lane Research Publications designed by Paul Farringdon Copyright © 2001 The Royal College of Art and the Presence Project Team

This edition published in 2020 by Goldsmiths Press Goldsmiths, University of London, New Cross London SE14 6NW

Printed and bound by TJ International Distribution by the MIT Press Cambridge, Massachusetts, and London, England Reflections © Bill Gaver, 2020 Introduction © Phoebe Sengers, 2020

The right of the individual contributors to be identified as the authors of this work have been asserted by them in accordance with sections 77 and 78 in the Copyright, Designs and Patents Act 1988.

Every effort has been made to trace copyright holders and to obtain their permission for the use of copyright material. The publisher apologises for any errors or omissions and would be grateful if notified of any corrections that should be incorporated in future reprints or editions of this book.

All Rights Reserved. No part of this publication may be reproduced, distributed or transmitted in any form or by any means whatsoever without prior written permission of the publisher, except in the case of brief quotations in critical articles and review and certain non-commercial uses permitted by copyright law.

A CIP record for this book is available from the British Library

ISBN 978-1-912685-46-2 (pbk) ISBN 978-1-912685-45-5 (ebk)

www.gold.ac.uk/goldsmiths-press



Introduction

Phoebe Sengers

For the past ten years I have had a pile of identical books on the top of my bookshelf – the last published copies of *The Presence Project*, which I had somehow wheedled out of Bill Gaver when I discovered they had gone out of print. Occasionally, students who enter my office will look up, discover the pile and exclaim, "That's great! I'll take one of those!"

However, what those students don't understand is that while this looks like just a pile of books, that's not what it is. It is actually a shrine to a forgotten classic, a book documenting work that overthrew much of what we thought we knew about how to design interactive products. It's the secret source of concepts and methods that have since flourished in human–computer interaction (HCI) and design, ideas that have become oddly standardised. Having forgotten their roots, these ideas have become normalised, easy, in ways that they never were in this fresh source. Eighteen years after its first publication, it's still full of provocative ideas to learn from. These are the very last copies. They are mine.

So, to their disappointment, my students who wander in don't get them. But don't take me as heartless; I know, and have sympathy with, what these students are looking for. I well remember the last time I taught using it, back when it was still easily available. Then, a student who at the time had been exposed only to scientific methods for technology design told me, "This is the most important book I read in graduate school'. It's my favourite kind of book, too, the kind that breaks open your brain and makes you see the world anew. It explains why what seems obvious is wrong, what seems irrational is possible, what seems frivolous is vital; it opens up a new world of possibilities to explore.

I am relieved that my hoarding days are over, and that you now are about to discover its joys for yourself.

Ostensibly, this book is about design for older people. It does indeed provide both a philosophy and specific design ideas for that. However, the deeper questions animating this book are around who owns technology design, and how it can be approached. Within the field of my home discipline of HCI, at the time of this work, the design of software artefacts was thought of as the job of computer science, software engineering and cognitive psychology. At the Computer Related Design programme at the Royal College of Art, in the creative foment that was the work of Bill Gaver, Anthony Dunne, Ben Hooker, Shona Kitchen and Brendan Walker, those disciplinary perspectives ran headlong into speculative design and the traditions of Situationist art. As HCI met arts-based design, the result was a radical shift in how to think about technology design: simultaneously empirical and deeply speculative, grounded in people's lives but seeing them in the light of radically new possibilities, aware of technology's opportunities and open to technology's many meanings. The result charted new ways to deeply interweave the imaginative and the practical as we envisage technology's roles in our lives.

In the years since *The Presence Project* came out, some of its key concepts and methods have become widely embraced. The idea that interactive technologies are not limited to helping us work or otherwise serve rational purposes has found wide purchase. The field of HCI has embraced many approaches to technology design that are not scientific in any narrow sense of the term. Methods under development in this work, such as Cultural Probes to inspire design from evocative details of people's lives, speculative design as a means to explore what technology could be and the values it entails, and design workbooking as a way to communicate abstract concepts have become widely accepted.

However, something happened to these ideas as they became widely adopted. They became normalised, tame. They became standard, known, conventional. They became unquestionable, easy solutions to avoid thinking too hard about what's challenging in design, in service of just getting on with it. They became the status quo.

That's not what this book offers. There are no clear methods here, no recipes to follow. This book could in principle be used, for example, as a source of more details on how to execute Cultural Probes as a method. However, it warns against this usage:

The approach we developed with the Probes could be used in many different situations, but we are skeptical about developing a formal methodology from them. The results might be beautiful, but as heartless and superficial as an advertising brochure. Instead, the Probes should be seen as embodying an attitude towards research. Their experimental, even risky nature contributed as much to their success as the particular materials we used. (p. 24) This book returns us to a time of radical openness of these methods. It makes clear that they could have been different. Not only could they have been different; they still could be different. These are paths that open up to new places, suggest new possibilities. This book speaks to a different audience than that which has sought to take up these methods as packaged products. It orients instead to those who want to understand where such methods came from, how and why they were innovated, and to break out of conventions in their own ways – including the conventions this work accidentally established.

This is, then, not a how-to book. It is instead a book full of ideas that invite re-interpretation and re-appropriation. It is explicitly anticonvention. It is clear, in its own way, but not in the way of science. The text is indirect, reticent, unsettling. It is purposefully fragmentary. It is less a book to understand, more a book to do something with. Why? One hint arrives in how the authors write about experimental narratives: '[i]n serving to momentarily disrupt the flow of cause and effect, they may open a space in which the audience can find glimpses of causal possibilities beyond the ordinary' (p. 83). Like the Probes, this book provides evocative glimpses of a rich design process, rather than a coherent narrative that explains away the wonder. The text, then, simultaneously invites and challenges interpretation. The book's passages are clear, but their purpose in the overall narrative is left open. *You* have to make sense of it. It is evocative, ambiguous – and therefore eminently reusable.

Brian Massumi writes, 'A concept is a brick. It can be used to build a courthouse of reason. Or it can be thrown through the window.'1 This book is full of bricks. You can use them to build wonderful design, or you can use them to blast holes through existing conventions and make something out of the ordinary appear. Do something good, do something wonderful with this gem in your hands.

¹ Massumi, Brian. "Translator's Foreword'. In Gilles Deleuze and Félix Guattari, A Thousand Plateaus: Capitalism and Schizophrenia. Minneapolis, MN: University of Minnesota Press, 1987, p. xii.

OPENACCES

Reflections

Bill Gaver

A lot of time has passed since Presence, but a few incidents from those two-and-a-half years are flashbulb memories for me.

I still have the fleece I bought in a shop near the subway station in the Bijlmer, after nearly freezing in the concrete no-man's-land just outside the centre where we had been standing around talking to passersby about our cardboard and clothes-rail sloganboards.

I remember the sound of water and birdsong through the headphones I wore in a field outside Peccioli, using a parabolic microphone to test our ideas of a local radioscape, with our local partners and a few villagers hanging around nearby, bemused.

And the conversation with Tony in the Netherlands Design Institute library, waiting to travel back to London after our first visit to the Bijlmer, tossing ideas back and forth until we had a pretty complete plan (including the name he suggested) for the Cultural Probes.

Most of all, I recall the moments of mischievous delight and even gratitude that would punctuate the day-to-day work (long waits at the airport, lengthy meetings, getting on with things in the studio) as we found ourselves in another strange situation, brought there by the freedom to entertain odd ideas and try out the things they suggested.

The ways we worked in Presence seemed utterly foreign to received versions of human–computer interaction, psychology, sociology and even research in general. This didn't bother us. We enjoyed our freedom. And in the course of the project, we invented a new way of pursuing research, from initial encounters with users to empirical studies of new systems, and from conceptual design to making and testing prototypes, and even to reporting our work in a book. Each step was motivated by the situations we found ourselves in, not by disciplinary considerations or potential publishing opportunities. And each step led us further into a new territory, one filled with new views that seemed strange yet familiar, like coming home to a place you'd never been before. It was a way of working that was radically different from what I'd done before, and one that has coloured my work ever since. * * *

For me, Presence was our own little TAZ.

A Temporary Autonomous Zone (TAZ), a notion introduced by anarchist and poet Hakim Bey in his eponymous book of 1991, is pretty much what the name suggests: a place and people that frees itself from surrounding political and cultural conventions to find new ways of being with each other and the world – but only for a limited time.

Before this, radical commentators such as Herbert Marcuse and Guy Debord (amongst others) had observed that every movement that threatens to escape the dominant capitalist/neoliberal culture inevitably gets subsumed and commodified by it. The hippie dropout culture fuelled the Coca-Cola brand in the 1970s; Iggy Pop sold car insurance in 2009; Colin Kaepernick, the footballer who knelt in protest against police brutality and racism, featured in Nike advertising campaigns in 2018; the environmental movement is currently being co-opted in green-washing campaigns by oil companies and cynical politicians. It's as if mainstream sociopolitical culture is the Borg from Star Trek: 'We will assimilate. Resistance is futile.' There's no way to escape the machine.

Bey turned this logic on its head to suggest that the inexorable assimilation of countercultures is not a reason for despair. Instead, we should celebrate the fact that those countercultures existed in the first place – they were indeed autonomous, even if limited in time and space. We should recognise that freedom is episodic, that it blooms and fades here and there, eluding structures of convention and control but with a finite lifespan. We need not, cannot, wait for the complete liberation of humanity for all time; we can, and do, experience freedom, justice and joy piecemeal, in different locations and times, and we can work to recognise and nurture those moments.

Presence was our own little TAZ - a time and a place and a set of people with the freedom to rethink and re-do how researchers relate to people, how we pursue new understandings, how we think about technology's roles in our lives and how we act in the world to try out and extend our ideas.

What this book might offer, then – beyond the detailed stories of our encounters in Italy, Norway and the Netherlands, beyond the ways the Radioscape, Digital Boudoir and Projected Realities proposals reconceived community technologies, beyond the Sloganbenches and Imagebank as examples of iconoclastic digital products, beyond even the ways that Cultural Probes and design workbooks and low-tech tests and highly finished research products and all the rest of it pointed to what a design-led research approach might be - is a hint about how a project can turn into a TAZ.

* * *

Presence took root in a singular environment as far as our team went.

I was new to design, having joined the Royal College of Art's fledgling Computer Related Design (CRD) group a year or so earlier. I was burnt out on traditional HCI research – despite having established a reputation in the field, it felt like an endless cycle of student work: clever but somehow emotionally disengaged. CRD's students and staff offered a mix of ideas, designs and aesthetics that I found refreshing, original and often delightful, even if I couldn't decide whether they were breaking new ground or merely naïve. I suspected it was the latter but liked it anyway. Joining felt like moving from a big city to an eccentric little village – a pleasant kind of career suicide.²

Earlier that year, I had had my first real conversation with Tony Dunne, who I only knew as a soft-spoken, Irish graduate student in our studio. It was to be several years before he finished the thesis that would become *Hertzian Tales*, the seminal book that unleashed Critical Design on the world. We drank wine at some reception or other as he described his Pillow project: an LCD screen, embedded in a translucent plastic brick inside an inflatable pillow, that glowed in response to electromagnetic radiation from radio, TV, the stars or wherever, configuring users as digital voyeurs in an enquiry into human values and alternative technologies he called a design fiction. I was intrigued and excited; the layers of logic and range of considerations fascinated me with new possibilities for design and design research. So, when Gillian Crampton-Smith, the founder and leader of CRD, asked us whether we would be interested in joining a nascent collaboration to bid for an EU grant, I suggested to Tony that we work together on the project, and he agreed.

Later, when Presence was funded – after a blur of meetings with partners, and a frantic session lasting late into the night in

² As it turned out, I was the naïve one: under Gillian Crampton-Smith's lead, CRD was already home to hugely skilled and influential designers, including Colin Burns, who led the course with acumen and care, and went on to lead his own groups at Interval, IDEO, the BBC and Apple; Fiona Raby, whose research explored new forms of ambient telecommunications and community social media that are still fresh today; Durrell Bishop, whose marble answering machine basically invented tangible computing; and many other staff and students – and, of course, Tony Dunne, who co-led the Presence Project.

which I wrote what now seems a hopelessly unfundable proposal – we started building our team. Shona Kitchen was an architecture graduate who was adept at researching out-of-the-way projects and artefacts to contextualise projects. Ben Hooker was a recent CRD graduate who persistently strayed from his original training to explore graphic design and interactive multimedia with a quirky eye and wry sensibility. Brendan Walker had a background in engineering and product design and contributed his skills with an ironic, sometimes sardonic sense of humour.

Our team took shape in an environment that was fertile not because it was well-tended, but because it was unspoiled.

Beyond the Computer Related Design department, the Royal College of Art provided an institutional setting that was simultaneously fecund and unrestrictive; nobody tried to tell us how to do our research, or to explain why what we were doing was wrong, because despite being home to a myriad of talented staff and students, well-versed in artistic and design practice, at the time traditional academic research projects – much less funded ones – were rare at the RCA.

Meanwhile, the I3 programme – an initiative of the EU's Future and Emerging Technologies group that funded Presence along with a collection of other interdisciplinary and international projects – was headed by Jakub Wejchert, a leader who not only said he wanted fresh and independent research but was willing to fund it. He indulged our and others' experimental research with optimism and an open mind.

Finally, our partners from the Netherlands, Italy, Norway and London were generous in supporting our work. Sometimes this took the form of active collaboration, as with Elena Pacenti's contribution to the Probes. Sometimes it involved tacitly condoning things that neither they nor we entirely understood. And at least once, their help meant preventing us, despite our insistent urging, from doing something that might have been widely disruptive and illegal (why are radio transmitters sold if you can't use them?).

This rich and permissive environment made things easier for us than they might have been. There was a liminality to it – a feeling of working on borders, and during transitions – both at CRD and the Future and Emerging Technologies group. None of this was business as usual for them, and that meant they didn't try to enforce normality on us either.

At the same time, our team was poised to take advantage of this freedom. In retrospect, it wasn't so much the range of skills we brought to the project that allowed it to become a TAZ, but the way

the project encouraged us to work outside our areas of expertise – design was new to me, and working with people in their communities, empirically, as research, was new to the others. For me, it felt like working not in a disciplinary or multidisciplinary way, but in an urdisciplinary one, a way beneath discipline, in which I could bring to bear all my ideas, curiosities and speculations rather than just those I'd learnt at school or in research labs.

Hand in hand with this – and for a variety of reasons – we were not inclined to play it safe. We agreed early on not to follow standard methodologies or work towards typical outcomes, but to explore new ways of working and to design from new perspectives. We relinquished utility as a goal for our designs, and that meant finding new values and the design strategies to serve them. We discarded traditional methods of engaging with users, and that allowed us to invent new ones. We told unusual stories about the communities based on what we found, and this motivated unusual designs in turn.

* * *

In retrospect, then, the Presence Project was the result of a particular group of people, sharing an unorthodox perspective, working together at a singular time, in exceptional circumstances.

If I had to make a recipe based on our experiences for making a project into a TAZ, it would go something like this.

- 1. Find an environment with resources but few rules.
- 2. Form a group of people that are willing to let go of what they know and take risks.
- 3. Work in the present and avoid thoughts of the future.

4. See what happens.

That seems unsatisfactory, though – almost tautological, and almost impossible to achieve. Besides, if there's one thing Presence should teach us, it's that recipes are bogus. Examples can be helpful, and that's why we're offering this book again. However, examples are not just to be admired or inspired by. They're to argue with, to repudiate, to mock and to try to better. And that, too, is why we're offering this book. AN EXACT REPRODUCTION OF THE ORIGINAL EDITION FOLLOWS THIS PAGE

OPERACCESS

THE PRESENCE PROJECT

RCA CRD PRESENCE TEAM ANTHONY DUNNE & WILLIAM GAVER WITH BEN HOOKER, SHONA KITCHEN & BRENDAN WALKER

WRITTEN BY WILLIAM GAVER

DESIGNED BY BEN HOOKER

RCA CRD RESEARCH

THIS BOOK DESCRIBES THE COMPUTER RELATED DESIGN DEPARTMENT'S RESEARCH FOR THE PRESENCE PROJECT. THIS WAS ONE FACET OF A LARGER PROJECT INVOLVING:

DOMUS ACADEMY, MILAN HELEN HAMLYN RESEARCH CENTRE, LONDON HUMAN FACTOR SOLUTIONS, OSLO INNOVATIVE DEVICES & ENGINEERING FOR AUTOMATION, PISA NETHERLANDS DESIGN INSTITUTE, AMSTERDAM CRD RESEARCH, ROYAL COLLEGE OF ART, LONDON SCUOLA SUPERIORE S'ANNA, PISA TELENOR, OSLO

WITH THANKS TO

G. BERKEL, S. BORSBOOM, MR. BROWN, L. CHRISPINA, MR. AND MRS. VAN DAAL, MS. DRIESSEN, R. FROIS, ROSINDO FROLIJK, V. GOMEZ, MR. AND MRS. HARSONO, MR. HUNSEL, CELIA DE JESUS, I. KELLY, E. KLAS, MS. LEEMHUIS, MAINTZ, H.A. MEENG, P. MESMAN-SILOOY, NEL NIESING, A. OBISPO, J. PATRICK, MAURITS SCHMIDT, C. SCHUTTE, J.C. STEIJN, MR. SUHADIJANTORO, NEL VENTE, MR. VERHOEF, E.J. WIJNGAARD AND J.P. VAN WINSEN, WHO LIVE IN THE BIJLMER

MAJ BIRGIT RØRSLETT, ELSAKARIN RINGKJØB, MÅLFRID BRU, BODIL BRØGGER, ANNE-MARI SIMERS, ELSE ZIMMER DAHL, EDVIN SAETHER, INGEBORG VON HEIMBURG, GUNNAR BAY, KIRSTEN BAY, EVA BALKE, BERIT MICHAELSEN, INGER LAMPE SØHOLT, JON SVERRE DAHL, ARNE RØNNING, BARABARA ROBØLE, KARI NORDBYE, EBBA REIMERS, HILDE MOWOINCKEL, GERD SVENNEBY AND ELSA WAAGENES UDEJØRG, WHO LIVE IN OSLO

CASATI MARTA, FIORINI BRUNO, FUSI MARISA, MACELLONI VASCO, MAZZEI FLORIS, SIMONCINI GIORGIO AND TURINI CARLA, WHO LIVE IN PECCIOLI

PAUL BENCZE, JANNEKE BERKELBACH VAN DER SPRENKEL, SIDSEL BJØRNEBY, ESTHER DE CHARON DE SAINT GERMAIN, SIMON CLATWORTHY, DANIELLE VAN DIEMEN, SASKIA 'T HART, KAY HOFMEESTER, CECILIA LASCHI, ELENA PACENTI, MARCO SUSANI AND JOHN THACKARA

JAKE BEAVER, BARBARA BRUGOLA, SAMANTHA DYER, PAUL FARRINGTON, RAY GRIFFITHS, HARVEY HARDAWAY, JON HIRSCH, LEIGH HIRST, SARAH PENNINGTON, FIONA RABY, ANNE SCHLOTTMANN AND GILLIAN CRAMPTON SMITH

Contents

11 INTRODUCTION

- 12 APPROACHES TO AGING
- 13 THE SITES
- 14 THE STRUCTURE OF THIS BOOK

21 CULTURAL PROBES

- 21 MATERIALS
- 22 INSPIRATION NOT INFORMATION
- 23 GIVING AND RECEIVING

75 **PROPOSALS**

- 76 PECCIOLI RADIOSCAPE
- 77 MAJORSTUA DIGITAL BOUDOIR
- 78 BIJLMER PROJECTED REALITIES

131 EXPERIMENTS

- 131 RECONNOITRING PECCIOLI RADIOSCAPE
- 133 PROVOKING THE MAJORSTUA
- 135 INTERVENING IN THE BIJLMER

167 THE BIJLMER TEST

- 167 FOCUSING THE DESIGN
- 178 PREPARATIONS
- 179 TESTING THE PROTOTYPES
- 182 WHAT WE LEARNED
- 207 COMPLETION
- 207 LEAVING THE BIJLMER

211 REFERENCES

- 36 PROJECTIVE TESTS
- 82 NARRATIVE
- 96 RADIO
- 106 NEURAL NETS
- 202 ACCOUNTABILITY

OpenAcces

Foreword

The big problem with information technology is that it tries so hard to be rational.

By contrast, humans are happy to be rational only part of the time. Most other times (apart from the fact that they sleep so much) people operate in very different modes: of daydreaming and pondering; of joy and melancholy; of hope and of despair ... apart from all the other subliminal states of which, most of the time, we are not even aware. Now, all of these I would call the non-rational. To be clear, by non-rational I do not mean irrational – that is a word that (because of the rationalists) has taken on a pejorative expression of impetuousness, rashness or absurdity, which the non-rational cannot be reduced to, but can clearly embrace.

Because all information technology systems have started out in life with a big ration of the rational, the logical conclusion seems to be that, indeed, we should work towards a new and perfect world – a technocracy directed by the empty ethos of machines. Projects under the i3 research initiative – and in particular PRESENCE – rejected this purely positivistic absurdity, that along with the development of the computer, has been furiously promulgated over the last 50 years. However, rather than taking a 'neo-Luddite' stance, i3 aspired to start from human-centred notions to see how new technology could be invented and interwoven in that context. It asked for ways of supporting (and not replacing) everyday people doing everyday things: of supporting creativity and imagination, of friendship and community, having a chat, of ...

Now, if anything of this 'speaks' to you, then you should read this book – if not, then perhaps you should quickly put it away. What it offers is one account of an exploration of how to do the seemingly impossible – of how to investigate, reflect and design for the non-rational. This, I believe, is just at the tip of a very big iceberg that many will explore in the future.

Cultural Probes, park benches in Amsterdam, neural networks, radio soundscapes, as well as a small village in Tuscany, are amongst many of the intriguing topics covered in this visual book. In doing so, it explores the creative potential of co-design, as well as the potential of human ambiguity. In result, it points to how people in communities can start expressing and experiencing themselves in new and subtle ways, and how – paradoxically – information technology can help.

Jakub Wejchert

Future and Emerging Technologies Unit, European Commission*

Introduction

As technology increasingly pervades our everyday lives, many people find themselves ambivalent about the digital revolution. Current technologies tell stories about ourselves that are difficult to reject – who would deny wanting to be more effective, to communicate better with friends and family, or to keep up with the latest innovations? Yet current products don't tell the whole story. Endorsing some values while neglecting others, technology seems to seduce us into becoming a kind of people we don't always want to be.

This book describes a project, called Presence, that investigated ways technology can be used to increase the presence of older people in their local communities. Rather than taking the obvious route of addressing older people's problems, we sought to offer new opportunities, to amplify existing pleasures, to create new situations for communication and insight. We explored how technology might tell stories and support values different from those currently recognised in research, industry, and the marketplace.

Our design methods were inspired, in part, by the contemporary arts, a foundation quite different from the scientific tradition used in most of the technology industry. We embraced ambiguity, for instance, as leaving room for exploration, encouraging imagination, and allowing people to project their hopes and desires onto the products of our design. Subjectivity was valued as well: by advocating our own interests and desires as well as those of the older people, we encouraged a dialogue about possible futures. We based our designs on the older people's situations, but extended them in our imaginations to create new technological narratives that filtered and built on aspects of their lives. This approach, and the experimental techniques it engendered, allowed us to work both playfully and purposefully, breaking the boundaries of prevailing scientific approaches to address new values and emotions.

This is a book about process, then, suggesting new ways that designers can engage with people, envision speculative futures, and realise them. It is also a book about technology, and how it might reflect more complicated aspects of our lives than it currently does. It is a book about older people, and our perspective on the opportunities they might grasp and how they might relate to the world. Most fundamentally, however, this is a book about ideas – evoking, communicating, developing, and instantiating them in the form of prototype designs. **THE PRESENCE PROJECT /** The Presence project was a two-year investigation of innovative interaction techniques for increasing the presence of older people in their local communities.

Presence was one of an original thirteen projects funded by the i3 (Intelligent Information Interfaces) initiative of the European Union's Esprit programme on information technology. In seeking to address the implications of technologies merging into everyday life, i3 represented an experiment in European funding, explicitly recognising the importance of human and societal factors as well as technological advances. Thus it encouraged participation not only of the usual players – computer scientists, human factors specialists, and cognitive psychologists – but also a wider set of contributors, including designers.

We joined with colleagues from seven other organisations in four countries to form Presence. Our team from the Computer Related Design department at the Royal College of Art was one of two design teams; the other came from the Domus Academy in Milan, Italy. Five research teams, located in Norway, the Netherlands and Italy, were already involved in projects with local older people. Finally, Design Age Network, also located at the Royal College of Art, and the Netherlands Design Institute, in Amsterdam, served as resource organisations, providing years of experience of designing for older people on the one hand, and administrative and publishing support on the other.

The Presence group formed about a year before the project started, to discuss how new technologies might improve the lives of older people, and we submitted a proposal in 1996 which was ultimately funded in early 1997. The plans were broad and open: we knew little more than that we wanted to find ways to encourage older people to become more engaged with their communities, using a variety of methods from traditional human-factors and user-centred design to more artistically inspired design approaches.

We do not attempt a full account of the Presence project here. Instead, we focus on our role as speculative artist-designers in the project, using unconventional techniques and proposing unusual designs to address the lives of older people. A more comprehensive account of the project may be found in *Presence*, a book published by the Netherlands Design Institute.

APPROACHES TO AGING / In taking on a project dealing with older people, we were aware of trends that made it an important endeavour – the 'greying' of society, the difficulty of funding care and services as the proportion of the population in work decreases, the increasing social isolation older people face with the breakdown of the nuclear family, and so on.

At the same time, the danger of such a project was that it would lead to 'worthy' designs, focused so much on solving problems that the results would lose any possible joy or interest. Not only would such designs become uninteresting to us as designers, but, we thought, to older people as well. By emphasising only the negative aspects of their lives, such designs would manifest a kind of 'benevolent ageism' reinforcing perceptions of older people as frail and needy. At worst, such designs could imply undesirable roles for the older people, having an effect diametrically opposed to our original intentions.

Thus we set out to challenge stereotypes of the elders from the outset of the project. We reminded ourselves of the large number of culturally powerful people – artists, businessmen, writers – in their seventies or eighties. We remembered stories our grandparents told us, for instance about gambling at illegal drinking parties, which emphasised that older people are not necessarily 'nice' any more than they are needy. Through stories like these, we sought to bridge the gap between young and old, to recognise the continuities between our experiences and those of older people.

In challenging stereotypes, we also undermined assumptions about the proper way to work with older people. Rather than making our design process simple and supportive, we realised that we could challenge the older people, provoking them to join in a process of imagination and speculation that might lead to new ideas and opportunities.

Throughout the project, our working hypothesis that older people do not need to be protected or cosseted was repeatedly confirmed. At each stage of the design, the elders responded to provocations, challenges and speculations with curiosity and imagination. Typically, in fact, we and our local partners were more hesitant than they were. One of the lessons we learned from the project was to respect our elders – and not in the typical, somewhat condescending, sense of the term.

THE SITES / Central to the structure of the project were the three communities with which our research partners were already involved. Rather than designing for a generic concept of 'older people,' our ongoing encounters with these groups allowed us to know them as individuals living in particular cultures.

Peccioli, near Pisa in Italy, is a small Tuscan hilltop village. Built in medieval times, small winding streets lead through stucco buildings overlooking the surrounding countryside. Local elders are happy there, but younger people are increasingly leaving the village for larger cities. A project was already underway to provide a social centre for the elders, which might also provide medical and other support services. The Majorstua is an affluent district of Oslo, Norway. Our initial impression was of clean streets and comfortable shops; the people are educated and well off. The local elders had formed an Internet club in the local library, where the computers were also available for the general public, and often used by younger people. The local government, we were told, was interested in using the Web to increase local democracy, but their initial attempts had not met with much interest.

The Bijlmer, finally, is a large planned housing community south of Amsterdam near Schipol airport. Built in the 1970s in an attempt to lure inner-city workers to more verdant surroundings, it failed due to poor transport and financial difficulties. It has since become the first home for many immigrants to the country, but is also one of the Netherlands' most notorious areas, with high unemployment, drug abuse, and crime.

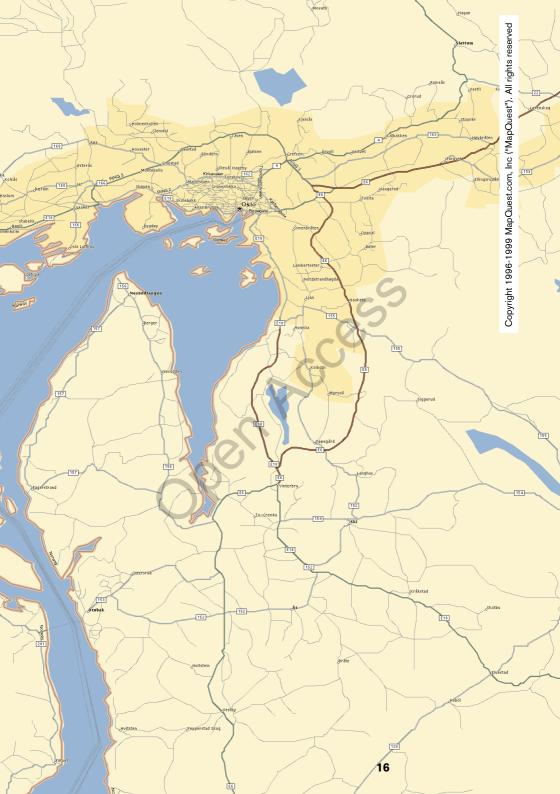
Our initial knowledge of the sites was limited to demographic and anecdotal evidence from the local researchers, and impressions gained from brief visits to the sites. It was clear from the outset that the three sites complemented one another: from south to north, rural to urban, educated to uneducated, affluent to poor, bucolic to stark, they represented a wide range of the situations in which people grow old.

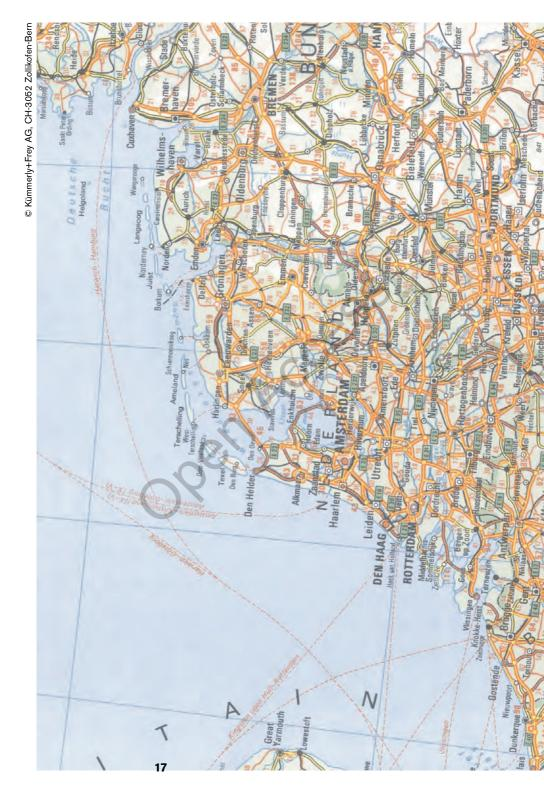
THE STRUCTURE OF THIS BOOK / The structure of this book mirrors the three broad phases – beginning, middle and end – of the project. Key to Presence was its trajectory of opening and focusing a space of designs. The first year was spent envisioning a wide range of design possibilities with the elders that might play meaningful and useful roles in their lives. These possibilities were focused during the second year, until ultimately working prototypes could be built and tested.

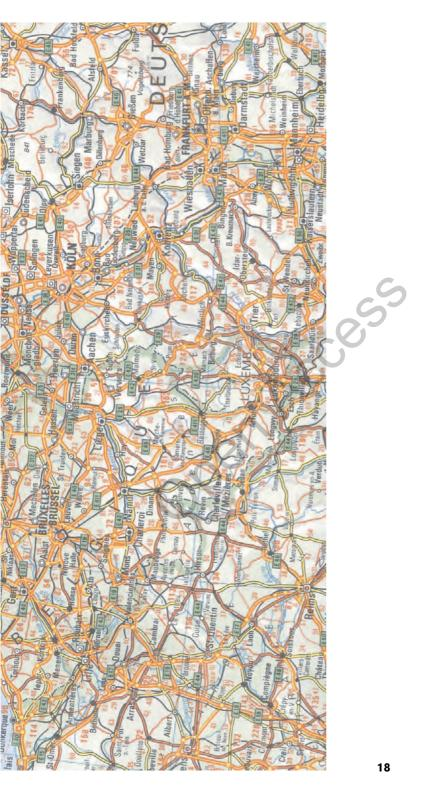
In this book, we start by discussing how we got to know the people for whom we were to design. Then we illustrate the range of design concepts we developed and explored with them. Finally, we show how we focused our ideas into a small set of instantiated prototypes that we could try out.

In accord with our tactics of subjectivity, ambiguity, and provocation, we present this material in an open way for readers to experience and extend as they see fit. Text is included as a framework, but most of the job of describing the project is done through imagery. We include a series of brief notes about topics such as narrative, radio, and neural nets as a way of hinting at the conceptual concerns that informed this project. The links between these topics and the description of the project are left unspecified, however: our discussions of these issues are intended to be resources rather than prescriptions. THE PRESENCE SITES SPANNED URBAN AND RURAL BOURGEOIS AND WORKING CLASS, NORTHERN AND SOUTHERN EUROPEAN EXPERIENCES.









Cultural Probes

The very different characters of the three sites in Peccioli, Oslo, and the Bijlmer struck us immediately during the brief visits we made at the beginning of the project. Their physical settings, cultures, and the personalities of the older people combined to give each place its own identity, impossible to confuse with the others. Given this, pursuing generic designs that would be relevant for all three sites seemed inconceivable to us, as they would inevitably undervalue the particular situation in any one. Instead, it seemed clear that our designs should respond to each community separately.

It was obvious, however, that short visits would not allow us to understand the different communities in depth. We had neither time nor budget to make longer stays, and traditional methods, such as questionnaire studies or focus groups, seemed too impersonal to give us the empathic understanding we required. The Cultural Probes grew out of our feeling that we had to explore new methods in order to approach the sites.

MATERIALS / The Probes were packages of diverse materials distributed to older people in each of the three communities, with invitations to respond over time as they pleased. Our intention was to design the Probes to create interesting situations for the older people, giving them opportunities to tell us about themselves and their communities on the one hand and, on the other, hinting at topics we found interesting.

The core materials used in the Probes included postcards, maps, a camera and a photo album. Postcards combined open-ended questions with evocative images to invite discussion. A mundane medium for the dissemination of artistic imagery, postcards demand only the most casual of writing. They allowed us to ask a wide range of questions in a relaxed way: 'What advice or insight has influenced you?' 'What is your favourite device?' 'What use are politicians?'

Maps printed in the form of envelopes were also included in each Probepackage. Inspired by the Situationists' psychogeographical maps, we used various requests to get the older people to indicate the emotional topography of their communities – local landmarks, where their friends lived, places they found intriguing or dangerous, and so on. These were indicated with stickers, either coloured or printed with images, that we included with the maps to allow easy annotation. Each package also contained a disposable camera, repackaged to remove it from its commercial origins and link it with the other materials. A variety of requests were printed on the back of the camera, asking the older people to take pictures such as the view from their window, the clothes they would wear that day, and things they found beautiful, ugly, desirable, or boring. We asked the groups to use any remaining film to simply take pictures of things they thought would help us know them better, allowing them to choose what we should see.

The final element of each probe was a photo album with the request to 'tell us your story in six to ten pictures'. This encouraged the older people to send us their own photographs or clippings, which we copied and sent back to them. When questioned about what we meant by 'your story', we deliberately left the request vague, interested in seeing how they would judge the relative importance, say, of their personal history, their families, or their current activities.

The Probes evolved through experimentation in the three sites. For instance, in Oslo, the site where we first tried the method, a number of ideas either didn't work or weren't appropriate for the other sites. Drawing and annotating landmarks in the local neighbourhood proved difficult for the group, prompting us to develop methods using stickers to annotate the maps. Newspaper stories sent by the older people were revealing, but translating them required more effort than the results were worth. Finally, asking them to use an included kitchen timer to remind themselves to record the website they were browsing every ten minutes or so produced interesting results, but the idea was difficult to apply to the other sites. These methods could be pursued further in future projects, but in dealing with the three Presence sites the core materials we developed seemed easiest to use and most informative.

INSPIRATION NOT INFORMATION / The Probes were designed as an alternative to more traditional forms of user research. We were sceptical about using the methods we already knew for several reasons. Traditional methods seem to set up a sort of game, with implicit rules limiting the relationship between researcher and researched to one addressing controlled content areas. For instance, enquiries intended to inform technology development tend to get answers based on what people already understand about technology, limiting ideas both about new technological possibilities and the activities they might support.

Traditional methods also foster constrained roles for participants. Theory-based methods, for instance, can encourage researchers to treat users as patients, with symptoms or complaints subject to expert diagnosis and description. More participatory methods, on the other hand, suggest that researchers act as servants, offering technological expertise without questioning the basic assumptions behind users' expressed desires. Either alternative serves to hide both the researcher and the people they research: known genres, they have 'rules' allowing both sides to present themselves as they want to be seen. In trying less controlled and predictable tactics, we hoped to get beyond the public face of the older people and their communities, and to reveal ourselves in the process.

Dissatisfied with the methods we knew, then, we started exploring other ideas for creating a conversation between the local groups and ourselves. Realising we didn't want comprehensive information about the communities so much as inspiration for our designs, we felt free to try experimental methods to intrigue the older people, eliciting responses from them that might reveal aspects of their lives to us. We drew inspiration from the tactics used by Dada and the Surrealists, and, especially, from those of the Situationists, whose goals seemed close to our own.

A loose collection of provocative requests, we thought, might provide multiple ways to tap into the lives of the older people. In addition, the diverse materials could be left behind so the older people could engage with them at their own pace, sending us occasional clues from afar, like the data sent back from an unmanned spacecraft or a surgical instrument. With these ideas in mind, we began to design the Probes.

GIVING AND RECEIVING / Each step of the process, from the materials to our presentation, was designed to disrupt expectations about user research and allow new possibilities to emerge. We gave the Probes personally to about ten older people in each site, who greeted them like gifts as they unwrapped them and examined their contents. We stressed that the Probes were an experiment on our part, one that we knew might not work, and assured them that their participation was voluntary and that they didn't have to complete everything. If some of the materials didn't make sense, we said, then send them back, ideally with a note telling us what didn't work. Throughout, we sought to enlist their help in exploring this novel method, and to stress that the fundamental concern was that it should provide them with opportunities to tell us about themselves.

Giving the Probes in personal meetings wasn't our original plan, but in hindsight appeared a crucial part of the process. It allowed us to explain the materials, indicate what our intentions had been, and stress that they were experimental. Being present also seemed to subvert preconceptions of researchers as detached authority figures, and encouraged the older people to identify with what we were trying to do as designers and researchers.

The Probe items were designed to be sent back to us separately: the cards were addressed and stamped, the maps folded into envelopes, and the camera and album also came with mailing envelopes. The three visits were spaced over several months, and returned items appeared in the post for about six weeks after each visit. This meant that new materials flowed in continuously over an extended period of time.

As we sorted through the masses of returned maps, cards, and photographs, strong and differentiated views of the three sites began to emerge. Some items acted as beacons for us: a photograph of friends at an Italian cafe, a map of the Bijlmer with extensive notes about the 'junkies and thieves' in the area, a joke about death from Oslo. They seemed to capture particular facets of the cultures, symbolising important issues clearly and capturing our imaginations.

The return rates from the groups added to our impressions of their differences. The Oslo group returned almost all the materials, and seemed enthusiastic and diligent. The Bijlmer group returned a bit more than half the materials; they seemed less convinced by the project, but willing to engage in tasks they found meaningful or provoking. Finally, the Peccioli group returned less than half the materials, despite being enthusiastic when they received them. We took this as a sign that they were well meaning but happily distracted by their daily lives – an important factor for our designs.

We did not design the Probe materials to enable comprehensive analysis, but rather to provide us with glimpses into the lives of the older people and their communities. In this they succeeded beyond our expectations. In addition to the hundreds of photographs, maps, and cards we received, providing a myriad of idiosyncratic hints about the lives and concerns of the older people, the Cultural Probes acted as an introduction, forming a relationship of mutual experimentation that lasted throughout the project.

The approach we developed with the Probes could be used in many different situations, but we are sceptical about developing a formal methodology from them. The results might be beautiful, but as heartless and superficial as an advertising brochure. Instead, the Probes should be seen as embodying an attitude towards research. Their experimental, even risky nature contributed as much to their success as the particular materials we used. On the one hand, it ensured that both the groups and ourselves were aware of the potential of failure, and tried hard to make the Probes work. On the other, it made the process enjoyable, both aesthetically and socially, as we joined to explore the older people's lives and communities.






openhores







Lai Geef aan maar in heen gaat om andere mensen to infromten. In Geef een plek aan maar je alteen kan zup Johl en cultur i heef het meest geheine gednijte van de Bijtorer aan et heeft het meest geheine gednijte van de Bijtorer aan et heeft een tekken aan maar u onn het et an beeft ie de het en geken en maar u noen i noet benom. Het en beken aan maar u noen in kern zor wolten ie de het en gene mer dan wear u been zor wolten ie de het en maar wer eer dan wear u teen zor wolten if weet aan maar wer eer dan wear u teen zor wolten if weet aan maar wer aan waar u teen zor wolten (iff seet aan maar i 15 an 21000 dager (k) seet aan waar ii 150001. In seet aan mat iiw Failoriete piet is.

where hav

Amata

" been in the world?

har

S

1010 1011

Bound tion

anon.

Tubbur

20

abdustry () batch

TONE

horig

IT BALLE DID

Sugars.

Net Innibit Song

Permit modul

d'

ME

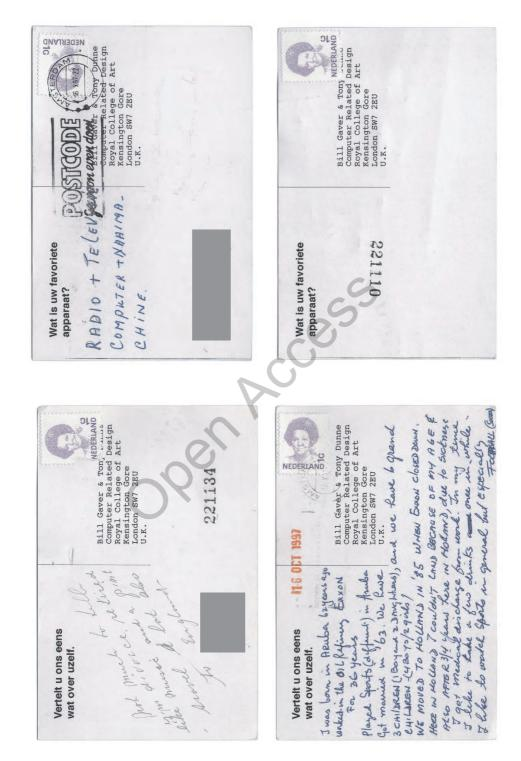




- WHAT IS YOUR FAVOURITE DEVICE? TELL US SOMETHING SPECIAL ABOUT YOURSELF. 33
- YOUR HOME. US ABOUT A PERSON WHO IS IMPORTANT TO YOU. TELL US ABOUT YOUR DAY. PLEASE TELL US ABOUT KIND OF PLACE IS THE INTERNET? WHAT KIND OF PLACE WOULD YOU LIKE IT TO BE? (MAJORSTUA) WOULD YOU LIKE TO HEAR ON THE RADIO FROM PECCIOLI? WHAT OR WHOM DO YOU MISS? (PECCIOLI) WHAT TELL 34
 - US SOMETHING SPECIAL ABOUT YOURSELF. WHAT IS YOUR FAVOURITE DEVICE? (BIJLMER) WHAT TELL 35



Dufine2 Bill Gaver & Tony Dunne Computer Related Design Computer Related Design 14 OCT 1997 Royal College of Art Concerned abord Ressington Gore London SW7 2EU Bill Gaver & Tony Kensington Gore London SW7 2EU I have have homes, one in POSTEN 350 AR 2661 100 15 and too much commercial against isolation PRIORITAIRE .K. U.K. hyperbanget But 9'll never be a' " Surley C mustim 2) & meeting glace monthome "I have , and a very dear Please tell us about your home. also have a piano own. "Attos, and paintue the I have my com sew, and 1 Low w would you like it to be? Pater What kind of place a a tu What kind of place Allert The mail is the internet? helping moute I love buttorio form (0st.) one an 1 In min' and the are differ like to pl mino 9 call Thue marin and' Tony Dunne & Bill Gayer o Computer Related Design Paice Caver & Tony Dunne Computer Related Design Royal College of Art 221122 Royal College of Art Kensington Gore London SW7 2EU U.K. Kensington Gore OSTEN 350 ÅR 16 21 June 19 97 - Ondon SW7 2EU POSTEN 350 AR 1997 1997 -N. J lfice where " 2 tups at hype C " office une TV 2 has Dinver and TV 2 has Dinkant curef I the in 1647 understand each Le 0430-1100 1) Breditart + Derding 2 She is my best havenes at very alike (0100 - 0200) in the the Tell us about a person who is important to you other without Sister, Vigdis ad the ene The many woras My youngest Tell us about your day. friend. We the evening are sucher psysreal News New 4 4 are 10 . lear S 3 6 3



> Created by folding paper onto which ink has been poured, the results are complex symmetrical shapes with no inherent representational meaning. Subjects are presented with these patterns, and asked to describe the The Rorschach inkblot test is probably the best known of the projective tests used by psychoanalysts. images they see within them, like children finding animals or people in clouds.

The content of their interpretations – whether the images they see tend to be threatening or benign, disturbing The strategies they employ reveal still more. Do they employ the whole form, or just one part? Do they tend or beautiful - may reflect their hidden fears or desires, exposing their habitual orientation towards the world to focus on a particular part of the image, such as the centre or periphery? Which sorts of interpretations people reveal their approaches to everyday life, showing their preoccupations, their repressed urges and The ways that people read meaning into these ambiguous shapes reveal clues about their inner lives. seem acceptable to them, and which are taboo? In their responses to this open, even nonsensical task, anxieties, and their orientation to authority.

constraints to be placed on therapists' interpretations, and responses to be compared across different situations. For each, the subject is asked 'what might this be?' and later prompted to clarify responses, so that a potentially open system is channelled and constrained. Interpretation, too, is often guided by codified scoring systems that allow responses to be measured along several dimensions. For instance, the role of more or less complex parts of the patterns might be recorded, or the degree to which colour is taken into account. This allows didactic The Rorschach test has been standardised both in presentation and scoring. The standard set of stimuli includes ten inkblots, of which the first five are monochrome, and the second five increasingly colourful.

in terms of insensitivity to the attitudes of the people administering the test or those interpreting the results. Despite attempts to objectify the Rorschach test, however, it does not appear to live up to scientific ideals successful. Difficulties in this regard are reflected by conflicts between approaches to systematising the test for instance, some take the number of responses to a given stimulus to be relevant, while others limit the Moreover, attempts to verify the interpretations that these rechniques suggest have not been particularly number of responses in the first place.

view, although the Rorschach test is a kind of device for uncovering unconscious contents, it is not mechanical in its use: neither its administration nor its interpretation is automatic. Instead, the Rorschach test is a tool that Many therapists acknowledge the subjectivity of tests like the Rorschach inkblots, and focus on the contents can be employed with more or less sensitivity and skill, and the therapists who use it are themselves implicated of the thoughts they elicit rather than on quantifiable aspects as originally recommended. From this point of in how they make sense of subjects' responses.

for use in China). On the other hand, using the original cards sets up a complicated set of suggestions and counterhas meant that the original stimuli have been deemed inappropriate for certain cultures (e.g. a special set exists overlook the fact that the standard set of ten were presumably selected from a much larger set of possibilities. concerns. This not only allows attention to be focused solely on the subjects' situation, but more importantly, test consists of about twenty images of people in evocative scenes suggesting but not defining key moments style of their time, as well as the implicit hypotheses and concerns of their designers. On the one hand, this stories closer to the realities of subjects' day-to-day struggles, rather than the more abstract themes evoked towards designed stimuli, and relaxing demands for objectivity, standardisation, and replicability, projective their unconscious. In dealing with scenes from everyday life, the Thematic Apperception Test may trigger tests might become springboards for communication rather than diagnosis, leading to a mutual endeavour Thematic Apperception Test were consciously designed or chosen. Thus they reveal both the culture and the original designer and the therapist from inadvertently revealing themselves - although one must not by remaining unknown, the therapist becomes a blank canvas for the 'transference' relationship that has original developer, but shield the therapist, especially when they are standardised. Still other techniques, Designed stimuli, such as the Thematic Apperception Test, may reveal the culture and concerns of the Another widely-used projective test is the Thematic Apperception Test. Developed in the 1940s, the dialogue to emerge between the subject and the therapist. Chance stimuli like the inkblots protect both by the pictures, and as with the Rorschach test, their answers are taken as indicative of the contents of Whereas Rorschach inkblots are selected from patterns created by chance, the pictures used for the Within the psychoanalytic framework, it is considered crucial to hide the therapist's own beliefs and classically been considered a fundamental tool for analysis. Nonetheless, in moving away from chance Projective tests may thus be seen as varying in the degree to which they allow or prevent a personal in unspecified narratives. Subjects are asked to give their first impressions about the stories suggested however, such as sentence-completion tasks or word-association tests, may reveal the therapists' own suggestions involving the original designer, the therapist and the subject. aimed at understanding and reconsidering one's orientation towards life. conflicts or assumptions about the subject. by the Rorschach inkblots.



WHAT'S YOUR FAVOURITE PLACE? WHERE WOULD YOU LIKE TO GO BUT CAN'T?... (PECCIOLI) WHERE HAVE YOU BEEN IN THE WORLD? (ALL SITES) WHERE HAVE YOU VISITED ON THE WEB? (MAJORSTUA) 38-39 W 40-41 W


WHERE DO YOU FEEL AFRAID, CAUTIOUS, OR SAFE? (THE BLJLMER) IF THE BLJLMER WERE A BODY... (THE BLJLMER) 42-43

44-45

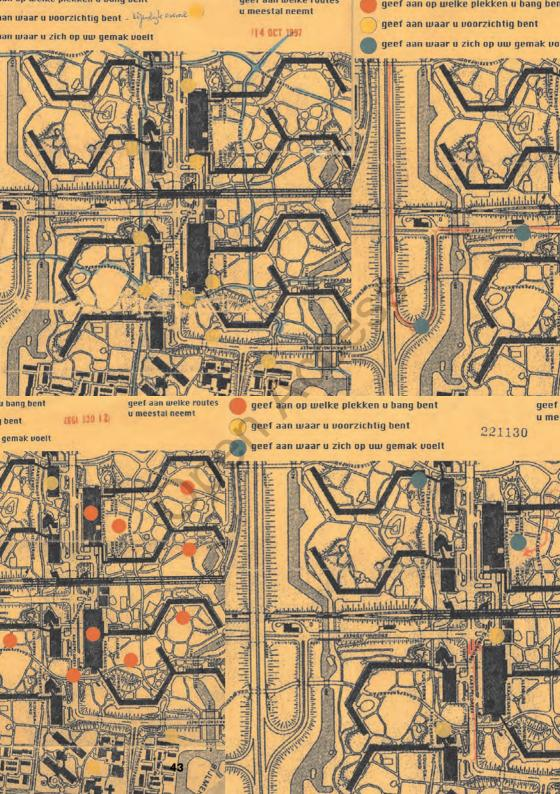
DRAW A MAP FROM YOUR HOME TO THE LIBRARY. (MAJORSTUA) 46-47

2014	Segni II	Segni II
EL .	Segni il suo posto prefei	Segni II suo posto prefer
april .	Segni II posto meno grad	Segni II posto meno grad
	Segni dov'ė la sua vista	Segni dov'ė la sua vista p
	Segni il posto dove può	Segni il posto dove può s
7	Segni la parte più segre	Segni la parte più segret
	Segni i luoghi dove non	
11 B		Segni i luoghi dove non é
	Segni i luoghi dove non	Segni i luoghi dove non a
	Segni i luoghi dove la pi non può	Segni i luoghi dove la pia non può
	Segni dove vorrebbe ar altra gente	Segni dave vorrebbe and altra gente
3	Segni dove può stare d sva)	Segni dove può stare da sua)
	Segni un posto inacces	Segni un posto inaccessi
1		1
	A Segni II	
	B Segni il suo posto preferito	segnt II
	o Segni il posto meno gradito	Segni II suo pos
	C Segni dou'é la sua vista preferif	Segni II posto m
	Segni II posto dove può sognare	Segni douré la s
	E Segni la parte più segreta di Pe	Segni il posto d
	F Segni i luoghi dove non è mai st	Segni la parte p
	Ge Segni i luoghi dove non androbb	Segni i luoghi d
	Segni i lunghi dove la piacerebb non può	Segni i luoghi d
	1 Segui dowe vorrebbe andare pe altra gente	Segni i luoghi d non può
	Le Segni dove può stare da telle a	Segni dove vor altra gente
	Segni un posto inaccessibile	Segni dove può sua)
		Segni un posto
	The second secon	J
		Segni II 6-Jotto il sucolo di Pe
	THE AND A MARKEN	
		Segni il suo posto preferito
sa a		2 Segni il posto meno gradito
to/a mai andare ma ncontrare ssclusa cas:		3 Segni dov'è la sua vista preferita
mai anda ncon scius		4 Segni il posto dove può sognare a
i stat ebbe ebbe per i	EDAPED -	5 Segni la parte più segreta di Peco
è mai andre acere dare solo	The second se	
រាទិភាមិ mai sta ភូមិទឹកាវទេ២៦e ទើកខ្លាំងកាវទេ២៦e la placerebbe be andare per i re da solo/a (e	posto inatcessibile	0
dove dove dove in star	in the second seco	Z Segni i luoghi dove non andrebbe
oghi oghi oghi oghi o	anste la	X Segni i luoghi dove la piacerebbe non può
i i luc uò dou gent dou	un de la constante de la consta	9 Segni dove vorrebbe andare per altra gente
Segni I luoghi ອັດອັດອັກອ້ອ mai stato/a ອັງອັງອີກອີກ ອີກອີກ Segni I luoghi dove ເອົາອີກອີກດາຍbe andare ma non puo Segni dove la piacerebbe andare ma non puo Segni dove vorrebbe andare per incontrare altra gente	Segai an	10 Segni dove può stare da sole/a t
	39	Segni un posto inaccessibile
	1 MARA	

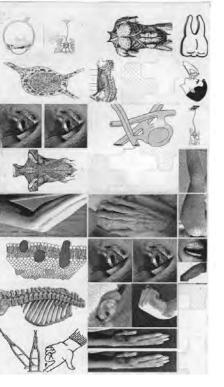







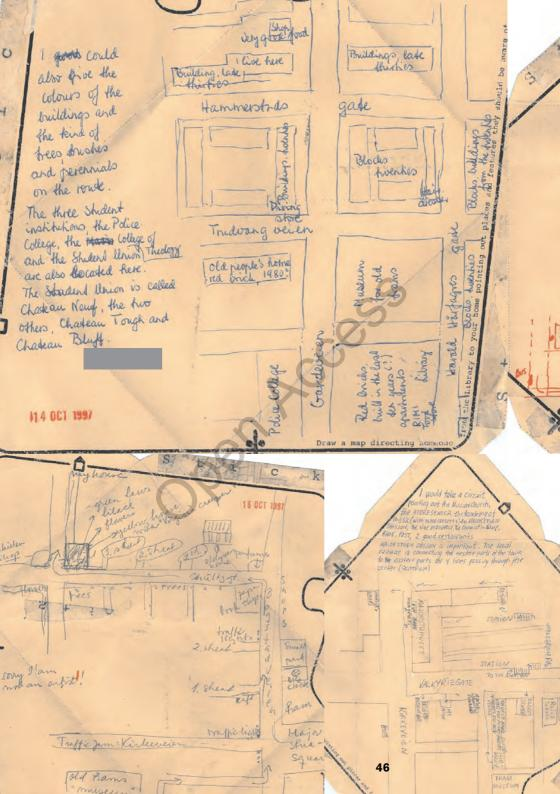


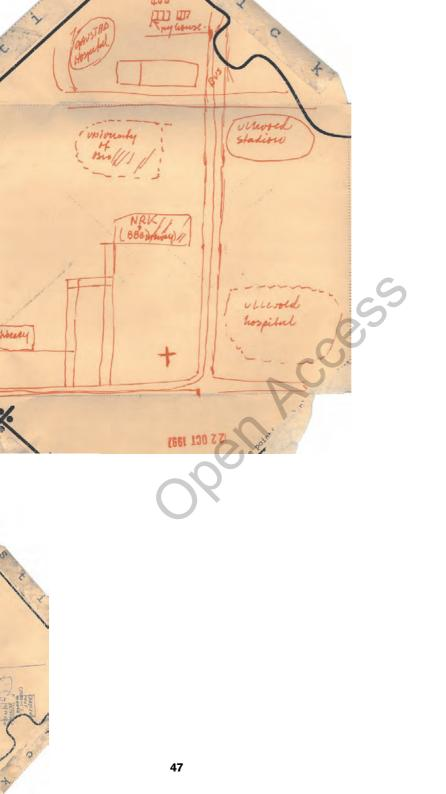












TAKE A PICTURE OF WHAT YOU WILL WEAR TODAY... 51,53,59,62,63,66,71 (PECCIOLI) 49,55,64,67,68,69,70,72 (OSLO) 50,52,54,56,57,58,60,61,65 (THE BIJIMER)

TAKE A PICTURE OF SOMETHING BEAUTIFUL TAKE A PICTURE OF YOUR FAVOURITE DEVICE TAKE A PICTURE OF SOMETHING BORING

PICTURE OUT YOUR WINDOW

TAKE A

PENICE POINTS

openAccess

openAccess

Proposals

The second main phase of the project involved generating a wide range of proposals for each of the three sites. Using the returns from the Cultural Probes, as well as photographs, anecdotes, and souvenirs from our visits, we imagined a wide variety of systems that we might develop and recorded our ideas for discussion with our partners and the groups of older people at each of the sites.

The proposals were developed in three stages lasting about nine months in total. In the first stage, we simply gathered design ideas in the form of rough sketches, collages, and phrases, and collected them into a scrapbook. Little effort was wasted in developing the ideas beyond reminders or suggestions to ourselves, so the scrapbook was difficult for outsiders to understand without our interpretation. Nonetheless, it provided a crucial starting point for discussing our interests and inclinations with our partners.

During the second stage, we began to filter the ideas, developing some and discarding others, until proposals for each of the three sites developed distinct identities. Capturing these in a more structured workbook, we used a variety of imagery to create fragmented narratives for the systems we were proposing, while using descriptive text to provide a framework and organisation for the ideas. These workbooks were presented to the older people in each of the three sites during visits, to encourage them to imagine the ideas and to elicit their feedback and ideas.

Discussing the workbook with the older people and our partners allowed us to crystallise the design proposals for each site in the third and final stage. What had started as loose constellations of ideas six months earlier cohered as integrated systems, the result of having been inhabited by our imaginations for so long. This time we presented them in the form of a multimedia presentation. Separate screens described each community to set the context for our proposals, presented animated diagrams of the systems we suggested, and offered a 'catalogue of parts' indicating the kinds of physical artefacts that might comprise the systems. The presentation was the culmination of this phase: though each of the proposals developed further as we developed them for testing, their essential character was formed at this time.

In presenting this phase of the project, we allow work from the first two stages to flow together, to paint a picture of the ideas we considered and the systems we finally proposed. This section of the book is divided only by the three sites: we are intertwining the sketches, collages, and diagrams to create an impression of how our initial ideas grew into fully formed concept proposals. These are summarised at the end using images taken from the final CD ROM presentation.

PECCIOLI RADIOSCAPE / From the first visit to Peccioli, our thoughts were drawn towards using radio as a way of overlaying and extending the village and its rural surroundings. Perhaps the wiring run casually over the peeling stucco walls, television antennae pointing uniformly towards unseen targets, and panoramic views of the countryside glimpsed through narrow streets and passageways combined to persuade us that an uncomplicated technology would be most appropriate for the site. Certainly the older inhabitants' evident sociability, long chats in local cafes, and their appreciation for the town's pastoral setting convinced us to enhance their existing pleasures, rather than to solve problems we couldn't find.

The returns from the Probes encouraged these notions. Photographs showed the older people gathered in the streets or in their homes. Maps marked many places they enjoyed, and only one – the cemetery – which made them wary. Cards complained of only one problem with Peccioli: the construction of the local cinema was not yet complete.

Some of our proposals explored how radio could be used to amplify the sociability of this close-knit community. We imagined that older people might borrow two-way radios from the local elder centre and use them to communicate with their friends or family members. This developed into a proposal for transmitterreceiver units, each devoted to a single wavelength. Separating the transmitter from the receiver would allow people to exchange them, setting up flexible communication networks. If two people exchanged their transmitters, for instance, they could talk with one another. If other people wanted to join in, they could pass along their transmitter was left somewhere – in a cafe, for instance, or a field – then everybody in the chain could hear the noises it picked up.

Other ideas built on the notion of transmitting sounds from the countryside into the village. Transmitters with built-in microphones might be planted beside streams or in the woods, allowing people to tune into birds or splashing water. Some might have attached wind vanes, so they would pick up sounds from different directions depending on which way the wind was blowing. Still others might be worn by cows or other animals, sending back the ambience of their journeys. We hoped, in this way, to build up a rich pastoral soundscape, allowing the older people to enjoy the surrounding countryside from their homes in the village.

Tourists, too, might engage with Peccioli's radioscape. Roadside lay-bys could be equipped with low-power transmitters, playing sounds picked up from a visible landmark, or stories and songs collected by the older villagers. Perhaps an overall soundscape would be broadcast, with new layers being added as the village grew nearer by low-power transmitters broadcasting on the same frequency. Tourists might even partake in the social radioscape, using devices found in guest houses or hotels in the area to share an auditory visit with older people in the village.

At heart, the ideas envisioned an alternative to commercial radio which, with its generic music, advertising and news, tends to discount rather than appreciate regional differences. The combination of social, pastoral, and touristic radioscapes suggest new possibilities for this traditional medium. By promoting casual conversation, linking strangers with local inhabitants and allowing remote access to the countryside, the system offered a new dimension to Peccioli's existing community (pp. 84-95).

MAJORSTUA DIGITAL BOUDOIR / The Majorstua, in Oslo, is an affluent, even bourgeois community. During our visits, we encountered shops specialising in luxury items and handcrafted gifts, expensive restaurants, and clean streets. A pleasant district, there was no 'edge' to it, apart from a few drunks cadging cigarettes on a street corner near the train station.

The older inhabitants, for the most part, were well educated and comfortable in retirement. The group we worked with met in the local library to learn how to use the Internet, an activity they shared with local school children. They were enthusiastic about accessing information from around the world, but less interested in local issues. The local government was keen to collaborate with the project to expand their website, which was seldom used despite offering updates on policies and the ability for citizens to interact with politicians.

Our ideas centred around ways to encourage the older people to engage more with issues and events within the Majorstua. Unlike the other two sites, there was little feeling of a community identity in the area; instead, the district merged with other areas of Oslo, and people didn't seem to interact as a local community. Our proposals were, to some degree, meant to provoke the older locals to become more present in their community – not only in the sense of being more noticeable, but also in the sense of being more aware of the society immediately surrounding them.

Our first ideas centred around exaggerating the privileged position of the older Internet users in the library. We imagined transforming the functional library room in which they met into a 'Digital Boudoir'. Filled with luxurious furniture-technology hybrids, the boudoir would allow the group to lounge in comfort while exploring the diverse pleasures of the World Wide Web.

The notion of a boudoir expanded to include its function as a place for discussion. We imagined the elders would become the centre of a community-wide conversation about local issues from their comfortable surroundings. Other locals might encounter various manifestations of this debate. Large billboards could display controversial issues, to which passers-by might respond in some way. Viewfinders like those found at tourist viewpoints might be installed, designed to overlay social and political information on the city like an interactive psychogeographical map. Statements about local topics might be printed on tram tickets and shopping receipts to spur new conversations.

Over time, these ideas gelled into an integrated system: special furniture in the library would allow the elders to sort through information on the Web or provided by the local politicians, pulling out topics the group found interesting. Other furniture would mediate their discussions about the issues, allowing them to distil them into relevant questions for public release.

Questions formulated by the group would be relayed to the local tram station, where they would wait to be transmitted to passing trams. Moving from tram to tram, the questions would disperse throughout the local area. They might appear on displays mounted in the trams, at tram stops, or in local cafes, with people able to reply by pressing 'yes' and 'no' buttons on associated devices. Automated Teller Machines (ATMs) in the area might display the questions, or local telephone booths might ring occasionally and pose them to anybody who answered. When a quota of answers had been reached, each question would return to the library so that the elders could report the results to the community and local politicians. Unpopular questions which didn't meet their quota, meanwhile, would be sent to isolated areas to languish.

The Digital Boudoir proposal cast the older people of the Majorstua as curators, or perhaps hosts, of the local political culture. We wanted to encourage them to express their views publicly, and moreover to listen to people's answers. This proposal, more than the others, sought to emphasise the responsibilities as well as privileges of being present in a local community (pp. 98-105).

BIJLMER PROJECTED REALITIES / The Bijlmer was the most complex of the three communities. Warned about the dangers of the area, there were times when we were distinctly uneasy when we visited. But we also found ourselves strolling on sunny paths between meadows and canals as we made our way through the district, or exploring the diverse products and produce

for sale in the local market beneath the roadway.

The probe returns and our conversations with the older people reinforced these impressions of contradiction. We heard many stories of the security problems of the area: the seeming reluctance of police to respond to calls from the Bijlmer, the threats offered by junkies and burglars, continuing racism and neglect. Yet equally many discussions focused on local attractions: the richness of the cultural mix, the opportunities for social gatherings, the custom of bringing caged birds outdoors to sing in the sunshine. Overall, we sensed a kind of defiant pride in the area. While plagued with the typical problems of urban housing projects, people are proud to live in the Bijlmer and there is a strong sense of community about it.

Nonetheless, the widespread perception that fear is the Bijlmer's defining feature overwhelmed our initial design discussions. We found ourselves speculating about laser pointers distributed to the older inhabitants so they could draw attention to threatening characters, or the possibility of projecting comments and warnings on the outside of miscreants' flats. These culminated in proposals – sparked by a chance photograph – for cages to be situated in the area, into which the older inhabitants could lock themselves to enjoy the outdoors without fear. Neither entirely serious nor merely tasteless jokes, such ideas were a way of working through our initial preoccupation with safety, and of dramatising the problems of designing with an obsession for security – highlighting the danger that electronic systems might themselves become cages for older people.

Our ideas turned towards ways to promote communication within and to the outskirts of the Bijlmer. We thought about projecting homemade soap operas onto billboards along the roads surrounding the area, offering a glimpse into the mundane realities of the area, or perhaps satirically exaggerating stereotypes about it. We suggested that security cameras might be linked together to create a network of 'virtual neighbourhoods' promoting new encounters and the possibility of extended neighbourhood watch schemes. We proposed 'vent crawlers', robots that could travel the ventilation ducts, recording and broadcasting fragments of conversations to allow people to share the different cultural lifestyles of their neighbours, or a 'mains radio system' that would broadcast voice and data over the existing power network within the buildings. Finally, we thought of ways to share people's knowledge of the area's emotional topography, perhaps using pagers to indicate where they felt safe or anxious, for publication on electronic or paper maps.

In meeting the group of older residents to discuss our ideas, we found they recognised even the most unusual as reflecting issues in the area. They hesitated over some of the proposals – the vent crawlers, they thought, might help burglars discover when flats were unoccupied, and the psychogeographic maps would only be useful for visitors. But they rejected none of the ideas outright, and saw sense in them all. In particular, they responded enthusiastically to our suggestions that a system could help inhabitants counter the bad reputation of the Bijlmer.

Focusing the concepts, we started to integrate the ideas into a system that would allow people's beliefs and attitudes to project from their individual homes, through local neighbourhoods, to the outskirts of the Bijlmer. Using special 'scanning furniture', the elders would collect images and slogans about their lives in the Bijlmer. These would be accessible via a mains radio system to local residents, who would indicate their attitudes and dispositions by choosing images or slogans to display. Amalgamating choices over sections of the housing blocks would give a local mood that could be reflected by 'slogan furniture' in the neighbourhood. Slogans, finally, would be collected to determine images shown on large 'image boards' near the commuter roads and railways surrounding the Bijlmer.

The Projected Realities proposal, in essence, was to create a distributed analogue network for representing the Bijlmer. Elements of expression would spread from individuals, through neighbourhoods, ultimately to form a kind of public face for the area. The older residents would be most influential in this process, by choosing the images and slogans to be used. But no one person or group would have ultimate control over the end result. Instead, each person's contribution would be distributed over the entire network, with the end result – the images representing the Bijlmer to outsiders – emerging from the layers behind it (pp. 108-117).

openAccess

flow might be established amongst them (first this happened, then that, then this...), but narrative only emerges pointed out, meanings and characters are defined. The bomber might be a psychopath or a demolitions expert; versions of abstract paintings. Others allowed plot and story to become one, questioning causality in mundane Audiences are extremely sophisticated in using cues about genre, character type, and typical event sequences In part an attempt to understand the medium of film in its own right, in part to explore and reflect their ideas instance or because a bomb has been set off. In the absence of a causal chain, there is no story to be told, no narratives. Some, for example, explored sensual mappings between imagery and sound, producing multimedia is crucial to distinguish the plot - events that are actually portrayed - from the story - the entire causal chain, to understand the causal trajectory that forms a story. For this reason, it is difficult to introduce new kinds of notions of causality in mental life. These experiments disrupted people's ability to make sense of events, with stories that contradict familiar genres. Existing types are combined, extended, and confounded in small ways, but they are seldom either abandoned or introduced. Social causality underlies the most compelling narratives, because in people's choices other possibilities are implied. Buildings have no alternative but to collapse if a blast is strong enough. People, in contrast, do have the choice whether or not to set off a bomb. In these momentary crossroads on the causal path, as Aristotle Experimental film, for instance by the Surrealists, did attempt to break with traditional forms of narrative. life. Still others introduced fantastic forms of logic or imagery, based on dreams, in order to subvert rational his or her character is revealed by the choice to bomb or not. But his or her choice may equally be the result events and partially determining future ones. In practice, scenes may be used to establish genre, atmosphere, In recounting a narrative, every scene might in principle take part in a causal chain, impelled by preceding when episodes are connected by necessity – when a building falls because there has been an earthquake, for Without some notion of cause and effect, a story is merely a random set of unconnected events. Temporal about subjective mental life, they deliberately set out to disrupt conventional notions of cause and effect in In addition, links in the causal chain are often omitted and left for the audience to infer. For this reason, it or locale, helping the audience to interpret events without themselves taking a causal role in the sequence. of a causal chain, raising the tension between free will and determinism. when considering how a narrative is portrayed. liberating or disturbing effects narrative trajectory to follow.

I


effect, they may open a space in which the audience can find glimpses of causal possibilities beyond the ordinary. Dream sequences, hallucinatory visions, abstract sequences of images and sound, all are familiar techniques experimental narratives should not be discounted. In serving to momentarily disrupt the flow of cause and Even the most radical of these narrative forms, however, have been appropriated into the mainstream. compartmentalising them, forming new links in an overall causal chain. But the potential power of to audiences of movies, television shows, even advertisements. Such techniques are made safe by

up of several distinct panels, from the photomontage techniques of Dada and the Surrealists to the Futurists' exploit it in their work. From paintings joining multiple scenes on a unified backdrop to comic strips made While some film-makers have sought to escape causal narrative, many 'still-image' artists have sought to attempts to capture motion, a myriad of techniques have been developed for imbuing a still image with a sense of causal flow.

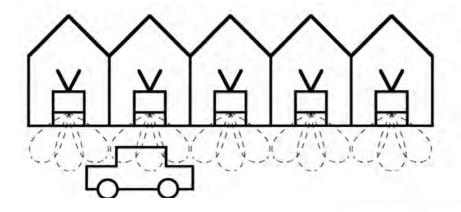
canvases, while below a businessman leans to kiss a woman in bed - all the faces concealed by coloured dots. These of a sunset is placed over a diagram of an earthquake; beneath is a photograph of three billiard balls in a line. create ambiguous narrative possibilities. In some, visual elements serve as stage settings or props: a lurid print Other constructions show populated scenes: three men, one with a gun, crouch behind suitcases and blank John Baldessari's photographic constructions of the 1980s, for instance, juxtapose a variety of images to images resonate with one another to create tantalising stories, with clues for possible genres colliding and tugging against one another.

seem to be selected from moments between key episodes – just before or after a defining event. Cueing involuntary Containing many of the visual indications of genre, such as costume, lighting and set, the scenes themselves Cindy Sherman's Untitled Film Stills series, in contrast, resembles key frames from mainstream movies. expectations and associations based on viewers' familiarity with movies, they evoke fragmentary stories and dramatic situations.

One of the concerns of Sherman's work is to criticise the commodification of women into a finite What Sherman and similar narrative artists show is that plot can be distilled to a single image and the set of narrative genres by exposing the absurdity of recreating a woman's story from a single image. But our impulse to do so, our implicit belief that such is possible and appropriate, drives the work. audience impelled to recreate an entire story.



Maps showing local radioscapes are available in tourist offices in nearby cities and towns ...




bed & breakfast & soundscapes

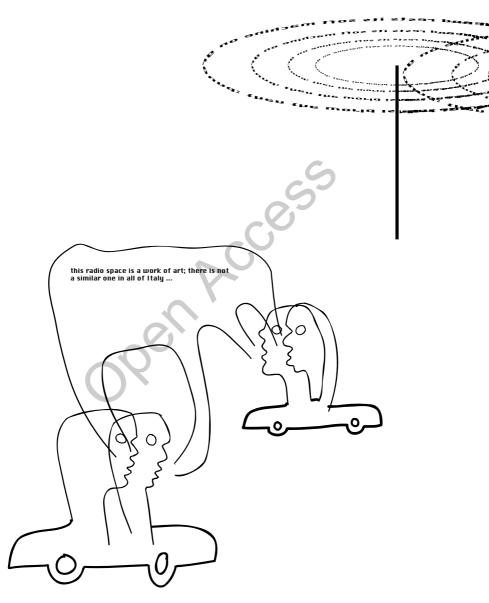
leaky houses and media tourism

strolling through the radioscape you may come across elements of interest

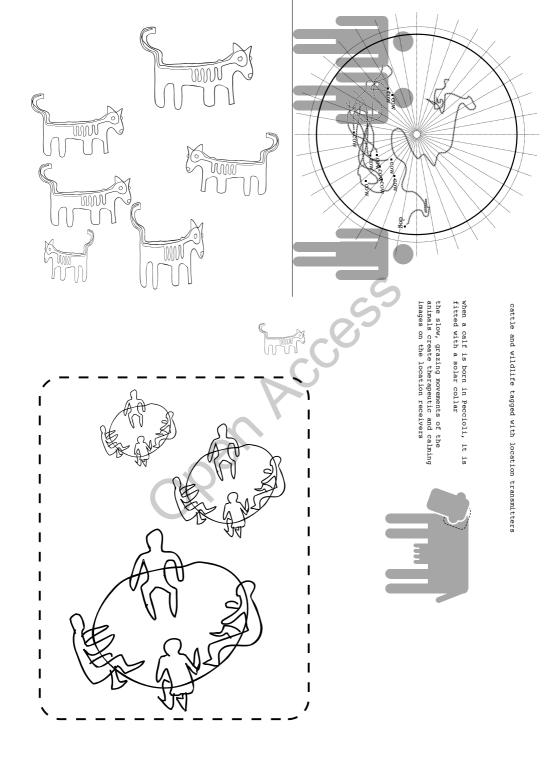


microphones in the landscape can be tuned into using listening posts on the edges of the town...





slowly moving along the motorway near peccioli, fleeting conversations can be overheard ...

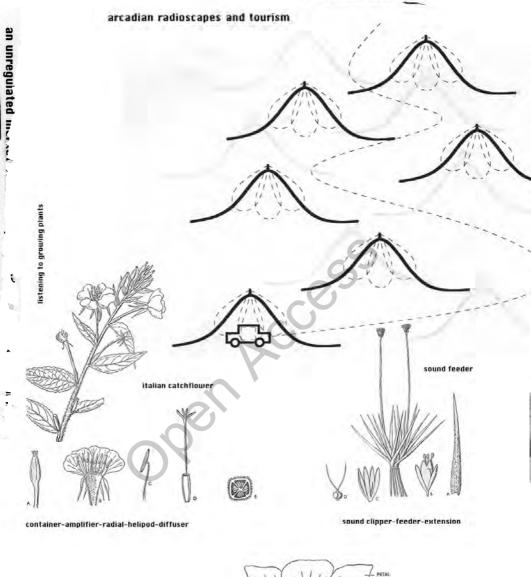


88 having been lost for days, everyone's favourite radio sheep was broadcasting again...

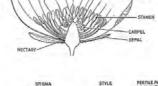


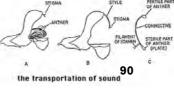
GOSSIP FROM THE NEIGHBOURING UILLAGE IS TRANSMITTED TO PECCIOLI





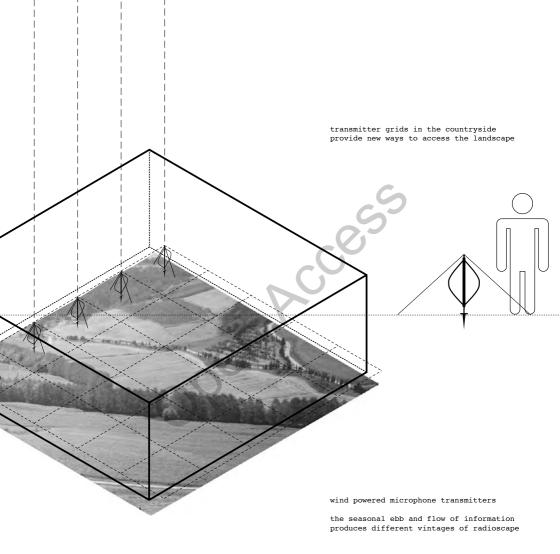


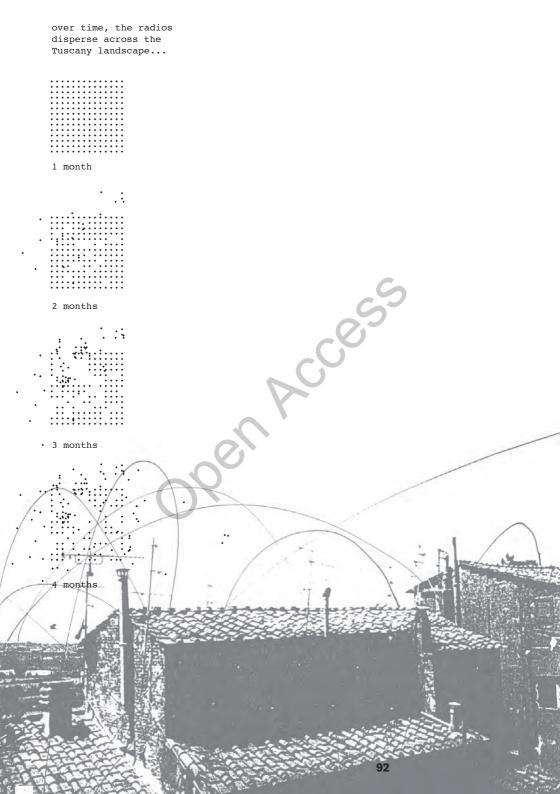


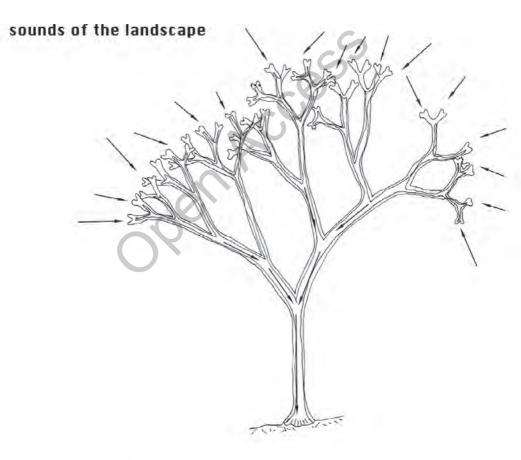




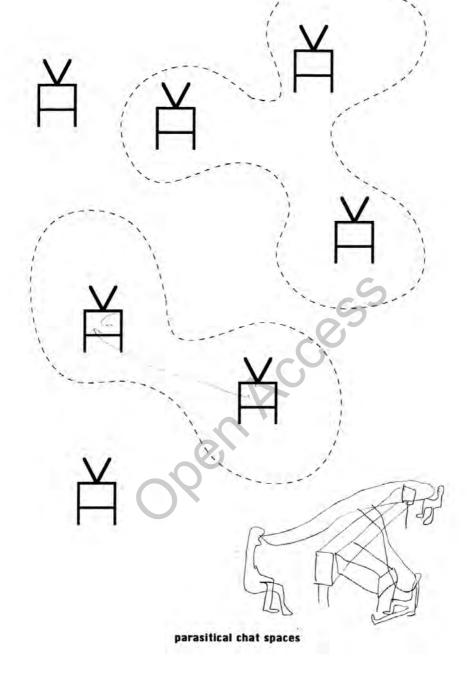
absorber

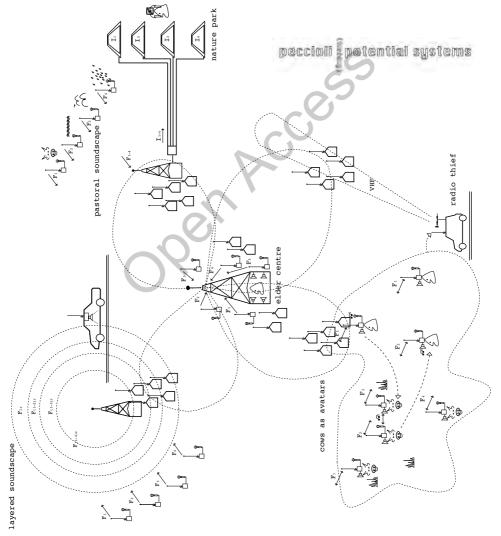






section through 'tree of peccioli' [the antenna]





new form of communication. The development of equipment capable of producing continuous waves modulated conversely, passing current through a wire causes a magnetic field to form. Maxwell's 1864 equations describing by a microphone allowed speech and music to be transmitted, contributing to the increase in radio's popularity. profits, U.S. radio companies sold stock at vastly inflated prices in the 1910s - a boom that ended when several wire, or indeed any medium. The waves produced by running a current through one wire can induce a current the ability to tune radios to particular frequencies had been developing since the mid-1890s, tests and informal the government; the latter the public. Then, in 1912, came the Titanic disaster. Not only did nearby ships have communications often interfered with naval communications and musical transmissions. The former incensed and to develop their business potential. But wireless communication dates back at least to Faraday's discovery electromagnetic waves predicted that this interdependence of electric and magnetic forces does not require a A growing number of enthusiasts bought or built receivers known as 'cats whiskers', named for the fine wire prevailing uses of radio as a means of one-to-one communication came under increasing pressure. Although pulses of energy and was thus suited only for wireless telegraphy. Finding practical application in connecting Guglielmo Marconi is often credited as the inventor of radio, largely because he was first to patent key ideas ships to shore, it quickly developed an avid following among amateurs interested in experimenting with this their receivers turned off, missing the Titanic's distress signals, but amateur broadcasts confused and misled range. World War I saw even greater restrictions, with receivers as well as transmitters being forbidden both Wireless boomed in the early 1900s, despite the fact that it depended on spark transmitters to send short including Mahlon Loomis in 1865 and Alexander Graham Bell in 1882, but it was Heinrich Hertz, in 1887, that had to be manoeuvred against a crystal to tune the set. The excitement was such that despite a lack of in the U.K. and the U.S. out of fear that information might be passed to the enemy inadvertently or due to A number of engineers, inventors, and scientists experimented with wireless transmission of electricity, By the end of 1912, legislation was passed in the U.S. restricting amateur stations to a limited frequency who first recognised this phenomenon as a manifestation of Maxwell's electromagnetic radiation. Hertz's in another, completely separate wire - the basis for radio, TV, and indeed most wireless communications. research, and that of others, provided the foundation for Marconi's business developing, promoting, and of electromagnetic induction in 1831: passing a wire through a magnetic field causes an electric current; As amateurs' experiments in transmitting speech, and particularly music, became more popular, the deliberate spying. By the end of the war, the regulation of radio seemed inevitable. companies were prosecuted for fraudulent practices and patent infringements. efforts on the mainland to monitor the situation. manufacturing wireless equipment.

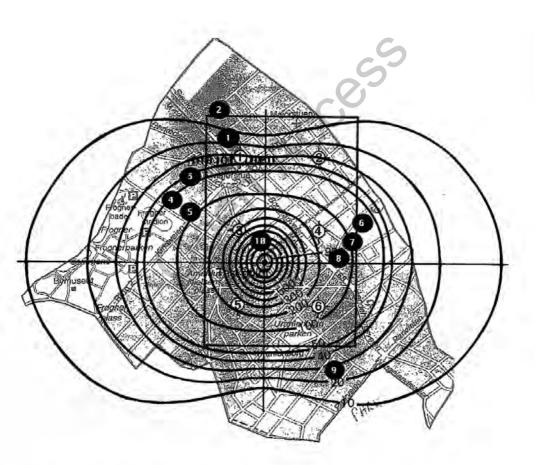
wartime restrictions, the use of radio to entertain troops, and the growth of wireless companies. Although as the BBC, formed out of military radio services to broadcast news, entertainment, and advertisements to considered useless. The remaining spectrum was quickly purchased by a number of large companies, such amateur transmitters still operated, they came under escalating regulations confining them to frequencies The transition of wireless from a communications to a broadcast medium was similarly the result of home audiences.

Only in the 1930s did radios emerge from their camouflage, when the development of Bakelite allowed new wooden and fabric surrounds to resemble furniture, and even incorporated into lamps, chairs, and cabinets. Receivers were domesticated to become commodities for the home. The raw technology was hidden by forms to be developed, giving rise to the genre of high-technology appliances – a return to the era of unabashed technology, but neutered to witness rather than participate in the newly civilised medium.

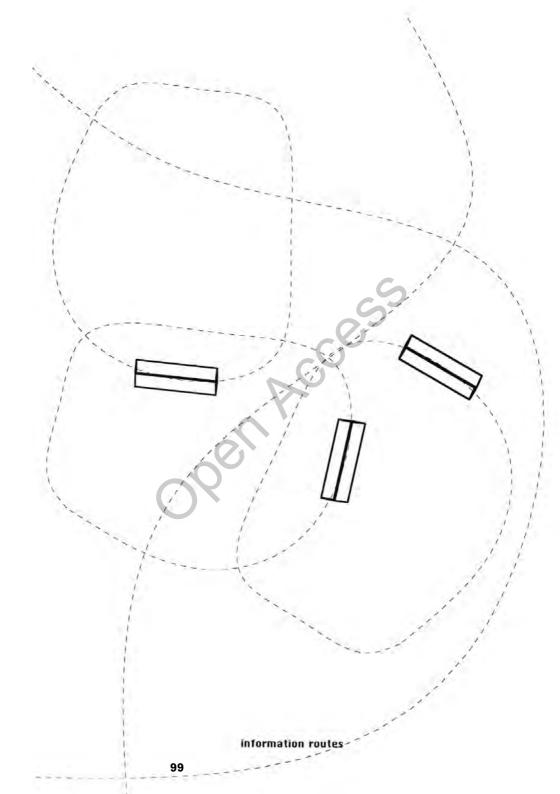
Though clearly disassociated with any radical political movement, CB was nonetheless often used for subversive Thousands of amateurs transmitted and received messages free from commercial or governmental mediation. operators out of the spectrum, pockets of autonomous use remain. The popularity of Citizens' Band (CB) Although broadcasting corporations and fears of electromagnetic anarchy largely pushed amateur radio phenomenon reflected a kind of grass-roots liberation movement mediated by, and perhaps existing only radio soared in the U.S. during the 1970s, reinvigorating wireless as a two-way communications medium. ends, from circumventing authority to virtual sex-play. Romanticised in popular music and movies, the in, the space of the radio spectrum.

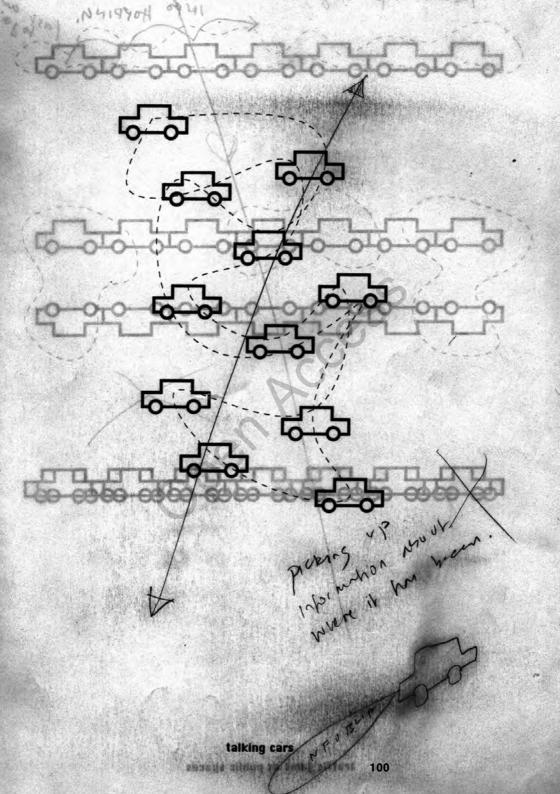
and anarchist sound experiments, and anti-establishment music as an alternative to tightly controlled commercial agenda. Stations in Italy, Japan, the U.S., and the Netherlands broadcast a variety of political views, surrealist Meanwhile, underground broadcasts from the 1960s to the present often pursue a more explicitly political and state media. Sometimes exploiting regulations allowing low-power transmissions, sometimes blatantly defying the law, such stations spread a variety of counter-cultural views to a wide audience. Most stations abandoned any overt political agenda in the 1970s and 1980s, but waves of new underground broadcasts continue to emerge and vanish as authorities relax and tighten control.

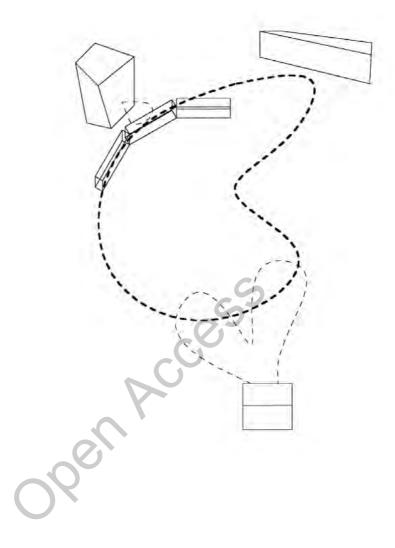
to these sounds is to experience radio as a wilderness. In their delicate and elusive beauty, they remind us how care using specialised equipment, to be sold and bartered by hobbyists and specialist distributors. To listen spectrum. Travelling to remote deserts and mountains, they monitor and record clicks, tones, and textures recently, and how thoroughly, the electromagnetic spectrum has been settled, zoned, and commercialised communications, even the hum of distant high-voltage lines, recordings are captured with painstaking Rather than contest radio's cultural uses, some people choose to forgo all human civilisation in the caused by high-level atmospheric phenomena. Easily disrupted by commercial broadcasts, aircraft



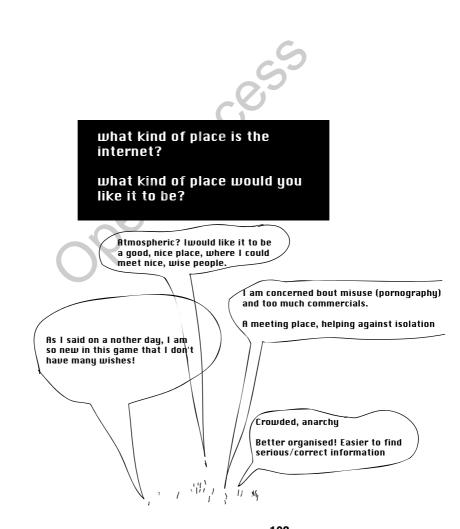
the library is the centre of a field of interaction that spreads throughout the Majorstua






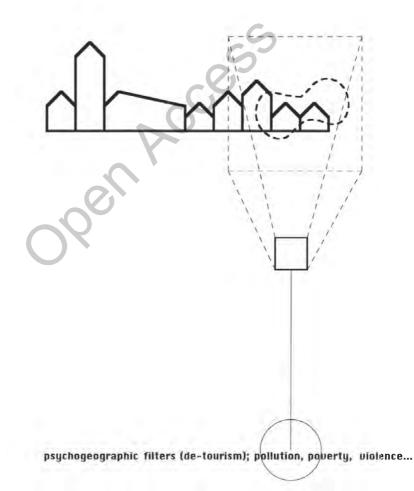


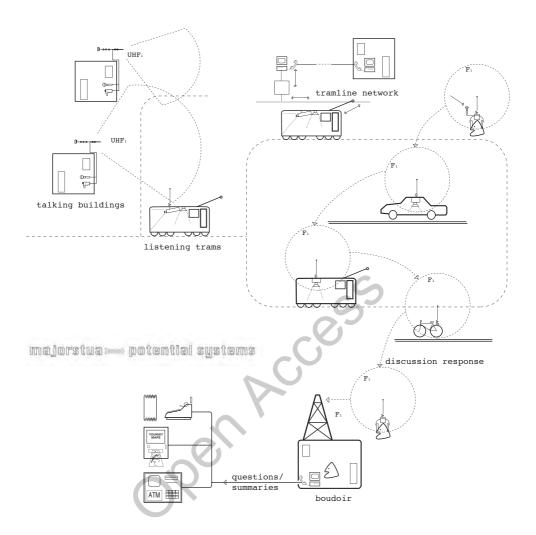
talking buildings and listening tram



102 Billboards provoke discussions in public spaces...





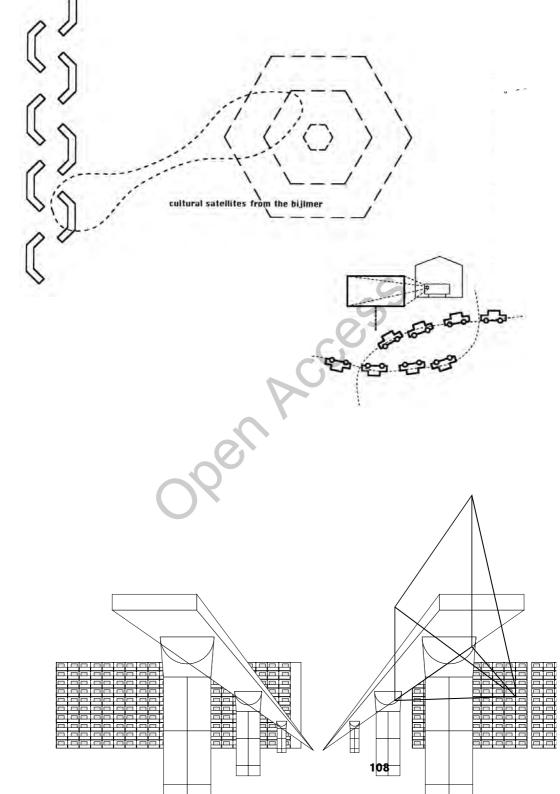


NEURAL-NETS
In the 1960s and 1970s, the predominant focus of experimental psychology in the United States turned from behaviourist stimulus-response paradigms to questions of how information is stored and processed in the mind. This was motivated, in part, by the belief that behavioural conditioning was inadequate to explain many human capabilities – a line of criticism sparked by Noam Chomsky's analysis of language learning – and thus that explanations must incorporate the 'invisible' mental processes the behaviourists had rejected.
The shift from behaviourist to cognitive psychology, as the new approach came to be known, was also driven by the advent of digital computing, which soon dominated as a paradigmatic model of the mind. Accounts of memory, for instance, relied heavily on this metaphor. Incoming information was said to be held in a sensory store, like an IO buffer, before being transferred to short-term memory, analogous to a computer's RAM, and
From this perspective, a fundamental issue is how knowledge is represented and processed in the mind- From this perspective, a fundamental issue is how knowledge is represented and processed in the mind- computer. If knowledge is stored in our memory, then there must be some sort of record of the vast range of concepts – dogs, Idaho, love, green – we might have. What are the properties of these records? What happens when they are activated via input from the physical world (e.g. perception) or internally through reminding?
How are they processed to achieve problem-solving? One influential class of models was based on the idea of semantic networks, in which concepts are seen as nodes in a structure that links them to other concepts. For instance, the concept 'dog' might be linked to the concepts 'bark', 'tail', and 'fleas', so that each is defined in terms of the others. If the networks are hierarchical,
so that 'dog' belongs to the class of 'animals, which belongs to the class of 'living things, etc., then attributes might be inherited from superordinate to subordinate categories. When a concept is activated, those to which it is linked also receive some activation. Thus if one hears a bark and sees a tail and four legs, the concepts 'tail', 'bark', and 'legs' will pass activation to the concept 'dog', facilitating its recognition. Activation can also spread from the top down, so that if the concept 'animal' is primed, concepts such as 'dog', 'tail', and 'barks' will be
Accounts based on spreading activation through semantic networks agree with a good deal of behavioural data about how people recognise and recall concepts, but they have several limitations. First, semantic net models do not include learning mechanisms to explain how concepts are acquired and how new links emerge and change. Second, because there is a one-to-one mapping of concepts to nodes, any damage to the network will result in complete loss of functionality related to specific concepts. This is neither desirable in its own right, nor representative of behavioural data which shows a more graceful degradation with brain damage. Third, while semantic nets can represent propositional knowledge such as 'shoes are worn on feet,' they cannot handle procedural knowledge such as how to tie one's shoes, nor perceptual pattern-matching allowing shoes to be

concepts - the input concepts to the degree that it is activated by them, and the output concepts to the degree that it passes activation to them. In this sense, the representation of a given concept is distributed over the hidden units. closely related concepts are, but they may be positive or negative to reflect whether the concepts are in agreement activated, it passes varying amounts of activation to each of the hidden units, which in turn pass varying amounts A powerful feature of neural nets is their ability to learn. In an early class of learning algorithms, for instance, an intermediate layer of nodes, called 'hidden units', is introduced between the input and output layers. Weights recognised from other visual stimulus in the first place. These tasks require specialised forms of representation of nodes which spread activation to each other along links. Each link has an associated weight representing the abstract the basic features of neural processing. Like semantic networks, neural net systems (also called parallel would pass activation to all three higher-level nodes. Activating 'bark', on the other hand, would activate 'dog', precise influence one node will have on another. Not only are these weights graded in intensity to reflect how distributed processing or connectionist models to emphasise various of their features) are based on the idea are initially set randomly, and input patterns corresponding to desired outputs are activated. The discrepancy between the resulting pattern of output activation and the desired pattern is used to automatically adjust the 'legs', might be connected to a top layer representing animals such as 'dog', 'cat', and 'snake'. Activating 'tail' Hidden units may not map in obvious ways to input and output nodes. Instead, when a given input unit is or opposed. For instance, a two-layer net in which the bottom layer represents features such as 'tail', 'barks', and processing, and the resulting proliferation of models seems neither parsimonious nor plausible. Neural net models developed from a consideration of the flaws of semantic networks, coupled with an attempt to of activation to the outputs. Each hidden unit becomes partially responsible for representing a number of weights between the input, hidden, and output layers. Over time, the network not only learns to respond correctly to inputs on which it has been trained, but also to generalise this learning for new inputs. but reduce the activation of 'cat' and 'snake'.

see by imagining that the input units corresponding to 'tail', 'bark', etc., are themselves hidden units linked to Representations can not only be distributed over hidden units, but over any layer of nodes. This is easy to still more basic levels of representation. In principle, concepts may be distributed over all units at any given level of a network.

for instance, it is possible to train networks to perform handwriting or face recognition. Finally, because concepts are particularly effective at performing perceptual pattern matching: using raw data such as pixel values as input, output units directly to motor activities (e.g. muscles in humans, engines in robots). Distributed representations processing like semantic networks. Procedural as well as propositional representation can be handled by linking are distributed over a network, no unit depends entirely on another. Instead, structure at each level depends on Distributed representations have significant advantages over the more traditional forms of information patterns over the entire preceding one.



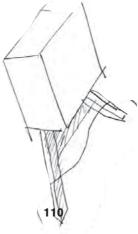




cages to which only elderly people are given keys allow them to enjoy public spaces without anxiety.

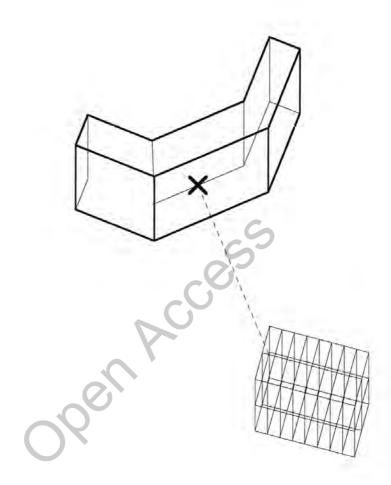
mobile cages give security to elderly pedestrians.

a variety of different styles could be offered, from ornate victorian castings to streamlined modern shapes

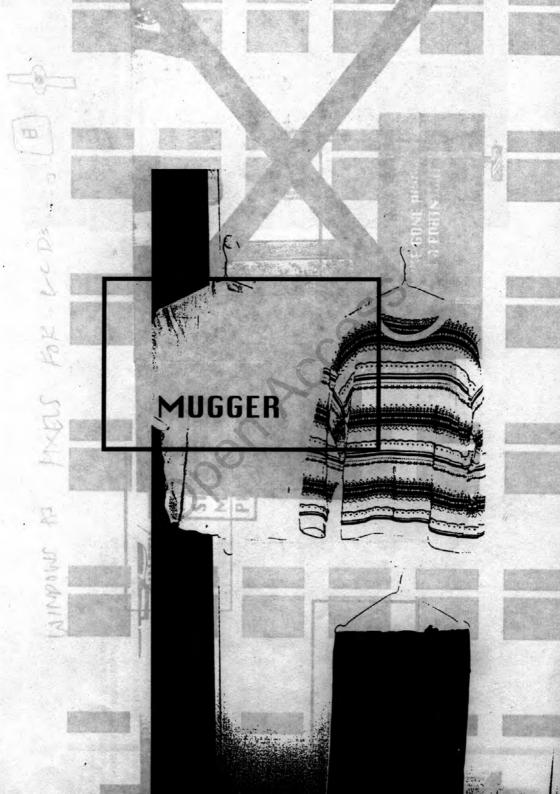


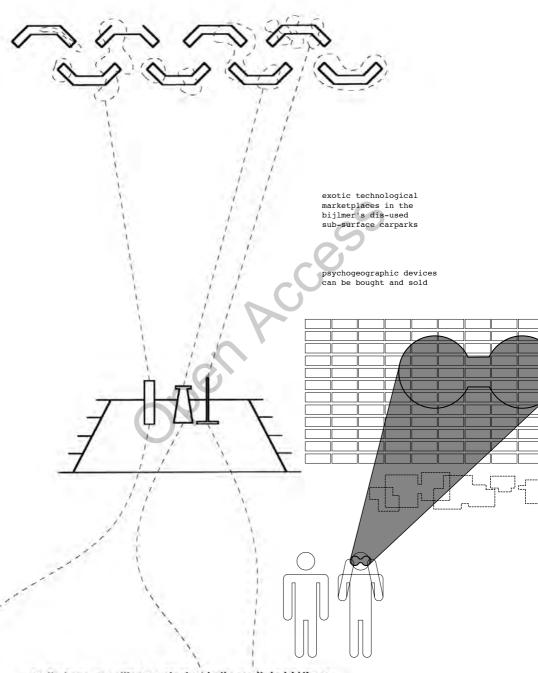
ELDERLY GRAFITI Joog apric mays osycho lands 1ed ٥. 0 2

The psychogeographic radio overlay was being abused by muggers who managed to steal a couple of anxiety pagers and were creating zones of fear everywhere...



cage and pointer: protection, stigmata amd urban warfare



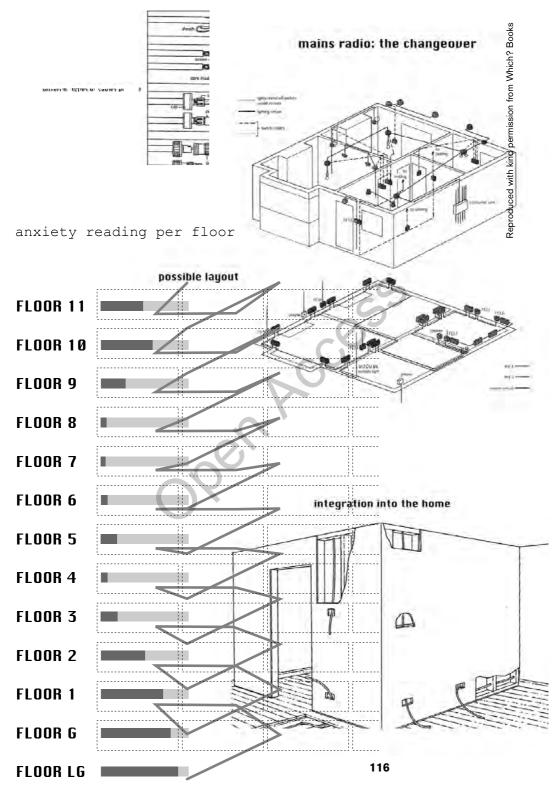


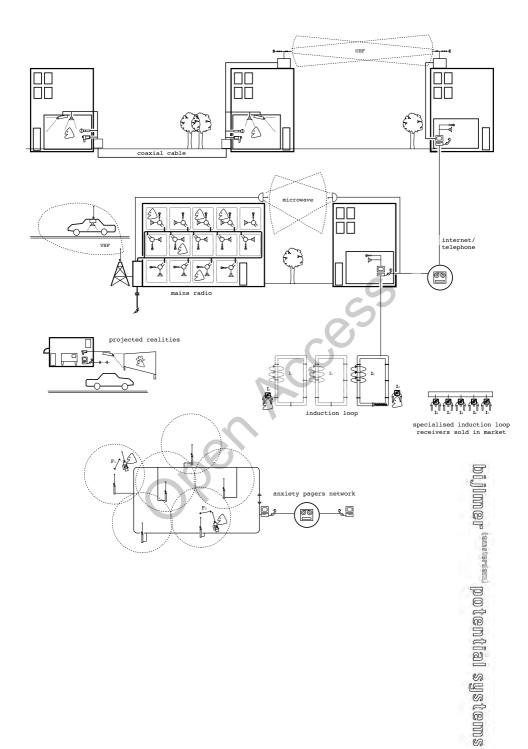
media bazaar: selling an electronically mediated bijlmer



the market becomes a centre for interbijimer gadgetry such as lamp post switches, scanning lightbulbs.......







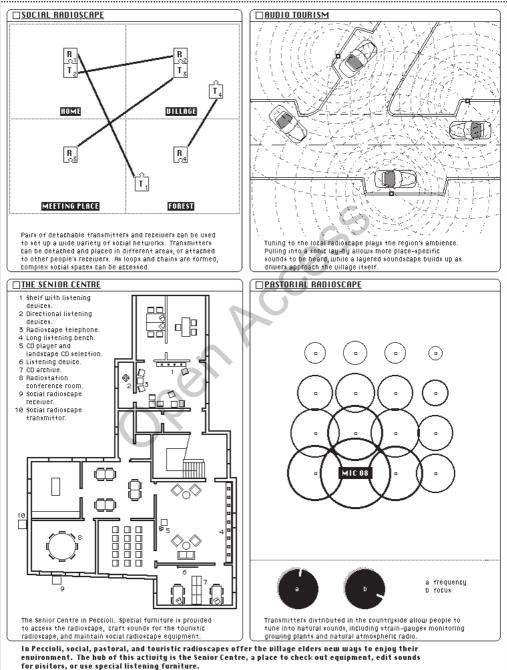
FINAL PROPOSALS FOR THE THREE SITES WERE SUMMARISED USING INTERACTIVE DIAGRAMS, AREA OVERVIEWS, AND CATALOGUES OF POSSIBLE ARTEFACTS.



I (TUSCANY, ITALY) PROPOSED SY

SENIOR CENTRE AUDIO TOURISM

SOCIAL RADIO PASTORAL RADIO



ΠA INSL **n**) PROPOSED

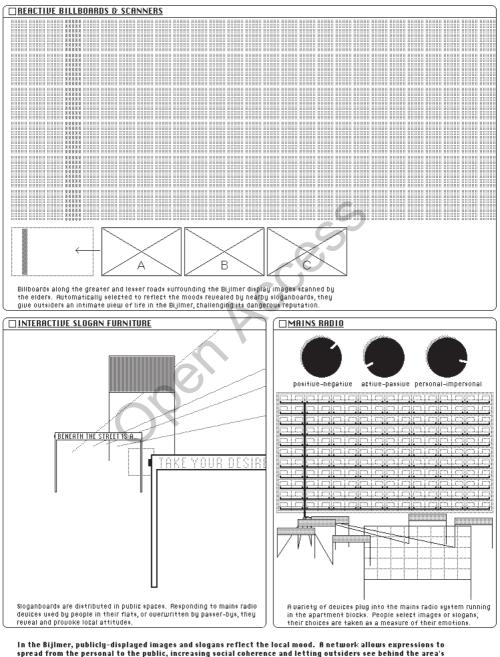
THE TRAM NETWORK INFO-BOUDOIR INFORMATION OUTLETS

INFO BOUDOIR Input Selector Information Buffet Sorting Table Departures Board WWW INFORMATION 5 TRAM NETWORI Builders Are Getting Money Meant For The Aged Pressure in the construction sector will take a large bite out of the package of NOK 30 billion meant for the aged. Prices in the building industry will probably increase by 12 per cent by the turn of the century, which means that NOK 2 billion more than planned will be needed for building nursing and old-age homes. Minister of Social Affairs Magnhild Meltueid Kleppa has advised the municipalities to postpone construction if they feel as though they are not getting value for their money. The information boudoir contains furniture allowing the elderly group to collect and organise information to formulate into questions. Once questions are done, they wait at the departures board before joining the tram network. **INFORMATION OUTLETS** TRAMS CARRY INFORMATION INFO BOUDOIR OUESTIONS line one line two line three line four line five Questions from the elderly line six centre appear on text displays in trams, Public telephones near tram stops ring randomly, with line seven text-to-speech used to ask questions and key-presses used to answer. More elaborate Trams carry questions to stops, where they are transmitted to devices at the responses may be composed in stops. They may be sent to nearby cafés or telephone boxes, before the next cafés, using shared devices tram comes and picks them up. incorporating keyboards. In Oslo, the elders mediate a district-wide political discussion. Using special information furniture in the library, they formulate questions which circulate through the locality via the tram system. Answered

questions return to be reported or rephrased into new queries.

<u>]BIJLMER (AMSTERDAM SOUTH-EAST) PROPOSED SYSTEMS</u>

SLOGAN FURNITURE REACTIVE BILLBOARDS & SCANNERS MAINS RADIO



exaggerated notoriety.





















02. \$INGLE CHANNEL BENCH RECEIVER Directional antenna feeds earphone jacks, allowing quiet communal listening.

03. TUNEABLE TABLE

Central control tunes directional aerial. Particularly effective when used with regional map.

04. 4-CHANNEL RECEIVER WITH COMPASS Each opening plays sounds from corresponding directions. Good for exploring with friends.

05. SOUNDSCAPE UNITS Single frequency receivers with distinctive shapes. For casual use in cafés or the social centre.

O6. DIRECTIONAL ANTENNA WALKING STAFF Useful tool for radioscape orienteering.

07. SOCIAL RADIO PAIR Interlocking transmitter/receiver unit with unique frequency. Transmitters can be left in remote places, or linked to friends' receivers.

08. RADIO FOR LEAUING BEHIND Transmitter with specially shaped antenna can hang on railings, branches, collars, etc.

09. SFERICS RECEIVER ULF antenna picks up atmospheric events for retransmission at radioscape frequencies.

10. SWIVEL DIRECTIONAL ANTENNA Round directional antenna in vane scans for radioscape signals as the wind changes.

11. STRAIN GAUGE AND TRANSMITTER Wrap around trees or plants to hear growth and bending. Modulates a variety of preset drones.

12. WIND POWERED SFERICS RECEIVER ULF receiver for atmospheric events. Exploits wind power with no risk of sound leakage.

13. SOLAR POWERED MIC / TRANSMITTER Signals rise and fall with the ambient light. Tricklecharge battery option also available.

14. MICROPHONE AND TRANSMITTER Affordable foundation for any pastoral radioscape. (Adjustable broadcast power)

15. ROTATING DIRECTIONAL MICROPHONE Parabolic directional microphone suivels in the wind. (Sealed bearings reduce noise leakage)

16. RADIO FOR THROWING AWAY Flexible aerial, grappling hook, and long-life battery make this unit ideal for inaccessable locations.

17. INDUCTION LOOP REPEATER Retransmits radiospace signals in a limited area. A useful technology for radio parks.

18. RADIO TAG Miniaturised microphone and transmitter for tagging domestic animals.

19. COMMUNICATION POST For installation at sonic lay-bys, allows tourists to communicate with the elderly centre.

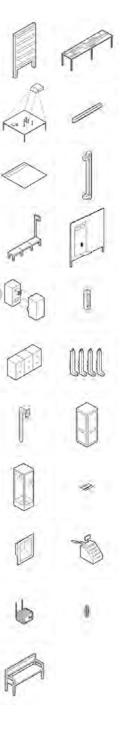
20. RADIO BEACON UIEWER Telescope, directional aerial, and earpiece. Allows listeners to spot the origin of unusual sounds.

21. SOUNDSCAPE MAP Map of pastoral transmitters and sonic lay-bys for distribution to tourists.

22. RADIOSCAPE SIGN UNIT For notifying tourists of local radioscape frequencies.

23. CAR TUNER For access to Peccioli's pastoral*radioscape.

24. SOUNDSCAPE CD Locally produced CD for sale to tourists and use in sonic lay-bys.



01. QUESTION ARRIVAL/DEPARTURE UNIT

As departure board, allows last-minute cancellations or delays. As arrivals board, incoming question/answers are signalled by a quiet bell.

02. INFORMATION BUFFET UNIT Multiple text screens allow groups to browse and select incoming information.

03. INFORMATION SORTING TABLE Allows text and graphics to be input, moved, or edited. Ideal for group use.

04. STANDARD TEXT UNIT Standard horizontal format, with 52 character display.

05. PAUING STONE TEXT UNIT Incorporates high-impact display. Pressure

sensitive response paving also available. 06. VERTICAL TEXT UNIT

Flexible 40-character unit suitable for low spaces.

07. MODULAR QUESTION BENCH Basic unit integrating screen, electronics, and seating reduces clutter in busy street areas.

08. POLITICAL TRAM STOP Standard query-response unit with trams

communications and windscreen. Large area permits displays of maps or advertising.

09. INFRA-RED DATA TRANSFER POINTS

Recipricol units for installation on trams and stops. Permits rapid transfer of questions and answers. (Supplied singly)

10. CLIP-ON RESPONSE UNIT

Applies easily to standard tram railings; wireless communications to tram-mounted question boards.

11. POLITICAL TICKET UNITStamping tickets automatically registers responses. (For use near

question boards)

12. WHISPERING HAND STRAPS

Low volume text-to-speech with manual response buttons.

13. DOICE INPUT UNIT

Speech-to-text allows detailed responses to be made easily. Indoor/outdoor use.

14. POLITICAL PHONE BOX

Tram stop units randomly dial public phones, collecting key-press responses from passer-bys.

15. TALK ING PHONE BOX Attachments allow questions to be asked and answered without entering boxes.

16. POLITICAL PHONE CARD Automatically dials boudoir speech-to-text response line. Well-suited for promotional uses.

17. POLITICAL ATM

Questions are displayed while transactions are processed, with responses collected using standard (accept/correct/cancel) keys.

18. POLITICAL CASH MACHINE

Questions and response summaries are printed on the back of receipts.

19. POST CARD RACK

Holds approx. 300 freepost response cards, for installation near question boards.

20. SMS PHONE

Allows detailed responses to questions. May be limited to communication with tram stop units.

21. BENCH FOR FAILED QUESTIONS

Text screen shows questions transferred to wait for attention. Ideal for sites overlooking the sea.



01. 96 SHEET BILLBOARD WITH PLATFORM

Built-in platform affords gardening, social gatherings, games. Useful for reinforcing imagery about life in the Bijlmer.

02. 270 NETWORK \$TANDARD BILLBOARD Large image board for use by major roads. LED, uideo, or mechanical flap options available.

03. IMAGE BOARD WITH VIEWING WINDOW Allows images to be visually linked with relevant views (e.g., housing blocks, lakes).

04. 270 NETWORK BILLBOARD WITH CABIN Useful meeting space for gauging reactions or planning new campaigns. (With viewing port)

05. BILLBOARD W/ TEXT AND DIEWING UNITS Integrated text board for displaying associated slogans. Useful for commuter routes.

06. 6 SHEET DISPLAY UNIT

Pedestrian image board for use on small roadways. Intimate size also viewable from slow-moving cars.

07. STANDARD TEXT UNIT

Basic slogan display for installation on walls, existing poles, etc.

08. SLOGAN BENCH

Sloganboard with integrated bench. Sensible configuration for parks and walkways.

09. SCANNING BENCH

For use in the senior centre. (Outdoor use not recommended)

10. BUILT-IN SCANNER

Space-saving configuration scans documents, images, faces pressed to surface.

11. PIN-HOLE SCANNER UNIT

For portrature, social events, landscapes, etc.

12. PORTABLE SCANNER UNIT

The elder facilitators may use these for scanning in private flats, etc. (Mains-radio aware)

13. SCANNER TABLE UNIT

Rolling table scanners, easy to transport through the long paths and hallways of the Bijlmermeer housing blocks.

14. SCANNER TROLLEY UNIT

Upper unit contains scanner, oriented to capture images or objects placed on the lower shelf.

15. MAINS RADIO INPUT DEDICE (TYPE A)

Plugs directly into the mains radio data system. Allows selection of images and slogans from the central database.

16. MAINS RADIO INPUT DEDICE (TYPE B)

Image viewer slides horizontally, "scanning" images and slogans.

17. PSYCHOGEOGRAPHIC MAP

Plots emotional topography compiled from mains radio and sloganboard activity.

Experiments

After the first year of the project, we had focused and elaborated proposals for each of the three communities. The Pastoral Radioscape would allow people in Peccioli to listen to the surrounding countryside, to communicate using a social radio web, and to transmit sounds, music and stories to roadside lay-bys for tourists to hear. The Digital Boudoir would allow older people in Oslo to publish questions to appear in public spaces and collect the results. And in the Bijlmer, the Projected Realities network would create an electronic facade for the area, with devices linking from people's homes, through local neighbourhoods, to roadways ringing the area.

Having developed the proposals with inspiration from the Probe returns and comments from local older people, we believed our ideas reflected the three communities in sensitive but unexpected ways. Moreover, the proposals excited us because they opened new ground for design. They challenged assumptions about communications technologies, about technologies used in public spaces, and about older people. Although they were developed with close attention to the specifics of the three sites, we felt the ideas behind them could be relevant for many other situations.

At this stage we tested approximate versions of the systems in the three sites. Despite our enthusiasm, it was clear that the proposals would have to be further developed to tune them practically and aesthetically to the three sites. We had also begun to realise that it would be impossible to implement working prototypes for each of the three sites. Time and money required that we focus our efforts on one, and we needed some way to decide among them.

We were not primarily concerned with technical practicalities at this stage, as we were satisfied that a number of possible routes existed to realise each of the proposals. Instead, we focused on using appropriate, often low-tech, means to simulate and test the experiences the proposals would engender – their aesthetics, their social effects, and their cultural implications – with the older people in the three communities. Nonetheless, in the course of the experiments it became clear that both technical concerns and the intellectual challenge offered by the systems would play a large role in deciding which to take forward.

RECONNOITRING THE PECCIOLI RADIOSCAPE / We flew to Italy with a good deal of equipment, prepared to test our ideas about using radio to enhance the enjoyment Peccioli's older people found in their surroundings. Large-scale topographic maps were

prepared to help us ask the older citizens where we might locate interesting soundscapes. A parabolic microphone and high-quality cassette recorder would allow us to capture the sounds. Most potent of all, we brought a twenty watt FM transmitter and associated equipment, prepared to broadcast the results of our experiment to the older people in the village or while they drove with us around the countryside.

Our research into the legality of broadcasting sounds of the countryside over FM frequencies in Italy had been frustrating and inconclusive. Attempts to locate the relevant authorities over the month before we travelled had been unsuccessful, despite the help of a native Italian to guide and translate for us. We knew that in many countries low-powered broadcasts are legal (though a twenty watt transmitter, capable of being received for at least ten miles, was pushing the limits). But the situation in Italy was unclear. It seemed that either anything was legal, or nothing was. Given that our tests would take place only over a day or two, in a fairly remote village, we decided to risk detection and proceed with the trials.

Meeting with the local group of older people, we spent an afternoon poring over the topological maps, marking them with farms, streams, and other sites where we might discover interesting sites to harvest sounds. As we looked over the maps, the local group regaled us with stories of wartime hardships, local feuds, and changing boundaries caused by economic swings. As they pointed out the relevant areas from a rooftop terrace, it became increasingly evident that there was a social and political element to choosing sites for the Pastoral Landscape, one that could enrich the experience of hearing sounds from locations within sight of the village.

The next day, we returned to the village to start recording the rural soundscape. Accompanied by our local partners and several of the older inhabitants, we traversed the countryside near Peccioli, stopping at spots identified by the local group to sample the ambient sounds. A local villa yielded bird songs from a nearby wood. A stream near the community dump – source of much of the village's income – provided water sounds. Sheep at a local farm bleated, and chickens clucked. We learned quickly that exposed viewpoints are not good listening points, as they are contaminated by air and road traffic. But over the day we gathered a good collection of sounds for transmission.

Unfortunately, the issue of illegal broadcasting had been simmering in the background during the visit. Our local partners, alarmed by our plans to set up the transmitter with its two metre aerial, had objected to its use from our arrival. As our preliminary meeting progressed, they built their argument. Many major radio stations had signal repeaters on a hillside only tens of kilometres away, they pointed out, allowing broadcasts to reach from Florence to Pisa. The airwaves were saturated, and a careful check confirmed that there were virtually no gaps in the spectrum. The radio landscape was in corporate hands: trespassing on it was bound to interfere with commercial broadcasts, and would likely bring complaints and even legal action. Although it was tempting to proceed regardless, our local partners, who would not be leaving the country the next day, grew increasingly desperate to stop us. In the end we relented. The Radioscape would not be tested during the trip.

The political impracticality of transmitting over commercial frequencies was disappointing. Solutions exist, but none are entirely satisfactory. Local radio stations might be willing to broadcast the soundscape periodically during the day, but this would interfere with the continuous availability that makes the Radioscape an extension of the landscape rather than a special event. More promising, the Radioscape could be transmitted over frequencies set aside for amateur use, and the older people provided with specialised receivers for listening, foreshadowing possibilities opened by digital radio. Although this has the advantage of creating a dedicated Radioscape, the sound quality would be reduced. Commercial interests only relinquish second-rate electromagnetic real-estate to the public, devitalising autonomous uses of the airwaves.

If the Radioscape was unfeasible for practical reasons, however, its desirability was underscored by our tests. In wandering the countryside's ambient soundscape, we gave flesh to the sketches, diagrams, and particularly the interactive simulation with which we had explored the initial proposal for a Pastoral Radioscape. Focusing on recording heightened our awareness of the landscape as an auditory experience, and we began to appreciate the diversity of sounds we could find there. Most importantly, the group of older people joined us in our exploration. Not only did they use the maps to point out locations we might search for sounds, but they joined us on our expedition into the countryside, helping us locate suitable sites for recording, negotiating with local farmers to give us access to the animals, and listening to the results with enjoyment. This success actually helped dissuade us from pursuing the system further: convinced that it would work, we saw little intellectual challenge in attacking purely political obstacles to its development.

PROVOKING THE MAJORSTUA / Our proposal for Oslo called for equipment to be developed for the local library's Internet club, where the local group of older people met, and for trams and public spots in the area. The library would be equipped with

special furniture allowing the older people to receive messages from local politicians and to scan the Internet in search of relevant issues. Other furniture would support them in working together to formulate questions from the information they had found. Special equipment would relay these questions to local trams, where they would ride through the district before disembarking to be sent to devices in tram stops and local restaurants and shops.

Despite the variety of technological paraphernalia proposed to realise the proposal, at heart the Digital Boudoir was a scheme to provoke communication between the older citizens and other inhabitants in the area. In testing the ideas, then, we concentrated on finding a way to simulate the sociopolitical effects of the system, rather than its technical underpinnings.

Meeting with the older people in the library, we distributed a series of cards that we had prepared, each with a paragraph or captioned image addressing an issue gleaned from the Internet. The issues were relevant to the Majorstua when possible, Oslo, or Norway at the most general, in order to emphasise the situated nature of the system we envisioned. Using the cards as inspiration, the group was asked to think of questions they might want to ask their fellow citizens.

As with Peccioli, we had prepared apparatus for the experiment. In this case, the most significant piece of equipment was a PC-based telemarketing system, allowing phones to be dialled and a limited, pre-scripted interaction to be pursued automatically. We recorded the older people asking their questions, and added a brief introduction ("Don't hang up! Please answer the following question"), and instructions for answering using the phone's keypad. Having collected the phone numbers of all the public telephone booths in the district, our experimental set up was complete.

The following day, we ran the experiment itself. Setting the software to systematically dial each of the telephone booths in turn, and to poll anybody answering with one of the older people's questions, we waited to see what would happen.

The results were disappointing. We soon found, for instance, that the dialling keys on Norwegian pay-phones are disconnected when a call is received. Presumably useful in preventing conversations from being interrupted, it meant that we could not ask respondents to key in the answers to the older people's questions. Instead, we had to record new instructions asking people to speak their answers, and set the system to automatically record when a reply was heard.

Still we received no answers to our queries. A quick reconnaissance of local pay phones revealed that they rang very quietly when a call was received. Local passers-by would be unlikely to hear them, especially in the well-frequented areas near the train station and along the busy roads that we had targeted particularly. We switched our attention to phones in less populated areas, reasoning that even if there were fewer people around, they would be more likely to notice the calls.

Our calls remained unanswered. People ignored the ringing phones, and if they did answer soon hung up. With several of our team observing the phone booths we were by now targeting directly, we realised that the phones were only answered when somebody was in the booth about to make a call anyway.

Finally it dawned on us that when a public phone rings, the one thing certain is that it's not for you. The volume of the ring or location of the booth is irrelevant unless the possibility of an incoming call being meaningful is conveyed clearly. Although we had attached cards announcing the experiment ('if the phone rings, please pick it up ...') in each of the local telephone booths, they were apparently not sufficiently noticeable. People didn't participate in the experiment simply because they were unaware that the experiment was going on.

Despite the almost complete failure of the test – we received only two meaningful answers from the hundreds of calls we placed – we were paradoxically enthused by the experience. There seemed several avenues towards making the system work. As one of our partners was from the local telecom company, it seemed possible to arrange for the ringing tones on public phones to be raised slightly. Notices could be placed in the booths explaining the system, and the local print and broadcast media might be enlisted to help announce it. Special booths might even be identified, painted and labelled to mark them out as the centre of the polling. As an occasion for evaluation, the Digital Boudoir experiment was clearly a failure. But as an opportunity to advance our thinking, it was useful and even inspiring.

INTERVENING IN THE BIJLMER / For our final experiment in the Netherlands, we travelled with 100 sheets of card stock, each cut to about a half by two metres and bound into blocks of twenty, as well as other more manageable materials.

Our meeting with the older inhabitants had been prepared by the local partners. Each of the older people had been given a disposable camera with which to take pictures from around the Bijlmer, and had been encouraged to bring their own snapshots and artefacts to our gathering. Using a digital scanner, we captured more than a hundred images over the course of the visit and during the meeting itself. Taking advantage of the unique properties of scanners as a kind of horizontal camera, we also captured images of the older participants' hands, and some of the things they were carrying with them, such as spectacles, jewellery, and papers, as a way of giving a more intimate glimpse into their lives.

We had also brought small booklets printed with slogans which we distributed to the group at the beginning of the meeting. Made up of fragments of local replies to the Cultural Probes ('I miss being able to go to the sea'), as well as phrases from a variety of other sources, the booklets were designed to prompt discussion of the kinds of statements the group might want to make about their lives in the Bijlmer.

Discussing appropriate statements and images led to a wideranging (and heated) discussion about conditions in the area: the persistence of racism, the difficulty of getting help from police, and the misunderstandings of outsiders. Already the Projected Realities concept had sparked reflective discussions about the Bijlmer, at least among the group of older inhabitants itself.

After the meeting, we retired to our local partners' offices to prepare for the next day's test. We sorted and scanned dozens of images, and selected and edited slogans from the many suggestions produced by the group. Once we had our final selection of slogans, we spent the rest of the evening printing them out and mounting them onto the boards we had brought. By the end of the night, we had a collection of ten sets of nine slogans ready to be tested in the Bijlmer.

On the way to the area the following morning, we picked up the remaining elements of our experimental apparatus: ten clothes stands rented from a local firm. At the Bijlmer, we constructed our test rig, hanging the sets of cards from the stands to make our simple slogan boards. We wheeled them into the space outside the local social centre, a paved area covered by an overhead roadway, that connected a local car park and tram station with a shopping centre. There we waited to gauge the reaction of local passers-by.

Standing near large coat racks hung with cards making various statements soon made us feel uncomfortably exposed. We found ourselves embarrassed by some of the slogans. They seemed the product of religious fanaticism ('treat others as you would like to be treated'), crude political protest ('people ignore us in the Bijlmer'), or of a naive vulnerability ('I am afraid'). We began to realise that the best slogans were slightly ambiguous or detached in tone ('I am from another country'), or were particular and personal statements ('I like a few drinks once in a while'). These seemed to escape classification into known forms of public display, invoking curiosity and imagination rather than immediate dismissal.

Despite our initial trepidation, people in the area responded extremely well to the test. Smiling and curious as they walked past, many stopped to flip through the slogans and discuss their intention with us. They told us of their lives in the Bijlmer, its history, and its prospects, and filled out cards we had brought along asking for reactions to the test, suggesting new slogans ('if you don't like it here, it is your own fault') and urging us to install similar displays along the outskirts of the area—independently validating our original proposal.

As evening came, we prepared to test the second part of the system. We moved to a small booth on the platform of the local tram station, kindly provided to us by the local authorities after negotiations with our local partners. Using a high-powered data projector, we back-projected the images we had collected onto a window of the booth so that they could be seen by people as they disembarked and waited for trains.

As with the slogans, the experience of displaying images publicly revealed aspects of the experience that we hadn't anticipated. Most important was that, when displayed in a normal format, many of the snapshots provided by the older inhabitants were difficult to interpret. Rather than providing intriguing glimpses into the lives of the Bijlmer's diverse citizens, they appeared as a domestic slide show shown in an incongruous and unmotivated setting. Other images, notably scans of hands and personal artefacts, were more effective. Appearing as if someone were pressing against the display from another space, they provided a more peculiar and disquieting stimulus for speculation and discussion. We learned that in order to be effective, we would have to arrange for a future image display either to involve unusual images or display formats.

In contrast with the other two sites, the tests in the Bijlmer appeared to be unqualified successes. The older group participated with enthusiasm and became involved not only in discussions about the system, but the underlying issues it raised. Local inhabitants also engaged with the tests, welcoming their experimental nature and becoming involved in their aims and ideals. In part, the success of the Bijlmer test was due to the lack of any technical failures. Beyond this, however, the situation in the Bijlmer presented us with more complex and richer issues than the other sites, and it was the success of the ideas to raise these social and cultural issues that convinced us to pursue the system further.





SEVERAL DAYS WERE SPENT EXPLORING SOUNDSCAPES NEAR PECCIOLI WITH LOCAL OLDER PEOPLE.





AUDIO CASSETTE RECORDER; 2. BLANK AUDIO CASSETTE; 3. DRY-WIPE MARKERS;
BINOCULARS; 5. LAMINATED MAP; 6. TRIPOD; 7. PARABOLIC MICROPHONE AND HEADPHONES;
FM RECEIVER; 9. GROUND PLANE TRANSMITTER AND TRIPOD-MOUNTED AERIAL;
STRONG ADHESIVE TAPE; 11. AERIAL CLIPS; 12. SHIELDED CABLING













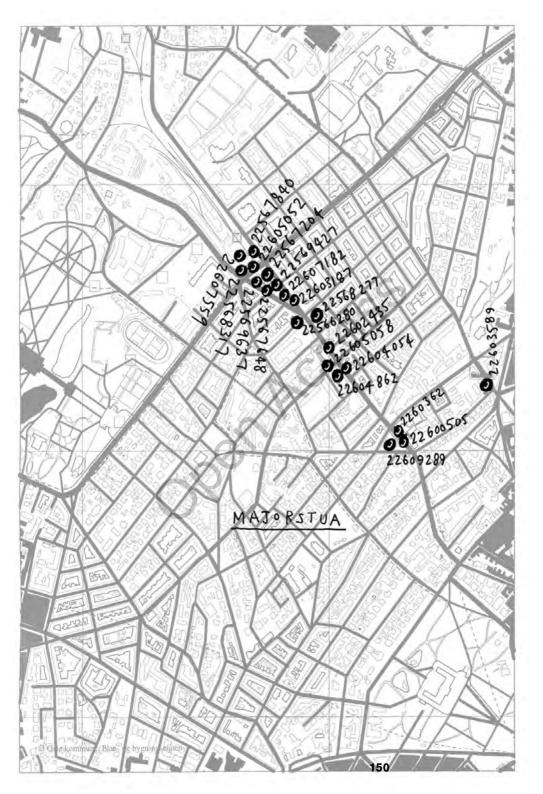
IN OSLO WE USED A TELEMARKETING SYSTEM AND PUBLIC PHONE BOXES TO TEST PROSPECTS FOR A COMMUNITY CONVERSATION LED BY OLDER PEOPLE.





- 'BIGMOUTH' TELE-MARKETING COMPUTER EXPANSION CARD; 2. 'BIGMOUTH' INSTRUCTION BOOK; PC-COMPATIBLE COMPUTER; 4. DICTAPHONE AND TAPE; 5. DOMESTIC TELEPHONE; SPEAKER MONITOR; 7. SCANDINAVIAN PHONE ADAPTOR; 8. PHONE BOX ADVERTISEMENT CARDS; MAP OF OSLO; 10. MAP OF MAJORSTUA DISTRICT SHOWING PHONE BOX LOCATIONS 1. 9....









9:45:41AM10-20	4	TELEMARKETING BOX#100 ENTERED (HELLO)	12:44:
9:45:47AM10-20	5	TELEMARKETING BOX#110 ENTERED (QUESTION)	12:45:3
9:45:55AM10-20	6	TELEMARKETING BOX#120 ENTERED (RECORD)	12:45:
9:46:03AM10-20 9:46:03AM10-20	7	*MESSAGE A011 LEFT B0X#120 T= 00:04 TELEMARKETING B0X#130 ENTERED (GOODBYE)	12:45: 12:55:
9:46:05AM10-20	9	MESSAGE DISTRIBUTED TO 22363333	12:55:
9:46:08AM10-20	10	DISTRIBUTION COMPLETED	12:56:
9:49:44AM10-20	4	DISTRIBUTION COMPLETED	1:00:
9:52:16AM10-20	4	TELEMARKETING BOX#100 ENTERED (HELLO)	1:00:
9:52:22AM10-20	5	TELEMARKETING BOX#110 ENTERED (QUESTION) TELEMARKETING BOX#120 ENTERED (RECORD)	1:01:
9:52:30AM10-20 9:52:36AM10-20	6 7	TELEMARKETING BOX#120 ENTERED (RECORD) MESSAGE DISTRIBUTED TO 22567840	1:01:
10:10:47AM10-20	8	TELEMARKETING BOX#100 ENTERED (HELLO)	1:01:
10:10:54AM10-20	9	TELEMARKETING BOX#110 ENTERED (QUESTION)	1:05:
10:11:01AM10-20	10	TELEMARKETING BOX#120 ENTERED (RECORD)	1:05:
10:11:07AM10-20 10:14:23AM10-20	11	MESSAGE DISTRIBUTED TO 22607559 TELEMARKETING BOX#100 ENTERED (HELLO)	1:06:
10:14:23AM10-20	12 13	TELEMARKETING BOX#100 ENTERED (HELLO) TELEMARKETING BOX#110 ENTERED (QUESTION)	1:11:
10:14:37AM10-20	14	TELEMARKETING BOX#120 ENTERED (RECORD)	1:12:0
10:14:47AM10-20	15	*MESSAGE A012 LEFT BOX#120 T= 00:05	1:12:
10:14:47AM10-20	16	TELEMARKETING BOX#130 ENTERED (GOODBYE)	1:12:
10:14:49AM10-20	17 18	MESSAGE DISTRIBUTED TO 22568277 TELEMARKETING BOX#100 ENTERED (HELLO)	1:13:
10:16:00AM10-20 10:16:07AM10-20	19	TELEMARKETING BOX#100 ENTERED (QUESTION)	1:13:
10:16:14AM10-20	20	TELEMARKETING BOX#120 ENTERED (RECORD)	1:41:
10:16:20AM10-20	21	MESSAGE DISTRIBUTED TO 22604054	1:41:
10:22:54AM10-20	22	TELEMARKETING BOX#100 ENTERED (HELLO)	1:41:
10:23:01AM10-20 10:23:08AM10-20	23 24	TELEMARKETING BOX#110 ENTERED (QUESTION) TELEMARKETING BOX#120 ENTERED (RECORD)	1:41:
10:23:14AM10-20	25	MESSAGE DISTRIBUTED TO 22602435	2:01:4
11:00:34AM10-20	4	TELEMARKETING BOX#110 ENTERED (QUESTION)	2:01:
11:00:46AM10-20	5	MESSAGE DISTRIBUTED TO 22363333	2:02:
11:02:27AM10-20	4	TELEMARKETING BOX#110 ENTERED (QUESTION)	2:02:
11:02:44AM10-20 11:02:44AM10-20	5 6	*MESSAGE A013 LEFT B0X#110 T= 00:07 TELEMARKETING B0X#130 ENTERED (GOODBYE)	2:02: 2:07:
11:02:46AM10-20	7	MESSAGE DISTRIBUTED TO 22363333	2:08:
11:09:23AM10-20	8	TELEMARKETING BOX#110 ENTERED (QUESTION)	2:08:
11:09:36AM10-20	9	*MESSAGE A014 LEFT BOX#110 T= 00:04	2:14:
11:09:36AM10-20	10	TELEMARKETING BOX#130 ENTERED (GOODBYE)	2:14:
11:09:38AM10-20 11:24:27AM10-20	11 12	MESSAGE DISTRIBUTED TO 22604054 TELEMARKETING BOX#110 ENTERED (QUESTION)	2:15:0
11:24:28AM10-20	13	MESSAGE DISTRIBUTED TO 22567840	2:15:
11:30:11AM10-20	14	TELEMARKETING BOX#110 ENTERED (QUESTION)	2:15: 2:26:
11:30:21AM10-20	15	MESSAGE DISTRIBUTED TO 22605052	2:26:3
11:30:34AM10-20	16	TELEMARKETING BOX#110 ENTERED (QUESTION)	2:26:
11:30:44AM10-20 11:34:30AM10-20	17 18	MESSAGE DISTRIBUTED TO 22566280 TELEMARKETING BOX∦110 ENTERED (QUESTION)	2:26:
11:34:50AM10-20	19	*MESSAGE A015 LEFT BOX#110 T= 00:11	2:27:
11:34:50AM10-20	20	TELEMARKETING BOX#130 ENTERED (GOODBYE)	2:27:
11:34:52AM10-20	21	MESSAGE DISTRIBUTED TO 22567204	2:27:
11:35:18AM10-20	22 23	TELEMARKETING BOX#110 ENTERED (QUESTION)	2:27:
11:35:29AM10-20 11:39:24AM10-20	24	MESSAGE DISTRIBUTED TO 22607559 TELEMARKETING BOX#110 ENTERED (QUESTION)	2:28:
11:39:35AM10-20	25	MESSAGE DISTRIBUTED TO 22605058	2:28:
11:42:35AM10-20	26	TELEMARKETING BOX#110 ENTERED (QUESTION)	2:30:
11:42:46AM10-20	27	MESSAGE DISTRIBUTED TO 22607202	2:30:
11:48:24AM10-20	28	TELEMARKETING BOX#110 ENTERED (QUESTION) *MESSAGE A016 LEFT BOX#110 T= 00:04	2:30: 2:30:
11:48:38AM10-20 11:48:38AM10-20	29 30	*MESSAGE A016 LEFT B0X#110 T= 00:04 TELEMARKETING B0X#130 ENTERED (GOODBYE)	2:30:
11:48:40AM10-20	31	MESSAGE DISTRIBUTED TO 22603589	2:31:
11:48:47AM10-20	32	TELEMARKETING BOX#110 ENTERED (QUESTION)	2:31:
11:48:58AM10-20	33	TELEMARKETING BOX#110 ENTERED (QUESTION) MESSAGE DISIRBUTED TO 22567648 TELEMARKETING BOX#110 ENTERED (QUESTION) *MESSAGE A017 LEFT BOX#110 T= 00:04	2:31:
11:49:12AM10-20 11:49:26AM10-20	34 35	*MESSAGE A017 LEFT BOX#110 T= 00:04	2:34: 2:34:
11:49:26AM10-20	36	TELEMARKETING BOX#130 ENTERED (GOODBYE)	2:34:
11:49:28AM10-20	37	MESSAGE DISTRIBUTED TO 22604862	2:34:
12:15:45PM10-20	4	TELEMARKETING BOX#100 ENTERED (HELLO)	2:34:
12:15:52PM10-20	5	TELEMARKETING BOX#110 ENTERED (QUESTION)	2:34:
12:16:02PM10-20 12:17:41PM10-20	6 7	MESSAGE DISTRIBUTED TO 22567840 TELEMARKETING BOX∦100 ENTERED (HELLO)	2:35:0
12:17:48PM10-20	8	TELEMARKETING BOX#110 ENTERED (QUESTION)	2:35:
12:18:00PM10-20	9	*MESSAGE A018 LEFT BOX#110 T= 00:03	2:35:3
12:18:00PM10-20	10	TELEMARKETING BOX#130 ENTERED (GOODBYE)	2:35:
12:18:02PM10-20 12:28:48PM10-20	11 12	MESSAGE DISTRIBUTED TO 22604054 TELEMARKETING BOX∦100 ENTERED (HELLO)	2:35: 2:36:
12:28:55PM10-20	13	TELEMARKETING BOX#100 ENTERED (QUESTION)	2:36:
12:29:06PM10-20	14	MESSAGE DISTRIBUTED TO 22567648	2:36:
12:34:06PM10-20	15	TELEMARKETING BOX#100 ENTERED (HELLO)	2:36:
12:34:13PM10-20	16		2:37:
12:34:23PM10-20 12:35:17PM10-20	17 18		2:37:
12:35:24PM10-20	19	TELEMARKETING BOX#100 ENTERED (QUESTION)	2:37:
12:35:41PM10-20	20	*MESSAGE A019 LEFT BOX∦110 T= 00:08	2:37:
12:35:41PM10-20	21	TELEMARKETING BOX#130 ENTERED (GOODBYE)	2:48:
12:35:43PM10-20	22	MESSAGE DISTRIBUTED TO 22567840	2:48:
12:36:34PM10-20 12:36:40PM10-20	23 24	TELEMARKETING BOX#100 ENTERED (HELLO) TELEMARKETING BOX#110 ENTERED (QUESTION)	2:48: 2:56:
12:36:40PM10-20 12:36:51PM10-20	24	TELEMARKETING BOA#110 ENTERED (QUESTION)	2:56:
12:37:23PM10-20	26	TELEMARKETING BOX#100 ENTERED (HELLO)	2:56:
12:37:30PM10-20	27	TELEMARKETING BOX#110 ENTERED (QUESTION)	2:56:
12:37:47PM10-20	28		2:56:
12:37:48PM10-20 12:37:49PM10-20		TELEMARKETING BOX#130 ENTERED (GOODBYE) MESSAGE DISTRIBUTED TO 22363333	3:05: 3:05:
12:42:33PM10-20		TELEMARKETING BOX#100 ENTERED (HELLO)	3:05:
12:42:38PM10-20	32	TELEMARKETING BOX#110 ENTERED (QUESTION)	3:06:
12:42:46PM10-20	33	MESSAGE DISTRIBUTED TO 22607559	3:06:
12:44:18PM10-20	3.4	TELEMARKETING BOX#100 ENTERED (HELLO)	3:06:
12:44:23PM10-20	25		
	35 36	TELEMARKETING BOX#110 ENTERED (QUESTION) *MESSAGE A021 LEFT BOX#110 T= 00:04	3:06:
12:44:33PM10-20 12:44:33PM10-20	36	TELEMARKETING BOX#IIO ENTERED (QUESTION) *MESSAGE A021 LEFT BOX#110 T= 00:04 TELEMARKETING 158 30 ENTERED (GOODBYE)	3:06: 3:06: 3:07:

12:44:34PM10-20	38	MESSAGE DISTRIBUTED TO 22604862
12:45:34PM10-20	39 40	TELEMARKETING BOX#100 ENTERED (HELLO)
12:45:39PM10-20 12:45:46PM10-20	40	TELEMARKETING BOX#110 ENTERED (QUESTION) MESSAGE DISTRIBUTED TO 22603187
12:55:51PM10-20	42	TELEMARKETING BOX#100 ENTERED (HELLO)
12:55:55PM10-20	43	TELEMARKETING BOX#110 ENTERED (QUESTION)
12:56:03PM10-20	44	MESSAGE DISTRIBUTED TO 22568317
1:00:48PM10-20	45	TELEMARKETING BOX#100 ENTERED (HELLO)
1:00:52PM10-20 1:01:00PM10-20	46 47	TELEMARKETING BOX#110 ENTERED (QUESTION) MESSAGE DISTRIBUTED TO 22604054
1:01:13PM10-20	48	TELEMARKETING BOX#100 ENTERED (HELLO)
1:01:17PM10-20	49	TELEMARKETING BOX#110 ENTERED (QUESTION)
1:01:25PM10-20	50	MESSAGE DISTRIBUTED TO 22607202
1:05:50PM10-20 1:05:55PM10-20	51 52	TELEMARKETING BOX#100 ENTERED (HELLO) TELEMARKETING BOX#110 ENTERED (QUESTION)
1:06:04PM10-20	53	TELEMARKETING BOX#110 ENTERED (GOODBYE)
1:06:06PM10-20	54	MESSAGE DISTRIBUTED TO 22605052
1:11:59PM10-20	55	TELEMARKETING BOX#100 ENTERED (HELLO)
1:12:04PM10-20	56	TELEMARKETING BOX#110 ENTERED (QUESTION) TELEMARKETING BOX#130 ENTERED (GOODBYE)
1:12:13PM10-20 1:12:15PM10-20	57 58	TELEMARKETING BOX#130 ENTERED (GOODBYE) MESSAGE DISTRIBUTED TO 22607559
1:13:28PM10-20	59	TELEMARKETING BOX#100 ENTERED (HELLO)
1:13:32PM10-20	60	TELEMARKETING BOX#110 ENTERED (QUESTION)
1:13:40PM10-20	61	MESSAGE DISTRIBUTED TO 22568277
1:41:12PM10-20 1:41:19PM10-20	4	TELEMARKETING BOX#100 ENTERED (HELLO)
1:41:31PM10-20	5	TELEMARKETING BOX#110 ENTERED (QUESTION) *MESSAGE A022 LEFT BOX#110 T= 00:03
1:41:31PM10-20	7	TELEMARKETING BOX#130 ENTERED (GOODBYE)
1:41:33PM10-20	8	MESSAGE DISTRIBUTED TO 22604054
2:01:40PM10-20	4	TELEMARKETING BOX∦100 ENTERED (HELLO)
2:01:46PM10-20 2:02:13PM10-20	5	TELEMARKETING BOX#110 ENTERED (QUESTION) *MESSAGE A023 LEFT BOX#110 T= 00:17
2:02:13PM10-20	7	*MESSAGE A023 LEFT B0X#110 T= 00:17 TELEMARKETING B0X#130 ENTERED (GOODBYE)
2:02:15PM10-20	8	MESSAGE DISTRIBUTED TO 22604054
2:07:56PM10-20	4	TELEMARKETING BOX#100 ENTERED (HELLO)
2:08:02PM10-20	5	TELEMARKETING BOX#110 ENTERED (QUESTION)
2:08:13PM10-20 2:14:35PM10-20	6 7	MESSAGE DISTRIBUTED TO 22604054 TELEMARKETING BOX#100 ENTERED (HELLO)
2:14:41PM10-20		TELEMARKETING BOX#110 ENTERED (QUESTION)
2:15:08PM10-20	- 9	*MESSAGE A024 LEFT BOX#110 T= 00:17
2:15:08PM10-20		TELEMARKETING BOX#130 ENTERED (GOODBYE)
2:15:10PM10-20	11 12	MESSAGE DISTRIBUTED TO 22569637 DISTRIBUTION COMPLETED
2:15:38PM10-20 2:26:38PM10-20	4	TELEMARKETING BOX#100 ENTERED (HELLO)
2:26:44PM10-20	5	TELEMARKETING BOX#110 ENTERED (QUESTION)
2:26:55PM10-20	6	MESSAGE DISTRIBUTED TO 22600505
2:27:22PM10-20	7	TELEMARKETING BOX#100 ENTERED (HELLO)
2:27:29PM10-20 2:27:48PM10-20	8 9	TELEMARKETING BOX#110 ENTERED (QUESTION) *MESSAGE A025 LEFT BOX#110 T= 00:10
2:27:48PM10-20	10	TELEMARKETING BOX#130 ENTERED (GOODBYE)
2:27:49PM10-20	11	MESSAGE DISTRIBUTED TO 22567840
2:28:06PM10-20	12	TELEMARKETING BOX∦100 ENTERED (HELLO)
2:28:13PM10-20 2:28:23PM10-20	13	TELEMARKETING BOX#110 ENTERED (QUESTION) MESSAGE DISTRIBUTED TO 22600505
2:30:15PM10-20	14 15	TELEMARKETING BOX#100 ENTERED (HELLO)
2:30:21PM10-20	16	TELEMARKETING BOX#110 ENTERED (QUESTION)
2:30:32PM10-20	17	MESSAGE DISTRIBUTED TO 22567840
2:30:54PM10-20	18 19	TELEMARKETING BOX#100 ENTERED (HELLO)
2:31:01PM10-20 2:31:14PM10-20	20	TELEMARKETING BOX#110 ENTERED (QUESTION) *MESSAGE A026 LEFT BOX#110 T= 00:04
2:31:14PM10-20	21	TELEMARKETING BOX#130 ENTERED (GOODBYE)
2:31:16PM10-20	22	MESSAGE DISTRIBUTED TO 22600505
2:34:10PM10-20	23	TELEMARKETING BOX#100 ENTERED (HELLO)
2:34:17PM10-20 2:34:46PM10-20	24 25	TELEMARKETING BOX#110 ENTERED (QUESTION) *MESSAGE A027 LEFT BOX#110 T= 00:20
2:34:40PM10-20 2:34:47PM10-20	25	TELEMARKETING BOX#130 ENTERED (GOODBYE)
2:34:48PM10-20	27	MESSAGE DISTRIBUTED TO 22568277
2:34:59PM10-20	28	TELEMARKETING BOX#100 ENTERED (HELLO)
2:35:06PM10-20	29	TELEMARKETING BOX#110 ENTERED (QUESTION)
2:35:29PM10-20 2:35:29PM10-20	30 31	*MESSAGE A028 LEFT B0X#110 T= 00:14 TELEMARKETING B0X#130 ENTERED (GOODBYE)
2:35:31PM10-20	32	MESSAGE DISTRIBUTED TO 22568277
2:35:43PM10-20	33	TELEMARKETING BOX#100 ENTERED (HELLO)
2:35:49PM10-20	34 35	TELEMARKETING BOX#110 ENTERED (QUESTION)
2:36:10PM10-20 2:36:10PM10-20	35	*MESSAGE A029 LEFT B0X#110 T= 00:12 TELEMARKETING B0X#130 ENTERED (GOODBYE)
2:36:12PM10-20	37	MESSAGE DISTRIBUTED TO 22568277
2:36:56PM10-20	38	TELEMARKETING BOX∦100 ENTERED (HELLO)
2:37:03PM10-20	39	TELEMARKETING BOX#110 ENTERED (QUESTION)
2:37:27PM10-20 2:37:27PM10-20	40 41	*MESSAGE A030 LEFT B0X#110 T= 00:15 TELEMARKETING B0X#130 ENTERED (GOODBYE)
2:37:29PM10-20		MESSAGE DISTRIBUTED TO 22567840
2:37:32PM10-20	43	DISTRIBUTION COMPLETED
2:48:41PM10-20		TELEMADZETING DOVATOO ENTEDED (UELLO)
2:48:47PM10-20 2:48:58PM10-20	4	TELEMARKETING BOX#100 ENTERED (HELLO) TELEMARKETING BOX#110 ENTERED (QUESTION) MESSAGE DISTRIBUTED TO 22604054
2:56:21PM10-20		MESSAGE DISTRIBUTED TO 22604054
2:56:28PM10-20	5	TELEMARKETING BOX#110 ENTERED (QUESTION)
2:56:44PM10-20	6	*MESSAGE AU31 LEFT BOX#110 T= UU:07
2:56:44PM10-20		
2:56:46PM10-20 3:05:33PM10-20	8 9	MESSAGE DISTRIBUTED TO 22603589 TELEMARKETING BOX#JOO ENTERED (HELLO)
3:05:40PM10-20	1.0	
3:05:50PM10-20	11	MESSAGE DISTRIBUTED TO 22567204
3:06:15PM10-20	12	TELEMARKETING BOX#100 ENTERED (HELLO) TELEMARKETING BOX#110 ENTERED (QUESTION)
3:06:21PM10-20 3:06:40PM10-20		TELEMARKETING BOX#110 ENTERED (QUESTION) *MESSAGE A032 LEFT BOX#110 T= 00:09
3:06:40PM10-20	15	TELEMARKETING BOX#130 ENTERED (GOODBYE)
3:06:42PM10-20	16	MESSAGE DISTRIBUTED TO 22569427
3:07:04PM10-20	17	TELEMARKETING BOX#100 ENTERED (HELLO)



Photo KLM Aerocarto - Arnhem, Holland

THE BIJLMER GROUP PROVIDED SLOGANS AND IMAGES FOR LOW-TECH DISPLAY IN LOCAL AREAS. 154






EXPERIMENT FEEDBACK CARDS; 2. CAMERA; 3. SLIDE FILM; 4. SLIDE MOUNTS;
COMPUTER AND MONITOR; 6. FLAT-BED SCANNER; 7. COMPUTER PRINTER; 8. SLOGAN SUGGESTION BOOKLET; 9. SLOGANBOARD RAIL; 10. METAL RINGS FOR RAIL; 11. HOLE PUNCHES; 12. CARD FOR SLOGANBOARDS;
SLIDE PROJECTOR; 14. PROJECTION SCREEN; 15. SPRAY GLUE















openAccess

openAccess

openAccess

The Bijlmer Test

Performing tests of the proposals in Oslo, Peccioli, and the Bijlmer took a surprising amount of time, despite the technological simplicity of the experimental situations we created. Clearly, implementing more technically sophisticated prototypes of all three systems would be impossible. We settled with little difficulty on developing and testing the Projected Realities system for the Bijlmer. In part, this was because our experiment had worked best there, with few obvious technical or conceptual problems and an enthusiastic response from the local inhabitants. More than this, however, we were intrigued by the complexity of this area and wanted to explore further the ideas it had inspired.

By this time we had a fairly clear idea of how the Projected Realities system might work. But we had left open almost all design decisions about the forms that particular elements in the system should take. This had been a deliberate decision: in developing the proposal, we had been primarily concerned with drawing our partners into a shared imaginary world, and so avoided unnecessarily distracting design details. Instead, we provided a 'catalogue of parts' with the proposal, a series of simple diagrams with suggestive labels that served as props for imagining the system that might eventually be built. The catalogue we created for the Bijlmer was an important starting point as we discussed how to develop the system further.

Another starting point came from the experiment we had done earlier. We believed that its success was not in spite of the modest materials we had used – originally chosen for affordability and to communicate the components' provisional nature – but because of them. Employing materials and methods that inhabitants could imagine using themselves removed the test pieces from product genres associated with advertising or government, making them accessible for ownership, use and adaptation. We wanted to maintain this accessibility in our final designs, but also to create potentially enduring pieces of street furniture which would communicate electronically.

FOCUSING THE DESIGN / We had proposed four main components for the Bijlmer system: scanning devices to collect images and slogans from the older people, a mains radio system to collect and integrate individual attitudes from people in their flats, and slogan furniture and image boards for public display. These would link together to allow people to express their attitudes to an increasingly larger public. We had tested the functions of the

two most visible of these elements, the slogan and image displays, and found they worked well. Now we needed to flesh out the design of a more complete working system.

The final version of the system coalesced slowly as we discussed many small issues and made decisions over time. We discuss some of these issues here, but we are aware that, by organising them, the process may appear more logical than it actually was. In reality, any linear refinement and problem solving were deeply enmeshed in a process that we experienced as simultaneous and intuitive.

We decided at the outset to focus on collecting and displaying images and slogans from the older people, rather than developing special scanning devices. The role we were suggesting seemed more important than the specific devices they might use.

Developing a working mains radio system seemed too complicated for a short test. We decided to reuse the telemarketing system we had originally tried in Oslo, asking people to choose images from a printed 'menu' they could keep near their phones.

We rejected LED text displays for slogan furniture early in the process because of their associations with commercial systems and resulting impersonality. From the alternatives we discussed, scrolling devices had the appeal of being electronically controllable while maintaining ties with mechanical objects. They also allowed slogans to be handwritten. While these might be difficult to read, they would retain a personality and individuality lost through print.

Slogan displays might be shown on their own, but associating them with public benches seemed to give them a more social context. If text displays were mounted high overhead, they could be seen by many people and remain associated with a bench user. They might seem functionally separate from the furniture, however, and appear too monumental. We began to enjoy the idea that sitting on the benches might obscure the slogans. It would add an interesting tension to the pieces: would they be signs, or furniture? Perhaps people sitting on the benches would be perceived as owning the slogans.

Displaying images on large-scale LCD displays or video walls seemed too inaccessible and suggestive of advertising, in part because of their high cost. We thought about using large scrolls printed with images for the displays, but decided to explore other options. For instance, parasite displays, showing small images or slogans, might be mounted on light poles or signposts. The idea of building on the public infrastructure in this way was appealing. But we returned to larger image displays that many people could see, realising that using a linear bank of monitors would allow segments of large images to be shown, and that as the images moved, people would integrate them over time. Finally, we considered a variety of ways that the system components might communicate – SMS messages, infrared, even wires. In the end we realised that dial tones sent over CB radio channels would be robust, affordable, and easy to develop.

As our design considerations gelled, an outline of the final prototype system emerged:

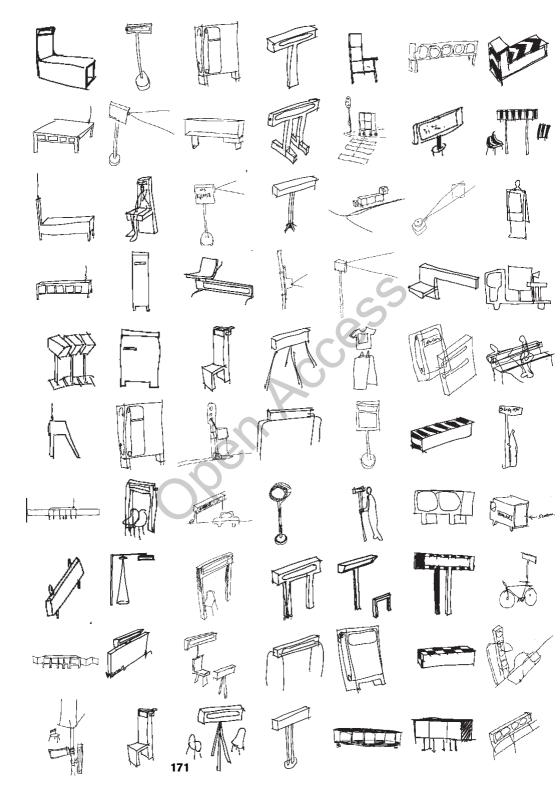
- -- Images and slogans would be collected with the help of the older people, who would be asked to rate each along a number of dimensions to capture emotional content.
- -- Volunteers would be given printed menus of images identified by numbers. The telemarketing system would call them periodically, prompting them to enter the number of a preferred image.
- -- A central server, controlling the telemarketing system, would combine ratings corresponding to chosen images and map the result to an appropriate slogan.
- -- Slogans would be shown on scrolls built into the back of benches. DTMF codes sent via CB radio would allow the server to change them. Slogans could also be changed manually by passers-by.
- -- Imagebanks using a number of large televisions arranged linearly would show segments of images on the outskirts of the Bijlmer.
- -- The images would be determined by the server, which would poll the Sloganbenches and map the attitudes they revealed to an appropriate image.

Having outlined the basic system design, we started refining our sketches of the forms the Sloganbenches and Imagebank would take. A series of drawings, diagrams, and models – including full-scale cardboard models for test outdoors – was used to develop the design of the pieces, while on-screen animations were used to explore how the images might appear over time.

The forms of the Sloganbenches and Imagebank were kept simple and functional, like three-dimensional diagrams, to indicate that the pieces were components of a system that was still incompletely developed. While we wanted the objects to appear intriguing, we were satisfied that this would emerge naturally from their conceptual uniqueness. For instance, the use of wood-grain laminate as a finish for both the Sloganbenches and the Imagebank came from the desire to associate the pieces with domestic furniture. The intention was to emphasise their function of giving access to the Bijlmer's interior spaces.

The final prototypes – three Sloganbenches and an Imagebank – were constructed from laminated MDF over steel frames. Using sheet metal for the fabric of the objects, though appropriate for permanent street furniture, was prohibitively expensive. As these were intended to be test pieces, we settled for the less costly construction – little appreciating the implications of having to shelter them from the elements every evening.





AN OVERVIEW OF THE SYSTEM

- A Bijlmermeer Central Server flat
 - A1 400MHz PC with Bigmouth hard&software
 - A2 Macintosh G3 computer running Director programme
 - A3 Regulated 12v power supply A4 Stamp and DTMF chips A5 Danita 1240 CEPT CB radio A6 CB aerial
- B Image Bank

0....0

Q

- C Slogan Bench
- D Home telephones

- 1 DTMF (Touch Tone) dialogue over telephone line
- 2 DTMF (Touch Tone) dialogue over CB CEPT channel 19
- 3 Mains electricity
- 4 Local telephone line in
- 5 Base 10 cross over cable
- 6 Serial port cable
- 7 Data transfer and radio switching

A4

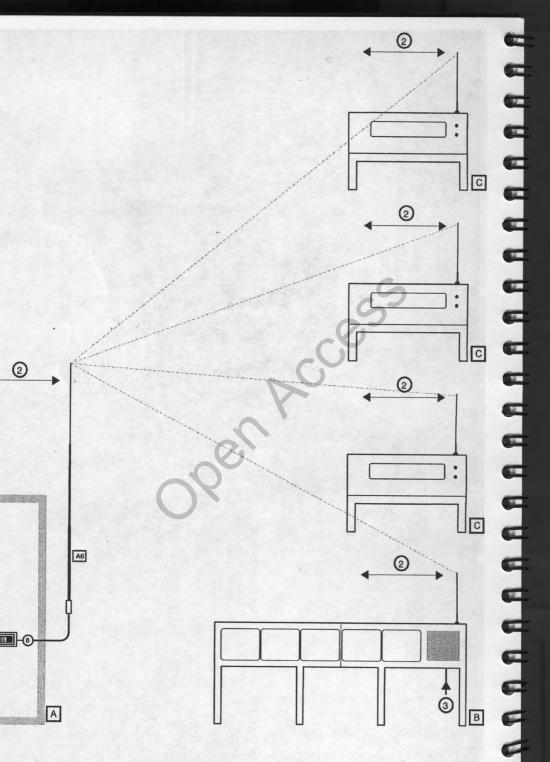
A3 BB

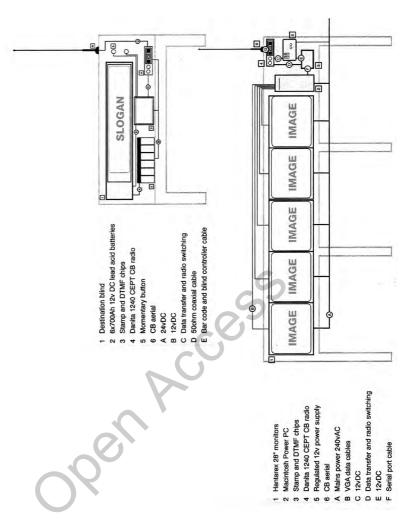
③ 172 00

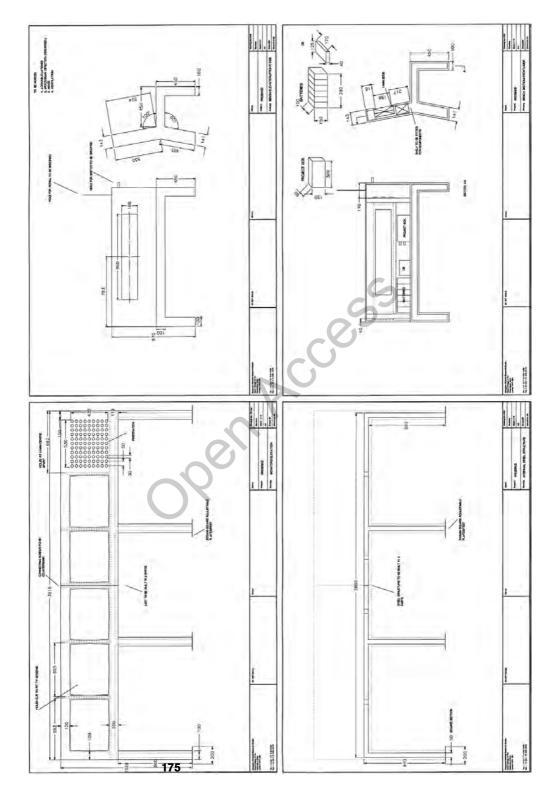
A5

- 8 50ohm coaxial cable
- 9 Mains power 240vAC
- 10 12vDC

PC











PREPARATIONS / About halfway through this process, two members of the team visited the Bijlmer to find potential sites for the objects and meet with local government officials. Walks along the nearby motorways made it clear that deploying the Imagebank along them would be ineffective due to their scale and the high speed of the traffic. The focus shifted to intersections on the borders of the Bijlmer. Four sites were chosen and discussed with the older people. Three were rejected as having inappropriate traffic (too local, or too wealthy). One was highlighted by the older people as particularly appropriate, with a suitably wide verge and traffic from both the inside and outside of the Bijlmer. The local authorities were informed about the project, and permission given to deploy the pieces in the public areas of the Bijlmer.

A second visit was made about a month before the deployment of the prototypes, to collect images and slogans from the older people. Many images had already been gathered by the older people, using disposable cameras distributed by the local site researcher. They also brought in their own photographs, newspapers, and other items. Using a digital scanner, we captured these images, as well as scans of their hands and things they were carrying with them. Between these sources, we collected a large number of images from which we eventually chose 100 for use with the prototypes.

The older people also generated new slogans during this visit, prompted by the slogans used in the earlier experiment. This allowed consideration of some of the strengths and weaknesses of the former slogans, which had seemed too easily to be read as advertising, or as political or religious. The new slogans produced by the group seemed to avoid these problems while revealing facets of the group's attitudes.

Finally, we asked the older people to rate each of the images and slogans along three dimensions inspired by semantic differentials (a classic approach to measuring meaning in psycholinguistics). These provided numerical representations for each of the items that could be used to map them together algorithmically. We had developed the scales through informal tests in which we used various dimensions (e.g. 'positive-negative', 'self-other') to rate images and slogans, and map them together using a simple algorithm based loosely on neural net processing. The older people found the scales fairly difficult to use, and we had to help them adjust some of their ratings as we collected the materials. With better design of the input, however - for instance, specialised scanning devices equipped with dials for indicating meaning - such scales would probably work fairly well. In any case, the intention was not to produce 'correct' mappings, but ones that were meaningful enough to be evocative.

TESTING THE PROTOTYPES / After taking delivery of the benches and Imagebank, fitting them with the electronic components, and testing the system, we transported the equipment to the Netherlands in a transit van. The telemarketing system, slogan- and image-server, and CB equipment were all set up in a borrowed flat high in one of the large housing block.

Cartography: Geo-informatie Amsterdam

We met again with the group of older people to transfer slogans to the fabric scrolls. This also provided a chance to modify the slogans generated during the previous visit, and to create new ones.

Finally, we revisited the sites with our local coordinator. We learned that the site we had agreed for the Imagebank had later been modified by the police to avoid creating a traffic hazard. This raised two problems: the new site was difficult to see properly from a moving automobile, and an electrical generator would have to be used because the site was too far from the nearest building to run a power line. Despite our negotiations over the next days, we were unable to resolve these problems satisfactorily.

In their initial presentation, the Sloganbenches were placed along a well-used public path, near green parkland, large housing blocks, and a local mosque. The Imagebank was set up temporarily behind the social centre in which we met the older people, oriented so it could be seen from within the centre. The pieces were visited by the older people, local press, and other interested designers and researchers, as well as local residents and passers-by.

Over subsequent days, we moved the Sloganbenches to another nearby pathway to protect them from inclement weather. Sheltered by overhead rail tracks, the path ran between a collection of housing blocks and the local shopping arcade. Again it was a well-frequented area, and many people of all ages stopped to interact with the benches and discuss the project.

The telemarketing system was tested on local volunteers who were given booklets of images to take home. When the system called them, they were asked to enter the number of the image that they found most representative of their current attitude.

Due to continuing difficulties with sourcing electricity and obtaining permission for a suitable roadside site, we decided to test the Imagebank separately inside and outside the Bijlmer. In the Bijlmer, we tested the Imagebank in a space linking the shopping arcade with a local train stop. The advantage of this site was that it was easy to discuss the piece with local inhabitants, which would have been difficult by a roadside.

On the last day of the trial, we moved the Imagebank to the Netherlands Design Institute to better understand how the images would be received by outsiders to the Bijlmer. Upon the Institute's request, we left both the Imagebank and a Sloganbench behind for them to show to visitors for their feedback.

Schedule A Equipment Travelling to Netherlands Design Institute

Qty	Description	Est Value per item	Total Est Value
3	Wooden Benches	£900 each	£2100
3	Destination Blinds	£600 each	£1800
5	Aerial	4@£30, 1@£60	£ 180
3	Battery Pack	£50 each	£ 150
3	Battery Charger	E40 each	£ 40
5	Project Boxes	£200 each	£ 200
5 5 5	CB Radios	£50 each	£ 250
5	28" TV's	£1000 each	£5000
1	Furniture in 4 parts	£2500	£2500
1	G3 Computer	£1600	£1600
1	9600 Mac Computer	£1400	£1400
1	G3 Laptop	£2000	£2000
3	PC	£1400	£1400
T.	Telephone	£7	£ 7
1	Mini Speaker	£10	£ 10
1	Toolbox	£300	£ 300
7	Miscellaneous Cables	£200	£ 200
1	Box of Blinds	£200	£ 200
3	Personal Luggage	£200 each	£ 600
1	Box of General Paperwork	£200	£ 200
1	Digital Camera	£800	£ 800
1	Crimpt Tool Kit	£30	£ 30
Total	Estimated Value	0,	£20,967

Ruyal College of Al

28.5.99

To Whom It May Concent

Kenvington Good London vwy 2011-

4	e.
	Concern
	May
	=
	Whom
	2

Brendan	n the	
and B	1 Art II	
n Hooker	ege of	
Ben	3	
hona Kitchen, Ben	at the Royal College of	nomneo
ona	att	Del o
	cheri	esign
Choo Choo	Sear	0 p
o confirm that 5	ter are all Researchers at	Relate
10.01	are	Uter
Thus is	Walker	Comp

-

Concernence

i,

inter and interest

They are travelling to Amsterdam to the Netherlands Design institute (Xassergacht 609, 1017 DS) to conduct research. will be returning on 5° (June 1999

They are transporting equipment with them, which is outlined in Schedule A. All of this equipment will be returning with them

Yours Faithfully

Bill Caver Computer Related Design Department Royal College of Art



WHAT WE LEARNED / The test of the Projected Realities prototypes was encouraging both for us and the local populace, indicating that the system could be further developed. Both the older people and general inhabitants were intrigued by, and positive about, the individual objects and the overall system concept.

The older people participated enthusiastically in gathering slogans and images for the tests of the system. Having been told about the plans for the Sloganbenches and image boards, they readily spent time taking pictures of the area, brought us their own pictures and objects to scan, and allowed us to scan their hands and things they carried with them. In addition, they were willing to devote their efforts to authoring slogans, and changed their approach at our suggestion, when initial slogans seemed too promotional, religious, or political to be effective. Finally, they were happy to write the slogans by hand on the scrolls, despite this being a rather time-consuming process (which we would expect to become much quicker as they learned to relax and not labour unduly over the quality of their writing).

The enjoyment found by the older people in participating in our tests was encouraging for the prospects of a longer-term, selfsustaining version of the Projected Realities system. The fact that they were willing to provide slogans and images on three separate occasions (the earlier experiment, the preliminary visit, and the initial phases of this test) indicates that their enthusiasm might be maintained over a longer period of time. However, our involvement was probably an important factor in their interest. If the Projected Realities system were to be developed for longterm deployment, it would probably be useful to involve outside facilitators in its continued running – particularly artists, social commentators, or politicians interested in exploring specific issues via the publicly-displayed slogans and images.

Local inhabitants also reacted positively to the experiment. The Sloganbenches, in particular, gained a great deal of attention. During our tests, many passers-by paused at the benches, reading and discussing the slogans, exploring the range of statements to be found, and engaging us in conversations about the project. In discussions, people were unanimous in their support of the Projected Realities system, and only protested when they learned that the furniture was a part of a test, rather than a permanent addition to the area.

The Sloganbenches proved to be particularly appealing to children, which we had not expected. Seemingly attracted by their unusual appearance and the opportunities for interaction afforded by the benches, children were drawn into discussions about the slogans with each other, their parents, and others. In this way, the benches became a medium for communication between the older people and children, a potential that might be expanded in future development.

A key to the success of the Sloganbenches, we believe, is in the balance they found between the familiar and the strange. As benches they were immediately recognised and accepted – and in fact used, with people sitting on them to eat their lunches, rest, or discuss the slogans. But because of their unusual forms and materials, and particularly the slogans embedded in their backs, they intrigued people. While the slogans themselves were immediately comprehensible both in content and in their form as a sort of graffiti, the intentions behind them and the identity of their authors were less clear. This balance between familiarity and strangeness, it seems, allowed the Sloganbenches to draw people into an increasingly intense engagement, with curiosity fuelling thought about the project and the particular statements.

Balancing familiarity and strangeness also seemed successful for the Imagebank. The scale was large enough to be seen from a good distance even in outdoor spaces (where the apparent size of objects seems to rapidly diminish), yet it did not appear as a kind of monumental display, a spectacle that only the government or a commercial agency could afford.

The images, too, mixed the ordinary with the unusual. Most of the pictures showed everyday life in and around the Bijlmer, with their very mundanity a source of interest. Showing only a long strip through the images, though, seemed to allow a fresh view, preventing them from seeming like an out-of-place slide show (a problem for the earlier experiment). Juxtaposing different images to indicate mixed attitudes helped, allowing unexpected resonances to form between the various pictures.

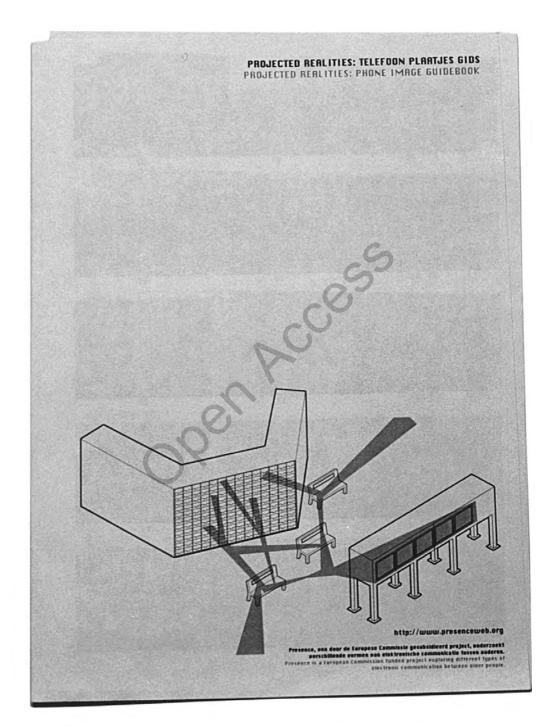
While the Projected Realities test was successful on the whole, we also encountered – and learned from – many problems.

For instance, the Imagebank worked well in our tests, but we were disappointed not to be able to try it near a public roadway as we had intended. A primary lesson from this is the difficulty of producing these sorts of public designs, particularly in different countries. Our local partners, the government, and police were extremely helpful in establishing a possible location for siting the Imagebank, but this was ultimately undone by problems in details: the site was too far from a stoplight for drivers to have a chance to view it properly; it was facing the sun which would wash out the images; and supplying power was difficult. The latter two issues are relatively minor and could be overcome easily (though not, in the event, quickly enough for our experiment). Conflicts between viewing the Imagebank and traffic safety, on the other hand, appear more difficult to solve, even with our plan to 'turn off' the Imagebank when lights were green. If the Projected Realities system were to be taken forward, then, alternative ways to allow outsiders to view the images would need to be explored. Showing the Imagebank in Amsterdam inside a building suggested a gallery experience which undermined its intention as a design for public communication. Local metro stations, on the other hand, are promising in meeting the myriad demands for successful placement, combining the advantages of roadside and gallery displays. Alternatively, ideas for 'parasitical' displays could be revisited, with smaller versions populating the pathways and roadsides outside the central area of the Bijlmer.

Using the telemarketing system to poll people's image choices at home was similarly problematic, being technically but not socially successful. During the time of our trials, we received a number of answers indicating that participants could use the system and make sense of the task. A number of difficulties arose, however. First, a large proportion of Bijlmer inhabitants carried mobile phones rather than using land lines. While this didn't prevent their participation – several people agreed to carry the image booklets with them – it clearly changed the nature of the system. Probably related to this, we had problems finding people to join the experiment. While we had requested that the local researcher try to find about fifty people to participate, only a few had been found on our arrival. More signed up over conversations about the Sloganbenches and Imagebank, but too late for the trials to be run as envisioned.

Using the telemarketing system to perform automated polling was only a weak approximation of the original mains radio concept, requiring more intensive preparation to make it work. The key difference is in the balance of effort and payoffs required of users to register attitudes in the two systems. Polling is intrusive, requiring that people be interrupted and asked to consciously choose an image. The mains radio devices, on the other hand, registered attitudes as a peripheral side effect of a more inviting activity – choosing images for display in the home.

While testing the original mains radio concept was impossible at this stage, such success as we had even with the intrusive telemarketing solution does suggest the concept could work. People did find the task meaningful and were interested in the booklets of images. The weaknesses, then, seemed due to the telemarketing approximation, rather than the concept itself. If offered devices that would add value in their everyday lives – allowing them to display interesting images in their homes – we expect many more people would want to take part in the system.











	X
	THE TREES THE BIRDS THEY MAKE ME FEEL HAPPY
	IK BEN BANG
	I AM DIVORCED RETIRED LIKE MUSIC AND A DRINK
	EERST WAS DE FAZANTENHOF VO L MET DRUGS NU GAATT BETER
	THE SUN IS SHINING FOR EVERYBODY
	I AM AT PEACE WITH THE
	I MISS BEING ABLE TO GO TO THE SEA
	I AM FROM ANOTHER COUNTRY CAN YOU SEE IT?
	WE FEEL HAPPY IN THE BIJLMER EVERYBODY IS IMPORTANT
0	NOS ANTIANO TIN NOS CULTURA
, O'	VUIL IN DE CONTAINER NIET ER NAAST
0X	VOOR DE VRIJHEID HEBBEN WIJ DE VRIJHEIDS-OORLOG NODIGI
	LAAT JE BUREN NIET MET JE MUZIEK MEEGENIETEN
	DE BIJLMER IS MIJN TWEEDE THUIS
	METHADON JAINIET VOOR DE Ogen van kinderen
	IK TRACHT ME IN EEN ANDER ZIJN SITUATIE TE PLAATSEN
	I USED TO BE RESTLESS BECAU SE OF NEGATIVE THOUGHTS
	x









































































































A number of extra-scientific factors can influence the ways that science actually gets done. Scientists, like anyone, There are several implications of science's foundation on epistemological accountability. First, scientific methods ACCOUNTABILITY-----indirect role in scientific investigations. Scientific explanations tend to be valued insofar as they generalise beyond particular circumstances or observers, leading to new predictions or understandings. But within the scientific peer basis for asserting it is clear and verifiable. Conversely, no matter how implausible or even dangerous a statement facts, construct theories, and relate the two are used to justify the validity of one's work, not the results of these means that a great deal of human experience can only be studied from the outside, if at all. Replicable measures review system, questions of methodological soundness are the primary grounds for accepting or rejecting work. of emotions, influences, insights, etc., often seem to miss subtleties of experiencing the phenomena themselves. "the earth revolves around the sun"), it is a scientific fact if the means used to assert it are sound. In principle, and verified by independent researchers. Second, facts are, by definition, objective and replicable. That is, they epistemological accountability allows science to establish causal models that are counter to prevailing opinion, those of importance to special interest groups are highly supported). But these ways of knowing only play an Science's methodological requirements place constraints on the sorts of investigations that can be pursued. methods. No matter how plausible or desirable a statement or theory, it does not count as science unless the do not depend on any given person's perception or beliefs, and will be found in a given set of circumstances Science is epistemologically accountable. In pursuing its goal of producing causal explanations of the world, the facts and hypotheses that are pursued, either by individuals (e.g. the influence of visual analogies such as scientifically valid despite being obvious or trivial. The essential question in examining a scientific statement thus defending progress against prejudice. But epistemological accountability also implies that work can be analyses, logic and deduction – allow the chains of inference used to posit facts or theories to be examined what distinguishes science from similar endeavours (e.g. religion) is that the methods employed to establish snakes or spiral staircases) or by society (e.g. unfashionable subjects may not be published or funded, while difficult to address as the content of scientific studies. The need for articulation, objectivity, and generality Subjective ways of knowing the world are not only out of bounds in scientific methodology, but are also have intuitions, aesthetic reactions, desires, and ethical beliefs. These have important influences on is not 'does this seem interesting/useful/inspiring', but 'how do you know what you say is true?' must be articulated and precise. These methods - controlled empirical investigations, statistical by anybody who does the looking and whenever they look.

Scientists know much that they cannot say, and which cannot be said within the scientific discourse.

working' refers to the integration and balance of all these factors, the degree to which they are addressed with elegance and appeal to their audience. This is an aesthetic judgement in the widest sense of the term, referring not just to the aesthetics of form, but to the aesthetics of interaction, of use and of ideas. It may be informed to embodying a desirable aesthetic, to conveying appropriate social and cultural messages. Primarily, however, Design is aesthetically accountable. The question is whether a design 'works,' not whether the methods used to devise them are sound. 'Working' can mean many things - from actually functioning as intended, by analysis, but insofar as it addresses the totality of a design, it is not itself analytic but synthetic.

if they are possible, it is unnecessary and perhaps inefficient for designers to achieve them. Finally, the products Analytical understandings of many of these factors, and of their synthesis itself, may be intractable - and even context. Products based on explicit and accountable methods may fail; conversely, successful products may be marketplace. Justifications of design in terms of the methods used to create them are largely irrelevant in this and not, primarily, causal explanations. Second, successful designs depend on the synthesis of many different do. There are three reasons for this. First, the goal of design is to produce artefacts, systems, and processes, factors, ranging from the functions they provide, to their aesthetics, to the economics of their manufacture. Design is not epistemologically accountable; designers do not have to justify their methods as scientists of design are usually meant for people other than the designer, and their success is often mediated by the based on methods that appear confused, misguided, or at least unarticulated.

design decisions they integrate, designs nonetheless 'speak for themselves'. Designs can be seen as embodiments of beliefs or theories about the myriad of issues relevant to them. These beliefs need not be explicated by the designer, and indeed may not have been the result of conscious choice. But in embodying beliefs and theories in an integrated design, designers can be seen as researchers, asserting hypotheses and theories that will be If designers are not accountable for the methods they use, and do not need to articulate the myriad of tested aesthetically rather than empirically.

popular press, anecdotes, or daydreams. The results may not be constrained by logical necessity, but they are subject The ability to test ideas articulated through design rather than words, and evaluate them aesthetically rather universality by virtue of a concordance of individual responses; science can be used as inspiration, as can the much that they cannot say. But unlike scientists, their goal is to express their knowledge through design itself. than logically, allows designers to approach topics that seem inaccessible to science – topics such as aesthetic pleasure on the one hand, and cultural implications on the other. Moreover, these things can be approached idiosyncratically without losing importance or validity. Subjectivity can be mined in the hope of finding to the collective subjectivity of the community which evaluates them. Designets, like scientists, know

Completion

The Bijlmer trial marked the conclusion of the Presence project. At the end of the week we packed the rental van with the benches, the Imagebank, our computers, CB equipment and other gear, and returned to London. After writing the final report and attending the review meeting, putting the pieces in storage and archiving the materials we had collected, we turned our attention to other projects. Presence was over.

We did consider various ways to continue the project. A museum in the Bijlmer expressed interest in the system, as did a community group in south London. Public money might have been available to redeploy it in these contexts, or perhaps even to develop the furniture in a more permanent form.

It was clear, however, that we would want to redesign the system before deploying it in other settings. In a museum environment it would be difficult to achieve the community ownership we were advocating, but in other communities the social components of the system – meetings with older people, input from local participants, the appropriate materials to display – would all have to be rethought. Even the form of the elements, the benches and the Imagebank, would only work in certain kinds of environment.

In the end, therefore, we decided against pursuing the Projected Realities system further. While we believe that it could be extended to other contexts, we had learned most of what we wanted to learn. Rather than trying to develop and maintain the Projected Realities system itself, we decided to carry the lessons it had taught to new projects and new contexts. Thus while elements of the system have been exhibited in various ways, they serve as an archive of the project, rather than a living embodiment of Projected Realities.

LEAVING THE BIJLMER / The experiment also marked the end of our relationship with the older people with whom we had worked. To this date, we have not returned to the communities (except once to Peccioli en route to other destinations), nor have we seen any of the members of the groups again.

We were sorry to leave the Bijlmer as, over the course of the project, we had built up a relationship with a community that was friendly and mutually enjoyable. We looked forward to our visits, and they welcomed our arrival. The design process itself was stimulating and provocative, encouraging the groups to engage with new ideas and find ways to express their reactions to us. Ending the relationship after merely testing prototypes could seem unethical. The systems we designed – the Pastoral Radioscape for Peccioli, the Digital Boudoir for the Majorstua, and the Bijlmer's Projected Realities – all promised new opportunities for the older people to engage with each other, their neighbours and their environments. Yet after the project was over, none of the communities were left with physical realisations of the systems we had so idealistically proposed.

Presence did produce effects that seemed likely to outlive the project itself. At the outset of the final trial in the Bijlmer, for instance, a party was held in honour of the older people, and throughout the week, the group became the centre of attention for other inhabitants as members explained the pieces and the intention of the system as a whole. Local and national press covered the event, and became interested in new stories about the group's lives and current situations. By the time we left, a number of the older people were actively engaged in new projects of their own. It wasn't clear that they even noticed our departure.

So if no physical traces were left behind from the Presence project, we believe it did leave behind ideas and experiences that were beneficial to the groups. Like a workshop, an exhibition, or a theatrical event, the process through which we led them changed how they perceived their lives and circumstances, encouraging them to reflect and perhaps act on the insights and ideas that emerged. It may be regrettable that we could not continue to support the older people – but it may also be a form of 'benevolent ageism' to assume that such support was needed.

Perverse though it may seem, it would be a positive outcome if the older people did miss the systems we proposed and their engagement with the project. Beyond the specific products we developed, our work in Presence was meant to suggest ways that technologies might reflect richer versions of our lives. If people were unhappy that the story ended, they might question why technology does not tell a great many more such stories.

References

Andreotti, L. and Costa, X. (eds.), *Situationists: Art, Politics, Urbanism.* Museo d'Art Contemporani de Barcelona, 1996.

Archis magazine (March 1997), Special issue on the Bijlmer.

Aristotle. Poetics (Trans. S. H. Butcher). New York: Dover, 1997

Eysenck, M., and Kean, M. *Cognitive Psychology*. Hove: Erlbaum, 1995.

Field, S. The screenwriter's workbook. New York: Dell, 1988.

Gregory, R. L. (ed). Oxford Companion to the Mind. Oxford: Oxford University Press, 1987.

Hill, J. The cat's whisker: 50 years of wireless design. London: Oresko Books, 1978.

Hofmeester, K., and Saint Germain, E. C. Presence: New media for older people. Netherlands Design Institute, 1999.

Levy, J. *Surrealism*. First printed by Black Sun Press in 1936; reprinted by Da Capo Press, 1995.

Lindsay, P. H., & Norman, D. A. *Human Information Processing*. New York: Academic Press, 1977.

Plant, S. The Most Radical Gesture: The Situationist International in a Postmodern Age. London: Routledge, 1992.

Rumelhart, D. L., McClelland, J. L., & The PDP Research Group. *Parallel Distributed Processing (Vol. 1, Foundations)*. Cambridge, Massachusetts: MIT Press, 1986.


Sherman, C. Untitled film stills. Munich: Schirmer Art Books, 1998.

Strauss, N. Radiotext(e). New York: Semiotext(e), 1993.

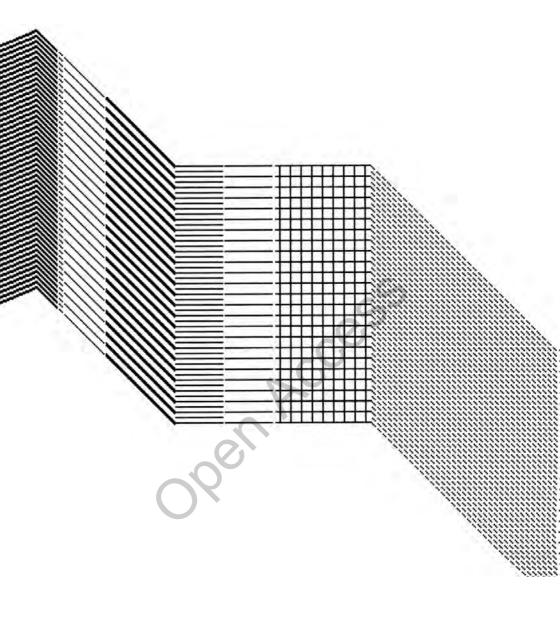
Van Bruggen, C. *John Baldessari*. New York, N.Y.: Rizzoli International Publications, 1990.

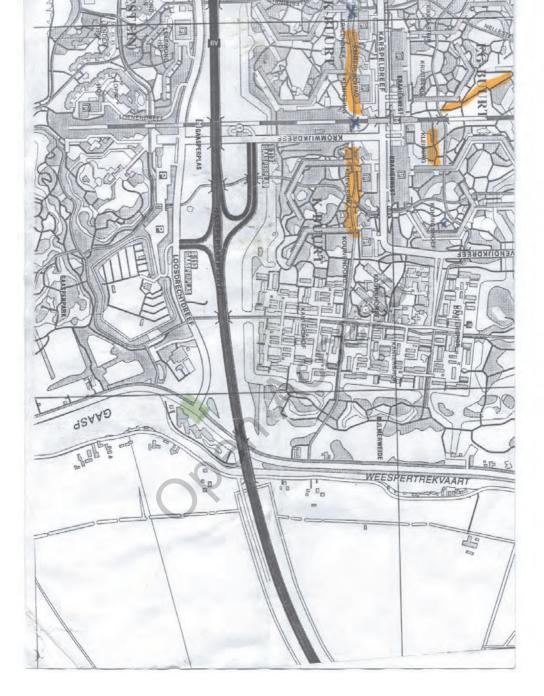
White, T. H. United States early radio history.www.ipass.net/~whitetho/

OPERACCESS



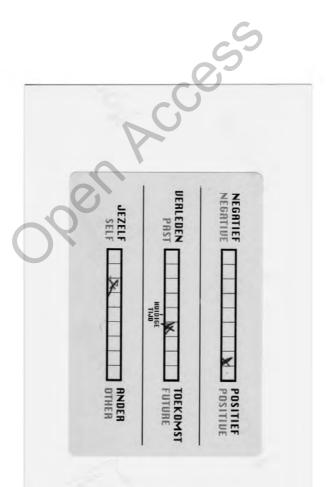
openhoose



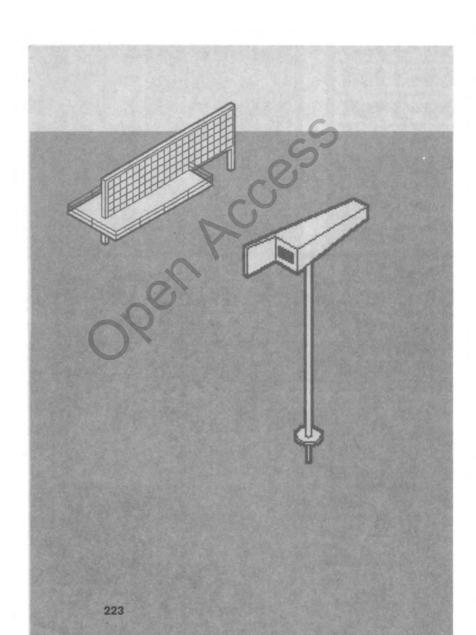


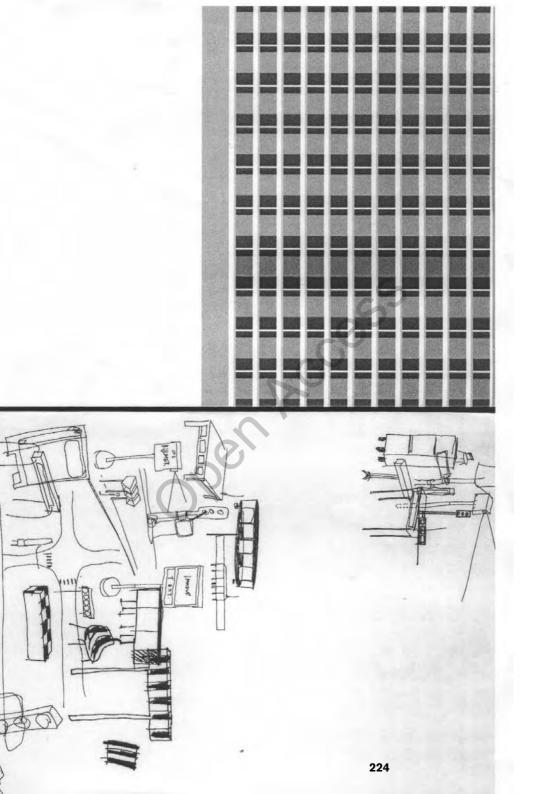


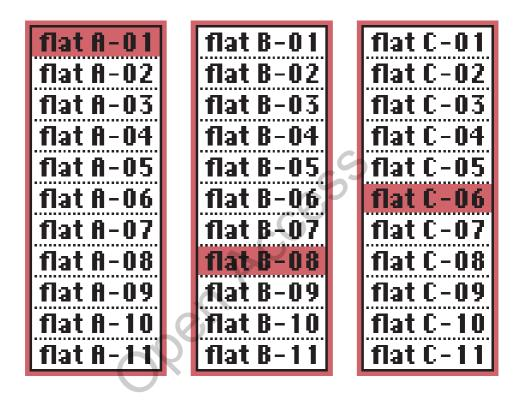




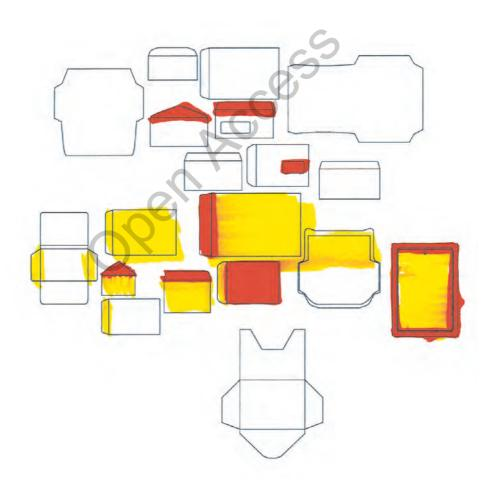
TRAMSMITTER	KASMITTENTE
RECEIVER	RICEVENTE
AERIAL 401	AERED N. ANTENNA
BATTERY	PILA (WATCH) /IN THE CAR: BATTERIA)
ANTENNA	ANTENNA
RADIOSCAPE	PANORAMA DELLE ONDE ENDIO
DEVICE	STRUMENTO / ALLORGIMENTO TELNICO
LISTENING DEVICE	STRUMENTO NI ASCOLTO
SOCIAL	SUCIALE
PASTORAL	RV RALE
TOURISM	TURISMO
RADIO TOURISM	RA INO TURISMO
LISTENING FURNIT	URE
SONIC	(AD) DEL SUONO) ACUSTICO
SONIC LAY-BY	SITO DI A SCOLTO MANAGE
AUD!O	ANDIO
CHANNEL	CANALE
TUNEABLE	BOOK AN OF DESTER ALLOLABILE (PER QUANTO REGULAPDA
SOUNDSCAPE	PANORAMA DEI SUONI
SOUNDSCAPE MAP	MAPPA DEI SVONI
MICROPHONE	HICROFONO
COMMUNICATION	COMUNICAZIONE
RADIO BEACON	SEGNALE RADIO
BEACON	SEGNALE
LANDSCAPE	PANORAMA
RADIO LANDSCAPE	PANORATIA DELLE ONDE (FREQUENTE) RADIO
SOUNDSCAPE	
L SOUNDSCAPE MAP	KARBARAR - VIER AND CONTRACT
TUNER	REGOLATORE DELLY FREQUENZE / TUNER
CAR RADIO TUNER	RELOCATORE RESULE FREQUENCE DELLE CO A UTO RADIO





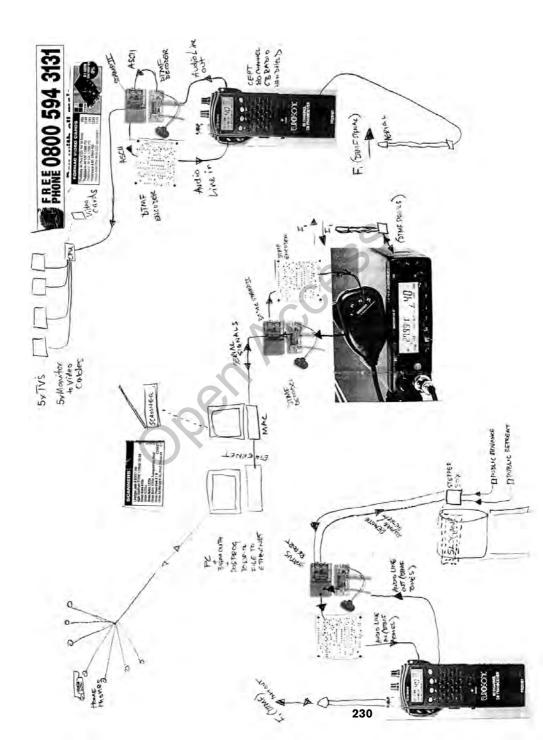














RCA CRD RESEARCH

THE COMPUTER RELATED DESIGN RESEARCH STUDIO AT THE ROYAL COLLEGE OF ART WAS FOUNDED TO INVESTIGATE WAYS THE SKILLS AND KNOWLEDGE OF ARTISTS AND DESIGNERS CAN CONTRIBUTE TO THE DESIGN OF COMPUTER-BASED TECHNOLOGIES.

BRINGING TOGETHER A VARIETY OF PERSPECTIVES - ARCHITECTURE, GRAPHIC AND PRODUCT DESIGN, PSYCHOLOGY, ENGINEERING AND FINE ART - THE STUDIO NOW COLLABORATES ON PROJECTS WITH COMPANIES AND ORGANISATIONS WORLDWIDE, SEEKING TO FUSE TECHNOLOGICAL ASPECTS OF THE DESIGN OF EMERGING TECHNOLOGIES WITH THEIR AESTHETIC, SOCIAL, AND CULTURAL POTENTIAL.

-50°5°

