ELSEVIER

Contents lists available at ScienceDirect

Psychiatry Research

journal homepage: www.elsevier.com/locate/psychres





Assessing responsiveness to direct verbal suggestions in depersonalization-derealization disorder

L.S. Merritt Millman ^{a,*}, Elaine C.M. Hunter ^b, Anthony S. David ^b, Guido Orgs ^a, Devin B. Terhune ^{a,c}

- ^a Department of Psychology, Goldsmiths, University of London, 8 Lewisham Way, New Cross, London SE14 6NW, United Kingdom
- b Institute of Mental Health, University College London, Maple House, 149 Tottenham Court Rd, Fitzrovia, London W1T 7BN, United Kingdom
- c Department of Psychology, Institute of Psychiatry, Psychology and Neuroscience, King's College London, 16 De Crespigny Park, London SE5 8AB, United Kingdom

ARTICLE INFO

Keywords: Dissociative Depersonalization-derealization disorder Heterogeneity Clinical psychology Suggestibility

ABSTRACT

The dissociative disorders and germane conditions are reliably characterized by elevated responsiveness to direct verbal suggestions. However, it remains unclear whether atypical responsiveness to suggestion is similarly present in depersonalization-derealization disorder (DDD). 55 DDD patients and 36 healthy controls completed a standardised behavioural measure of direct verbal suggestibility that includes a correction for compliant responding (BSS-C), and psychometric measures of depersonalization-derealization (CDS), mindfulness (FFMQ), imagery vividness (VVIQ), and anxiety (GAD-7). Relative to controls, patients did not exhibit elevated suggestibility (g = 0.26, BF $_{10} = .11$) but displayed significantly lower mindfulness (g = 1.38), and imagery vividness (g = 0.63), and significantly greater anxiety (g = 1.39). Although suggestibility did not correlate with severity of depersonalization-derealization symptoms in controls, r = .03 [95% CI: .36, .30], there was a weak tendency for a positive association in patients, r = .25, [95% CI: .03, .48]. Exploratory analyses revealed that patients with more severe anomalous bodily experiences were also more responsive to suggestion, an effect not seen in controls. This study demonstrates that DDD is not characterized by elevated responsiveness to direct verbal suggestions. These results have implications for the aetiology and treatment of this condition, as well as its classification as a dissociative disorder in psychiatric nosology.

1. Introduction

Dissociation, broadly defined, may manifest as a disconnection from, or alteration of, one's identity, consciousness and memory (DSM-5; American Psychiatric Association, 2013), that is typically characterized by an attenuation in, or disruption of, the integration of mental processes (Lyssenko et al., 2018). It has become increasingly evident that, within this broad constellation of symptoms, most dissociative experiences can be considered to reflect either compartmentalization or detachment (Holmes et al., 2005). These categories encompass different symptoms and clinical conditions and are hypothesized to arise from independent mechanisms (Holmes et al., 2005; Brown, 2006; Sierra and Berrios, 1998). Compartmentalization symptoms involve the fragmentation of processes that are normally integrated, such as dissociative amnesia, identity disturbances and functional neurological symptoms (Holmes et al., 2005; Brown, 2006; Cardeña, 1994). By contrast, detachment symptoms are characterized by disruptions in the

integration of conscious awareness including discontinuities in experience and the perceived separation from the self, body, and one's surroundings (Holmes et al., 2005; Brown, 2006).

Within the Diagnostic and Statistical Manual of Mental Disorders (DSM-5; American Psychiatric Association, 2013), dissociative amnesia, dissociative identity disorder, and depersonalization-derealization disorder (DDD) are classified within the category of dissociative disorders. Whilst the former two are typified by compartmentalization symptoms (Holmes et al., 2005; Brown, 2006), DDD is primarily characterized by detachment pertaining to the self (depersonalization) or to one's environment (derealization). Depersonalization and derealization exist as transdiagnostic symptoms in broader diagnostic categories but are chronic and associated with distress and functional impairment in DDD. This symptom demarcation amounts to a fissure within dissociative psychopathology and places DDD in a unique position with regard to other dissociative disorders. Indeed, a recent meta-analysis (Lyssenko et al., 2018) demonstrated that patients with DDD score lower on the

E-mail address: lmill008@gold.ac.uk (L.S.M. Millman).

^{*} Corresponding author.

Dissociative Experiences Scale (DES; Carlson and Putnam, 1993) than those diagnosed with dissociative identity disorder and other dissociative disorders as well as those with posttraumatic stress disorder (PTSD), borderline personality disorder, and functional neurological disorder, which are not classified as dissociative disorders within the DSM-5 (American Psychiatric Association, 2013). The symptom differences seen in DDD as compared to other dissociative disorders are potentially attributable to differential aetiologies: whereas trauma exposure has been considered a primary antecedent of dissociative disorders and PTSD (Wieder and Terhune, 2019), it seems to be implicated in smaller proportion of DDD cases, corresponding to ~40% (Baker et al., 2003; Michal et al., 2016; Millman et al., 2021; Simeon et al., 2003). However, it is important to note that significant portions of dissociative disorder patients do not report trauma (Lynn et al., 2019), and other factors including ruminations (Vannikov-Lugassi et al., 2020), stress and anxiety (Soffer-Dudek, 2017), and drug use (Good, 1989; Madden and Einhorn, 2018) can predict increases in dissociative symptoms. These differential patterns are further corroborated by a recent systematic review, which reported that patients with DID and the dissociative subtype of PTSD displayed greater neurophysiological similarity than either group displayed with DDD patients (Lotfinia et al., 2020). Beyond this, DDD patients commonly experience similar subjective deficits and cognitive symptoms as those seen in anxiety disorders (Wells and Matthews,1994; Hunter et al., 2003, 2014), with high levels of comorbid anxiety recorded in this population (Simeon et al., 2003; Baker et al., 2003; Michal et al., 2016). Collectively, these disparate lines of research strongly suggest that DDD is distinct from the dissociative disorders, with differing phenomenology, aetiology, and mechanisms.

The capacity to respond to direct verbal suggestions (suggestibility) provides a potential route to further elucidate how DDD fits within the dissociative disorders taxonomy. Hypnotic suggestibility, which is characterized by pronounced distortions in the sense of agency (Lush et al., 2017; Polito et al., 2014), and dissociation are historically intertwined (Ellenberger, 1970; Janet, 1889; Putnam, 1989) and have long been theorized to have overlapping mechanisms (Butler et al., 1996; Hilgard, 1986; Woody and Sadler, 2008). A recent meta-analysis (Wieder et al., 2022) found moderate-to-large effect sizes of elevated hypnotic suggestibility relative to controls in dissociative identity disorder and mixed dissociative disorders, and two germane conditions (trauma and stressor-related disorders and functional neurological disorder) (see also Wieder et al., 2022; Bell et al., 2011; Dell, 2017; Terhune and Cardeña, 2015). Moreover, the available evidence suggests that elevated suggestibility is selective to dissociative psychopathology as it is not observed in anxiety disorders (Spinhoven et al., 1991) or schizophrenia (Frischholz et al., 1992; Pettinati et al., 1990). If it is a cognitive feature of generalized dissociative psychopathology, DDD would be expected to be associated with elevated suggestibility. In addition, we would expect that depersonalization-derealization symptom severity would positively scale with suggestibility, as observed in other conditions (Roelofs et al., 2002). By contrast, responsiveness to verbal suggestions is often conceptualized as a form of compartmentalization wherein one's actions and perceptual states are separated from the antecedent intentions that produced the corresponding responses (Holmes et al., 2005; Brown, 2006). A corollary of this view is that suggestibility will selectively accompany compartmentalization symptomatology and thus should not be observed in DDD (Wieder et al., 2022; Dell, 2019). The factors that moderate this association remain unclear, with mindfulness and imagery as two potential candidates. Previous research suggests reduced mindfulness or metacognition in highly suggestible individuals (Grover et al., 2018; Lush et al., 2016; Pick et al., 2020; Semmens-Wheeler and Dienes, 2012; Terhune and Hedman, 2017) and in the dissociative disorders (Pick et al., 2020; Butler et al., 2019; Michal et al., 2007), as well as a subjective impairment in one's ability to generate visual images in DDD, particularly those in relation to the self or others (Lambert et al., 2001). This research points towards the importance of examining both of these factors in the

context of suggestibility in DDD.

This study sought to discriminate between the competing predictions that DDD patients would display greater suggestibility than controls or that the two groups would display comparable levels of suggestibility. DDD patients and non-clinical controls completed a standardized behavioural measure of direct verbal suggestibility and psychometric measures of depersonalization-derealization, mindfulness, anxiety, and imagery vividness. We further evaluated whether depersonalization-derealization symptomatology would moderate any group difference, with the expectation that symptom severity would be associated with greater suggestibility. We also expected that mindfulness would moderate the group differences, with greater suggestibility associated with poorer mindfulness, particularly in the DDD group. Finally, exploratory analyses were conducted to examine whether imagery and anxiety may also play a role in the group differences.

2. Methods

2.1. Studies

Patients and controls were drawn from in-person and online variants of a larger study measuring bodily awareness in DDD (for more details of these in-person and online studies, see pre-registrations on OSF: htt ps://osf.io/4brch/?view_only=f429afb10a52489aac7e5110663539a8, https://osf.io/efz53/?view_only=e90a5e3fa025429fa2a5637bf30c610
2). Further details and results of these studies will be reported in a future paper. The in-person variant was interrupted in March 2020 due to the COVID-19 pandemic, leading to the implementation of the online variant.

2.2. Samples

Participants with DDD were recruited through the Depersonalization Research Unit at King's College London from among those who had previously expressed a willingness to participate in research; a post advertising these studies (in-person and online) on the UK DDD charity website (https://www.unrealuk.org/); social media channels; relevant email lists; and thedepersonalisationclinic.com. Healthy, age-matched controls were recruited through advertisements, newsletters, and social media. Interested participants were given a detailed information sheet before taking part in a structured telephone screening interview to assess eligibility. All eligible participants provided informed consent in accordance with the Declaration of Helsinki and Goldsmiths, University of London ethical approval and were compensated £40 for completion of both phases of the larger study measuring bodily awareness in DDD, which included the measures examined here (see pre-registrations on OSF)

Patients and controls were included if they met the following criteria: aged 18-70; no previous or current head injury; no severe drug or alcohol use; no neurological disorder; and no severe physical impairment affecting motor performance. DDD patients were required to meet DSM-5 diagnostic criteria (American Psychiatric Association, 2013) for current DDD including: having persistent (either chronic or recurrent) episodes of depersonalization and derealization; being aware that their symptoms are a subjective experience; the symptoms cause distress and/or impairment to their functioning; and the symptoms are not better explained by another disorder or substance use. In addition, DDD patients were also required to have no self-reported comorbid current diagnosis of schizophrenia, other psychotic disorder, or PTSD. Control participants were required to not meet DSM-5 criteria for DDD and have no other self-reported current psychiatric diagnoses. These criteria were assessed as part of a structured telephone screening interview. To take part in the online study, participants could be residing anywhere worldwide whereas to take part in the in-person study, participants were required to be currently living in London or with access to the city of London. Based on this screening process, five individuals coming forward with DDD either not meet the DSM-5 diagnostic criteria (n = 1) or had conflicting comorbidities including self-reported diagnoses of PTSD (n = 2), visual snow disorder (n = 1), or DID instead (n = 1).

This study was part of two larger studies on bodily awareness in DDD, which each included planned sample sizes of 30 DDD patients and 30 controls on the basis of an *a priori* power analysis (see preregistrations on OSF). 57 patients and 39 controls consented to participate, but 2 patients and 3 controls dropped out post-baseline completion and therefore their data were excluded from these analyses. The final sample for the present study included 55 DDD patients and 36 controls, which allowed us to detect group differences corresponding to Cohen's $d \geq .61$ (two-tailed, $\alpha = .05$, power = .80; conducted using G*Power 3.1; Faul et al., 2009) based on a t-test sensitivity analysis.

2.3. Measures

The Cambridge Depersonalization Scale (CDS; Sierra and Berrios, 2000) is a 29-item self-report measure of depersonalization and derealization experiences. Respondents rate the frequency (0 ["never"] - 4 ["all the time"]) and duration (1 ["few seconds"] - 6 ["more than a week"]) of different experiences in the preceding six months. If 0 ("never") is endorsed for frequency, a score of 0 is also inferred for duration. As the original study from which these self-reports are drawn concerned week-to-week changes in symptoms, respondents completed the measure with reference to their experiences in the preceding week. Frequency and duration scores are summed with a total scoring range of 0-290 (Cronbach's $\alpha = 0.96$). The cut-off score for a clinical diagnosis of DDD in 80% of cases is 70 (Sierra and Berrios, 2000). Scores were also calculated for four subscales: emotional numbing (CDS-EN, 6 items; $\alpha =$ 0.86), anomalous body experience (CDS-ABE, 9 items; $\alpha = 0.91$), anomalous subjective recall (CDS-ASR, 5 items; $\alpha = 0.82$), and alienation from surroundings (CDS-AfS, 4 items; $\alpha = 0.91$; Sierra et al., 2005).

The Brief Suggestibility Scale (BSS; Wieder and Terhune, 2019) is a computerized behavioural scale used to measure non-hypnotic direct verbal suggestibility. This scale has been shown to moderately correlate with a standardized measure of hypnotic suggestibility (Wieder and Terhune, 2019). Respondents are aurally presented with six verbal suggestions for arm heaviness, a dream, hands moving together, an inability to open eyes, arm rigidity, and a music hallucination followed by simple behavioural tests. Respondents subsequently rate the extent to which they had responded to each suggestion according to suggestion-specific behavioural descriptions (e.g. "when you were told to hold out your hand and feel it becoming heavy, did your hand lower at all?") using a continuous visual analogue scale from 0 (e.g. "My hand did not lower at all") to 1 (e.g. "My hand lowered all the way down") for each verbal suggestion followed by a 6-point Likert-scale rating of perceived involuntariness of each response (0 = "did not experience at all"; 1 [voluntary] to 5 [involuntary-automatic]; Bowers, 1981), in order to capture the classic suggestion effect (Weitzenhoffer, 1978) and correct for compliant responses (Bowers et al., 1988). Both the behavioural and involuntariness measures (6-item means) displayed good internal consistency ($\alpha s = 0.72$, 0.72, respectively). Scores were corrected for compliance by computing the mean of z-transformed (to account for the fact that the two measures are on different scales) behavioural and involuntariness scores (BSS-C; Wieder and Terhune, 2019), which leads to voluntary responses receiving lower scores.

The Five Facet Mindfulness Questionnaire (FFMQ; Baer et al., 2006) is a 39-item scale measuring five dimensions of mindfulness: Observing, Describing, Acting with Awareness, Non-Judging, and Non-Reactivity. Items are rated on a Likert scale of 1 ("never or very rarely true") to 5 ("very often or always true"). As is the case with the CDS, respondents completed this scale with reference to the preceding week. Total scores range from 39 to 195, with higher scores reflecting increased mindfulness, and subscale scores ranging from 8 to 40, or 7 to 35 (Non-reactivity). We were primarily interested in the Acting with Awareness subscale because of the phenomenological similarity with involuntary

responses to suggestions; a representative item includes "It seems I am 'running on automatic' without much awareness of what I'm doing" (reverse-scored). The FFMQ displayed high internal consistency overall ($\alpha=0.92$) and for each subscale: Observing (FFMQ-O, 8 items; $\alpha=0.81$), Describing (FFMQ-D, 8 items; $\alpha=0.87$), Acting with Awareness (FFMQ-AA, 8 items; $\alpha=0.92$), Non-Judging (FFMQ-NJ, 8 items; $\alpha=0.94$), and Non-Reactivity (FFMO-NR, 7 items; $\alpha=0.82$).

The *Vividness of Visual Imagery Questionnaire* (VVIQ; Marks, 1973) is a 16-item scale measuring the intensity of imagined visual scenes. The items comprise four groups involving a specific scenario (e.g., "Think of the front of a shop which you often go to. Consider the picture that comes before your mind's eye"), in response to which participants rate the vividness of specific details within each scenario using a five-point Likert scale (1: "perfectly clear and vivid as normal vision" to 5: "no image at all, you only "know" that you are thinking of the object") with scores ranging from 16 to 80. This scale displayed high internal consistency ($\alpha = 0.94$).

The Generalized Anxiety Disorder - 7 (GAD-7; Spitzer et al., 2006b) is a brief self-report scale of generalized anxiety. The 7 items ask about symptoms over the last two weeks and are rated from 0 ("not at all") to 3 ("nearly every day") with total scores ranging from 0-21. The cut-off points for mild, moderate, and severe anxiety are 5, 10, and 15, respectively. ⁵¹ A score of 10 or greater acts as the single screening cut-off point with a sensitivity of 89% and a specificity of 82% for GAD (Spitzer et al., 2006b). This scale displayed strong internal consistency ($\alpha = .91$).

2.4. Procedure

After a telephone interview and screening to ensure eligibility, and providing informed consent, the BSS, VVIQ and GAD-7 were administered to all participants online via Qualtrics (www.qualtrics.com) as part of a baseline battery of measures. Participants in the online study were then sent the CDS and FFMQ via Qualtrics and asked to complete them prior to their first online behavioural session of the larger study whereas participants in the in-person study completed the CDS and FFMQ during their first in-person session of the larger study. A debrief was provided to all participants after completion of the study.

2.5. Statistical analyses

All data were analysed using R (Version 4.1.0; R Core Team, 2021). There were no missing data for the in-person participants and in the case of missing data at Time 1 for the online participants, expectation maximisation was used to estimate any missing data as part of the larger study. There were no missing data for the VVIQ, BSS-C or GAD-7 at baseline, or for the FFMQ at Time 1, and missing data for the CDS at Time 1 was found for 1.5 to 5.9% of cases. Little's MCAR test was non-significant, χ^2 (552) = .00, p = 1.00, and therefore we assume the data were missing completely at random. The online and in-person subsamples did not significantly differ on any included measures except for anxiety (GAD-7). In the DDD group, anxiety scores were higher in the online subsample than in the in-person subsample (g = .83, p = .002). This is plausibly attributable to the differential time periods during which the in-person and online subsamples, i.e., prior to, and during the COVID-19 pandemic, respectively, given elevated levels of anxiety during the latter period (Kwong et al., 2021; Acenowr and Coles, 2021). The data were normally distributed, as evaluated with QQ plots and Shapiro-Wilk tests, with assumptions of homogeneity of variance met on all measures except for the CDS. One patient was identified as an outlier (M \pm 2.5 SDs) on the CDS; their score was winsorized to allow for inclusion in the final analyses. The two groups were compared on demographics and psychometric measures using between-groups Welch ANOVAs (DDD vs. controls), with Hedges' g as a measure of effect size, and Chi-squared tests. A complementary Bayesian t-test (BF₁₀, default Cauchy prior = .707) was also conducted with BSS-C scores.

Next, we performed two moderation analyses on BSS-C scores with Group as a predictor and, alternately, CDS scores and FFMQ-AA subscale scores as moderators. Pearson correlations were computed to assess associations between mindfulness (FFMQ) and suggestibility (BSS-C) in each group separately and the collapsed total sample. Exploratory analyses investigated associations between CDS and FFMQ subscales, VVIQ, GAD-7 and BSS-C scores. All analyses were two-tailed ($\alpha < .05$) except the exploratory correlational analyses which used a lower threshold for significance ($\alpha < .01$).

3. Results

3.1. Patient and control demographics

As can be seen in Table 1, patients with DDD and controls were relatively well matched on the demographic variables, with a weak trend toward lower education in the former group. Two DDD (4%) patients scored below the recommended clinical cutoff of 70 on the CDS (Sierra and Berrios, 2000), with the remainder of patients scoring above this threshold. By contrast, only two participants in the control group (6%) scored above this threshold. In turn, patients with DDD and controls significantly differed on CDS scores (Table 1 and Fig. 1).

3.2. Responsiveness to suggestions

As can be seen in Table 1 and Fig. 1, patients with DDD and controls did not significantly differ on suggestibility (BSS-C), with a small effect size reflecting numerically lower suggestibility in patients (g < 0.26). A complementary Bayesian t-test using a default prior yielded moderate evidence in favour of the null hypothesis, BF $_{10} < .11$. This suggests that DDD patients and healthy controls were relatively comparable in direct verbal suggestibility, but the results are insensitive with regard to whether patients were lower in suggestibility than controls. This result is at odds with the prediction that DDD patients would be more responsive

Table 1
Demographic characteristics and research variables in patients with DDD and controls.

Variable	DDD (<i>n</i> = 55)% (<i>n</i>)	Control (<i>n</i> = 36)% (<i>n</i>)	$\chi 2$	p	Φ
Education (%	62	81	2.76	.096	.17
university)	(34)	(29)			
Employment (%	56	47	0.41	.52	.07
employed)	(31)	(17)			
Gender (% female)	65	75	0.54	.46	.08
	(36)	(27)			
Location (% in UK)	76	78	< 0.01	1.00	.00
	(42)	(28)			
	M (SD)	M (SD)	F (df)	p	g
Age	34.9	32.5	0.87	.36	0.19
	(13.2)	(11.3)	(1,		
			82.5)		
CDS	149	30.2	309.00	<.001	3.27
	(43.3)	(20.3)	(1,		
			82.1)		
BSS-C	-0.19	0.29	1.38	.24	0.26
	(1.8)	(2.0)	(1,		
			69.6)		
FFMQ	105	131	42.20	<.001	1.38
	(19.3)	(17.6)	(1,		
			79.8)		
VVIQ	43.8	52.4	9.86	.002	0.63
	(14.6)	(11.2)	(1,		
			86.7)		
GAD-7	10.7	4.03	54.3	<.001	1.39
	(5.60)	(3.05)	(1,		
			86.6)		

Notes. DDD = depersonalization-derealization disorder; CDS = Cambridge Depersonalization Scale; BSS-C = Brief Suggestibility Scale-Composite; FFMQ = Five Facet Mindfulness Questionnaire; VVIQ = Vividness of Visual Imagery Questionnaire.

to direct verbal suggestions.

3.3. Responsiveness to suggestion and CDS severity

One interpretation of the lack of a robust difference in suggestibility between patients and controls is that such a Group effect is moderated by depersonalization-derealization symptomatology, that is, atypical suggestibility is specific to patients with a more severe symptom profile. We evaluated this possibility by assessing whether CDS scores would moderate the association between Group and suggestibility (BSS-C). The overall model was non-significant, F(3, 87) = 1.52, p = .21, with nonsignificant Group x CDS interaction, b = .01, t(87) = 0.82, p = .42, and CDS effects, b = -.00, t(87) = -.21, p = .83, although there was a weak trend toward a Group effect, b = -2.11, t(87) = -1.97, p = .051, with patients with DDD displaying marginally lower BSS-C scores. Although this analysis suggests that the association between depersonalization-derealization symptoms and suggestibility did not differ between groups, Pearson correlation analyses revealed a suggestive effect in patients (see Fig. 2). In the total collapsed sample, the association between CDS and BSS-C scores was near-zero, r(89) = -.02, p =.83 [95% CI: -.23, .18], and this held in the controls, r(34) = -.03 [95% CI: -.36, .301. By contrast, in the patients, there was a weak trend towards a positive correlation, r(53) = .25 [95% CI: -.03, .48], though these two group correlations did not significantly differ, z = 1.28, p =.20. Taken together, these results provide preliminary evidence that responsiveness to verbal suggestions scales with symptom severity in patients with DDD.

3.4. Responsiveness to suggestion and mindfulness

Our second moderation analysis tested the prediction that suggestibility would negatively relate to mindfulness (FFMQ-AA subscale) and that this effect would be more pronounced among patients. The overall model was non-significant, F(3, 87) = .63, p = .60, with weak nonsignificant effects for Group, b = -1.28, t(87) = -.71, p = .48, Acting with awareness, b = -.04, t(87) = -.62, p = .54, and their interaction, b = .54.03, t(87) = .37, p = .71. Correlation analyses between FFMQ-AA and BSS-C scores revealed near-zero associations in the total sample, r(89) =.01, p = .90 [95% CI = -.19, .22], with similar effects in patients, r(53) =-.04, p = .76 [95% CI = -.30, .23], and controls, r(34) = -.10, p = .56[95% CI = -.41, .24]. Similarly, correlations between total FFMQ and BSS-C scores, did not achieve significance in the total sample, r(89) =-.07, p = .50 [95% CI: -.27, .14], or controls, r(34) = -.04, p = .81 [95% CI: -.37, .29], although there was a trend toward a negative correlation in patients, r(53) = -.26, p = .056 [95% CI: -.49, .01]. The latter two effects did not significantly differ, z = -1.01, p = .31. Collectively, these results suggest that those DDD patients who were more suggestible were also less mindful, although this association did not differ from the corresponding effect in controls.

3.5. Exploratory analyses

Exploratory analyses investigated associations between the various research measures in the full sample and in patients and controls separately (Fig. 3). Suggestibility and vividness of visual imagery (VVIQ) were significantly positively correlated in the total sample, r(89) = .28, p = .008 [95% CI = .08, .46], with a similar trend-level effect in controls, r(34) = .34, p = .043 [95% CI = .01, .60], but a weaker, non-significant effect in patients, r(53) = .21, p = .12 [95% CI = -.06, .45]. There was a trend-level effect in patients involving the CDS-ABE subscale, implying that those with more severe anomalous bodily experience scores were also more responsive to suggestions, r(53) = .34, p = .011 [95% CI = .08, .55]; this effect was near-zero and non-significant in the total sample, r(89) = .04, p = .71 [95% CI = -.17, .24], and in controls, r(34) = .00, p = .98 [95% CI = -.32, .33] (group correlation difference: z = 1.57, p = .12). The other CDS subscales (CDS-EN, CDS-ASR, CDS-AfS) revealed non-

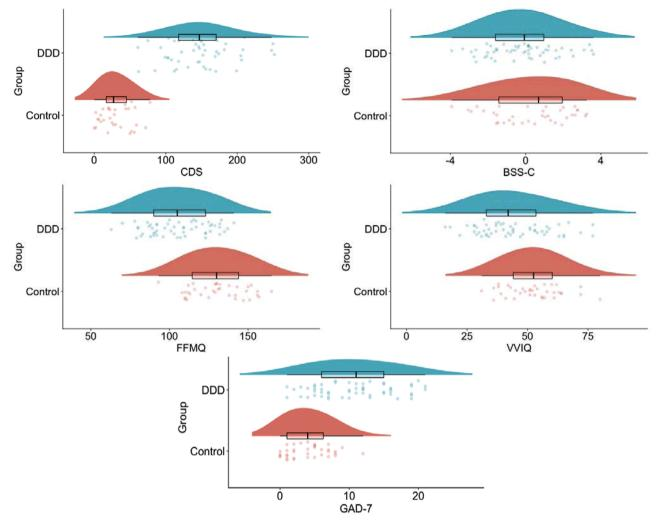


Fig. 1. Research variables as a function of group (DDD: n = 55; Control: n = 36). Notes. DDD = depersonalization-derealization disorder; CDS = Cambridge Depersonalization Scale; BSS-C = Brief Suggestibility Scale-Composite; FFMQ = Five Facet Mindfulness Questionnaire; VVIQ = Vividness of Visual Imagery Questionnaire; GAD-7 = Generalized Anxiety Disorder -7.

significant results in all cases (see Fig. 3). A non-significant association between anxiety (GAD-7) and BSS-C scores was found in the total sample, r(89) = .08, p = .47 [95% CI: -.13, .28], and in controls alone, r(34) = -.06, p = .74 [95% CI: -.38, .28]. By contrast, in patients, there was trend-level positive correlation, r(53) = .29, p = .03 [95% CI: .03, .52], suggesting that those patients with more severe anxiety were also more responsive to suggestions, although these two group correlations did not significantly differ, z = -1.61, p = .11. Separate analyses of the two aspects of the BSS-C, behavioural and involuntariness, revealed nonsignificant results in all cases, r range: -0.07 - 0.26, all ps > .06, indicating that DDD patients were not characterized by significantly higher scores on either scale of the BSS. Finally, exploratory analyses between suggestibility and mindfulness subscales revealed nonsignificant results in all cases. Beyond this, as seen Fig. 3, the CDS and FFMQ, both total and subscales, are reliably negatively correlated in the total sample. This is most notable for the FFMQ-AA subscale with the CDS-ASR subscale, which is reliably negative in the total sample, as well as in patients and controls separately.

4. Discussion

On the basis of previous research highlighting elevated hypnotic suggestibility as a characteristic of dissociative psychopathology (Wieder et al., 2022; Mertens and Vermetten, 2018), this study

investigated whether DDD is similarly characterized by aberrant responsiveness to direct verbal suggestions. The analyses revealed that DDD patients and demographically matched controls did not significantly differ with regard to suggestibility with Bayesian evidence for the null hypothesis that patients were not higher in suggestibility than controls. However, there were weak trends for responsiveness to suggestions to be associated with severity of depersonalization-derealization symptoms, particularly anomalous bodily experiences. In accordance with reports of attenuated mindfulness in high dissociation (Michal et al., 2007; Nestler et al., 2015) patients with DDD also displayed lower mindfulness (FFMQ) than controls. These results indicate that DDD is not characterized by elevated direct verbal suggestibility and provide further insights into the aetiology and mechanisms of this condition and its status within the taxonomy of the dissociative disorders.

These results stand in stark contrast with the prediction that DDD patients, like those with other dissociative disorders, would be more responsive to direct verbal suggestions. However, the results do align with the possibility that elevated suggestibility is specifically linked to compartmentalization, and not detachment, symptoms and is not seen in anxiety disorders (Spinhoven et al., 1991). Within the diagnosis of DDD, there is diverse symptomatology that overlaps with both anxiety and other dissociative disorders (Lyssenko et al., 2018; Soffer-Dudek, 2014; Wells and Matthews, 1994; Hunter et al., 2003, 2014). In particular,

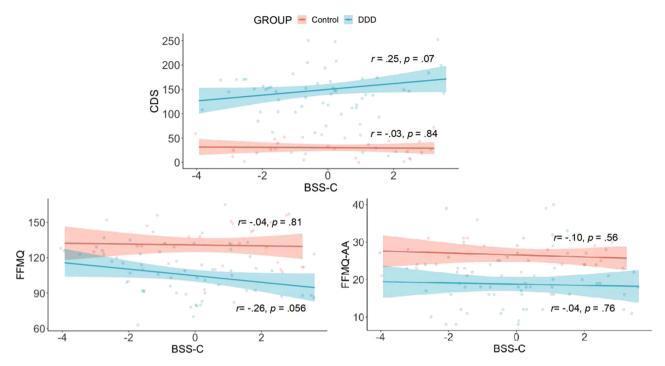


Fig. 2. Correlations between suggestibility, depersonalization, and mindfulness (DDD: n = 55; control: n = 36). Notes. DDD = depersonalization-derealization disorder; CDS = Cambridge Depersonalization Scale; BSS-C = Brief Suggestibility Scale-Composite; FFMQ = Five Facet Mindfulness Questionnaire; FFMQ-AA = Five Facet Mindfulness Questionnaire - Acting with Awareness

most dissociative disorders such as dissociative amnesia and dissociative identity disorder are typified by compartmentalization symptoms including behavioural or emotional dysregulations, memory or identity disturbances, or functional neurological symptoms (Spitzer et al., 2006a). By contrast, DDD is primarily characterized by detachment from one's body, mental states, or sense of self (depersonalization) and/or from one's surroundings (derealization; Hunter et al., 2014). Recent work examining heterogeneity in DDD (Millman et al., 2021) yielded evidence for five distinct classes of DDD patients: three comprising subtypes based on severity (Low severity, Moderate severity, High severity), and two subtypes differing on detachment and compartmentalization (High depersonalization, High dissociation) symptomatology (Holmes et al., 2005; Brown, 2006). Accordingly, one interpretation of the present results is that elevated suggestibility is specific to a high dissociation (compartmentalization) subtype that possesses a more similar symptom profile to other dissociative disorders, or a high severity subtype, that also includes more severe anxiety, given the current trend towards more severe depersonalization-derealization symptoms as well as anxiety symptoms being associated with heightened suggestibility. It is also important to note that the null result seen within this study may be specific to DDD and not necessarily reflective of a null association between depersonalization/derealization symptoms and suggestibility more broadly.

Another route for interpreting the apparent discrepancy between these results and evidence for elevated suggestibility in the dissociative disorders (Wieder et al., 2021) is the relationship between DDD and trauma. Whilst trauma is a primary antecedent of the dissociative disorders (Vonderlin et al., 2018), precipitating factors for DDD are more varied and include substance use, depression, and panic (Baker et al., 2003; Millman et al., 2021; Simeon et al., 2003) with lower prevalence rates of self-reported childhood trauma (Baker et al., 2003; Lotfinia et al., 2020; Bryant et al., 2001). Further, it has been suggested that depersonalization and derealization may stem from overwhelming anxiety, which is not necessarily traumatic (Soffer-Dudek, 2014; Buchnik-Daniely et al., 2021). Accordingly, insofar as elevated direct verbal suggestibility is observed in dissociative, trauma and stressor-related

disorders, such as PTSD (Wieder et al., 2022; Bell et al., 2011; Dell, 2017; Terhune and Cardeña, 2015; Bryant et al., 2001; Spiegel et al., 1988) and hypnotic suggestibility has been repeatedly shown to positively covary with posttraumatic symptoms (DuHamel et al., 2002; Keuroghlian et al., 2010; Yard et al., 2008), elevated suggestibility is potentially specific to those suffering from trauma-related dissociative symptoms (Putnam et al., 1995). At present, this interpretation is not discriminable from the view that elevated suggestibility is specific to compartmentalization symptomatology.

Previous research has demonstrated negative associations between mindfulness or metacognition and suggestibility (Grover et al., 2018; Lush et al., 2016; Semmens-Wheeler and Dienes, 2012; Terhune and Hedman, 2017) implying that responsiveness to suggestion is supported by, or related to, aberrant metacognition pertaining to one's intentions and the factors influencing their sense of agency (Kirsch and Lynn, 1998; Dienes and Perner, 2007). Similarly, preliminary research points to attenuated mindfulness in highly dissociative individuals (Pick et al., 2020; Butler et al., 2019; Michal et al., 2007; Nestler et al., 2015) and to attenuated intention awareness in germane populations (Jungilligens et al., 2019; Baek et al., 2017). On the basis of this research, we examined whether suggestibility in DDD patients would be associated with, or moderated by, levels of mindfulness. In preliminary support of the former prediction, we observed a borderline significant negative correlation in patients, but not in controls or the total sample. This points to a potential role of lower mindfulness or poorer metacognition supporting greater responsiveness to suggestion in DDD patients that warrants greater attention in this population and in dissociative psychopathology more broadly.

The observation of no difference in suggestibility between our sample of DDD patients and controls is potentially attributable to our observation of attenuated mindfulness and imagery in the DDD sample. Lower mindfulness in DDD patients, as observed here and suggested elsewhere (Nestler et al., 2015), paired with elevated depersonalization-derealization symptoms, may be linked to reduced interoceptive awareness, an overall awareness and understanding of the body (Buledo, 2015). It is possible that a certain level of awareness of the

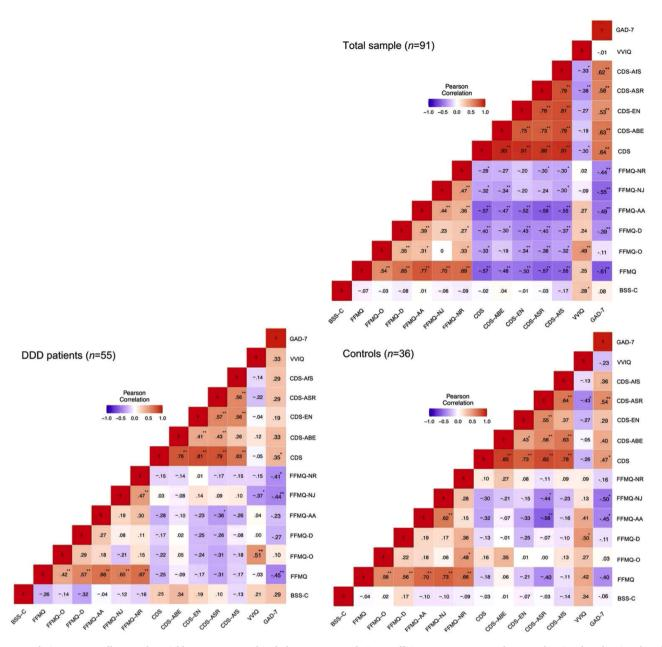


Fig. 3. Correlations among all research variables. Data reported include Pearson correlation coefficients. Notes. DDD = depersonalization-derealization disorder; BSS-C = Brief Suggestibility Scale-Composite; FFMQ-O = Five Facet Mindfulness Questionnaire - Observing; FFMQ-D = Five Facet Mindfulness Questionnaire - Describing; FFMQ-AA = Five Facet Mindfulness Questionnaire - Acting with Awareness; FFMQ-NJ = Five Facet Mindfulness Questionnaire - Non-judging; FFMQ-NR = Five Facet Mindfulness Questionnaire - Non-reacting; CDS-ABE = Cambridge Depersonalization Scale - Anomalous bodily experience; CDS-EN = Cambridge Depersonalization Scale - Emotional numbing; CDS-ASR = Cambridge Depersonalization Scale - Anomalous subjective recall; CDS-AFS = Cambridge Depersonalization Scale - Alienation from surroundings; VVIQ = Vividness of Visual Imagery Questionnaire; GAD-7 = Generalized Anxiety Disorder - 7. *p < .01; **p < .001.

internal state of the body is necessary to experience suggested changes in behaviour and perception (Diolaiuti et al., 2019) and a range of research points towards underactivity in brain areas associated with interoception in DDD (Phillips et al., 2001; Sierra and David, 2011; Seth, 2013; Schulz, 2016). Similarly, this study replicates previous results (Lambert et al., 2001) suggesting that DDD patients display impairments in imagery compared to controls, particularly regarding self-related imagery. Further previous findings revealed that responsiveness to suggestion does not reliably correlate with imagery, and the two seem to recruit distinct neurocognitive mechanisms (Terhune and Oakley, 2020). However, there is some evidence that individuals with poor imagery are less responsive to suggestion, hinting that some imagery capacity may be necessary, but not sufficient, to respond to suggestions (Terhune and Oakley, 2020; Sheehan and Robertson, 1996). Along these

lines, we observed a significant positive correlation between suggestibility and vividness of visual imagery in the total sample, with a trend-level effect in controls but not in patients. This potentially aligns with previous research demonstrating evidence for a low dissociative, highly suggestible subtype in the general population that has superior visual imagery (Terhune et al., 2011). Taken together, these results suggest that aberrant interoceptive awareness and imagery in DDD may help to explain the absence of elevated suggestibility in this population.

These results have potential implications for therapeutic interventions in DDD. Insofar as suggestibility predicts treatment outcome with suggestion-based therapies (e.g., hypnotherapy; Montgomery et al., 2011; Milling et al., 2021), the present results imply that these techniques are unlikely to be efficacious in this population. By contrast, given that we observed that DDD patients were characterized by reduced

mindfulness, and mindfulness, particularly acting with awareness, tended to be negatively correlated with depersonalization-derealization symptoms, mindfulness-based treatments are probably a better target than suggestion-based treatments in DDD. Previous research has recommended training in mindfulness techniques as a potential therapeutic approach for DDD (Nestler et al., 2015), with indications that mindfulness exercises, specifically mindful breathing, can immediately reduce present state depersonalization in patients with DDD (d=.65; Michal et al., 2013).

Although these results should be interpreted with caution, they align with previous research showing that atypical suggestibility is specific to dissociative and germane disorders characterized by compartmentalization symptomatology (Brown, 2006), such as dissociative identity disorder (Dale et al., 2009) and is positively related to functional and/or dissociative symptoms in functional neurological disorder (Roelofs et al., 2002; Moene et al., 2001). These results shed new light on the relationship between responsiveness to suggestion and dissociative psychopathology but should be considered in the context of multiple limitations. As the suggestibility assessment was online and unsupervised, we were unable to corroborate whether participants were complying with the experimental protocol, although use of this suggestibility scale has previously been shown to correlate with dissociative tendencies in a non-clinical sample (Wieder and Terhune, 2019). It is also possible that patients perceived the suggestibility assessment to index imagination and thus inferred that the procedure aimed to evaluate whether they were imagining their own symptoms (Brown, 2006). Accordingly, it may be valuable to measure suggestibility in DDD in a manner that doesn't overtly reference imagination. Further, one notable confound of standardized suggestibility scales is that they include suggestions for dissociative and functional symptoms (i.e., amnesia, hallucinations, etc.) and it has been shown, for example, that FND patients are hyperresponsive to suggestions that modulate their symptoms (Wieder et al., 2022). This suggests the possibility that elevated suggestibility in the dissociative disorders and FND is artefactual of the suggestion content of these scales. In turn, it will be imperative for future research on elevated suggestibility in dissociative psychopathology to include suggestions targeting non-dissociative, non-functional experience and symptoms (e.g., elevated positive affect). Conversely, it remains unexplored whether DDD patients would be more responsive to suggestions for the modulation of their detachment symptoms. If so, this may prove valuable in aiding the diagnosis of DDD as suggestive symptom induction is widely used to aid the diagnosis of FND (Popkirov et al., 2020; Gras et al., 2021). Another important consideration is the reason for particularly low prevalence rates of trauma in DDD specific samples. It is possible that this is due to a bias of referral pathways within clinical services: if patients report trauma, they will be referred to trauma focused services, leaving DDD specialist services and the research samples drawn from these predominantly seeing patients for whom these trauma referral pathways were not open. Beyond this, a further limitation is that we did not formally assess the presence of other dissociative disorders, such as dissociative amnesia or DDNOS. It is important that symptom overlap between DDD and other dissociative disorders as well as dissociative disorder comorbidities are considered in future research examining responsiveness to suggestion in DDD. Further, including a range of dissociative disorder samples in future research exploring this question would help to better parse out the differences among dissociative disorders in relation to suggestibility. Lastly, studies exploring the links between dissociation and suggestibility often use the Dissociative Experiences Scale (DES; Carlson and Putnam, 1993). Since DDD may manifest as experiences of detachment and less so of compartmentalization, the CDS, as used in this study, is a valuable measure of this condition and the specific types of dissociation that DDD patients experience. However, future research on DDD and suggestibility should also include the DES to assess broader dissociative symptomatology and its relationship to suggestibility in DDD. Including this measure, along with the CDS, would also help to differentiate ostensible subtypes present within the DDD population (Millman et al., 2021) and to evaluate our hypothesis that elevated suggestibility is specific to DDD patients experiencing compartmentalization symptoms. This and previous work (Millman et al., 2021) suggests that DDD may not be best placed within the rubric of dissociative disorders and might be considered a distinct psychopathological syndrome.

Role of funding source

This research did not receive any specific grant from funding agencies in the public, commercial, or not-for-profit sectors.

Data availability statement

Data is fully available on OSF (https://osf.io/9pwzn/).

CRediT authorship contribution statement

L.S. Merritt Millman: Conceptualization, Methodology, Investigation, Formal analysis, Writing – original draft. **Elaine C.M. Hunter:** Supervision, Writing – review & editing. **Anthony S. David:** Writing – review & editing. **Guido Orgs:** Project administration, Supervision, Writing – review & editing. **Devin B. Terhune:** Conceptualization, Methodology, Supervision, Visualization, Writing – review & editing.

Declaration of Competing Interest

All authors declare that they have no conflicts of interest.

Acknowledgments

This research is supported by a Departmental PhD Bursary held by L. S. Merritt Millman within the Department of Psychology at Goldsmiths, University of London. The Department of Psychology had no role in the study design, collection, analysis or interpretation of the data, writing the manuscript, or the decision to submit the paper for publication. Devin B. Terhune was supported by Bial Foundation bursary 70/16.

References

Acenowr, C.P., Coles, M.E., 2021. OCD during COVID-19: understanding clinical and non-clinical anxiety in the community. Psychiatry Res. 300, 113910.

American Psychiatric Association. Diagnostic and statistical manual of mental disorders (5th ed.). 2013.

Baek, K., Donamayor, N., Morris, L.S., Strelchuk, D., Mitchell, S., Mikheenko, Y., Voon, V., 2017. Impaired awareness of motor intention in functional neurological disorder: Implications for voluntary and functional movement. Psychol. Med. 47 (9), 1624–1636.

Baer, R.A., Smith, G.T., Hopkins, J., Krietemeyer, J., Toney, L., 2006. Using self-report. Assessment methods to explore facets of mindfulness. Assessment 13 (1), 27–45.

Baker, D., Hunter, E.C.H., Lawrence, E., Medford, N., Patel, M., Senior, P., Sierra, M., Lambert, M.V., Phillips, M.L., David, AS., 2003. Depersonalization disorder: clinical features of 204 cases. Br. J. Psychiatry 182 (5), 428–433.

Bell, V., Oakley, D.A., Halligan, P.W., Deeley, Q., 2011. Dissociation in hysteria and hypnosis: evidence from cognitive neuroscience. J. Neurol. Neurosurg. Psychiatry 82 (3), 332–339.

Bowers, P., Laurence, J.R., Hart, D., 1988. The experience of hypnotic suggestions. Int. J. Clin. Exp. Hypn. 36 (4), 336–349.

Bowers, K.S., 1981. Do the stanford scales tap the "classic suggestion effect? Int. J. Clin. Exp. Hypn. 29 (1), 42–53.

Brown, R.J., 2006. Different types of "dissociation" have different psychological mechanisms. J. Trauma Dissociation 7 (4), 7–28.

Bryant, R.A., Guthrie, R.M., Moulds, M.L., 2001. Hypnotizability in acute stress disorder. Am. J. Psychiatry 158 (4), 600–604.

Buchnik-Daniely, Y., Vannikov-Lugassi, M., Shalev, H., Soffer-Dudek, N., 2021. The path to dissociative experiences: a direct comparison of different etiological models. Clin. Psychol. Psychother. 28 (5), 1091–1102. https://doi.org/10.1002/cpp.2559.

Buledo, N., 2015. Interoception: a measure of embodiment or attention? Int. Body Psychother. J. Art Sci. Somat. Prax. 14, 65–79, 2015.

Butler, C., Dorahy, M.J., Middleton, W., 2019. The Detachment and Compartmentalization Inventory (DCI): an assessment tool for two potentially distinct forms of dissociation. J. Trauma Dissociation 20 (5), 526–547. L.S.M. Millman et al. Psychiatry Research 315 (2022) 114730

Butler, L.D., Duran, R.E., Jasiukaitis, P., Koopman, C., Spiegel, D., 1996. Hypnotizability and traumatic experience: a diathesis-stress model of dissociative symptomatology. Am. J. Psychiatry 153 (7 Suppl), 42–63.

- Cardeña, E., 1994. The domain of dissociation. In: Lynn, S.J., Rhue, J.W. (Eds.), Dissociation: Clinical and Theoretical Perspectives. The Guilford Press, pp. 15–31.
- Carlson, E.B., Putnam, F.W., 1993. An update on the Dissociative experiences scale. Dissociation Prog. Dissociative Disord. 6 (1), 16–27.
- Dale, K.Y., Berg, R., Elden, A., Ødegård, A., Holte, A., 2009. Testing the diagnosis of dissociative identity disorder through measures of dissociation, absorption, hypnotizability and PTSD: a Norwegian pilot study. J. Trauma Dissociation 10 (1), 102–112.
- Dell, P.F., 2019. Reconsidering the autohypnotic model of the dissociative disorders. J. Trauma Dissociation 20 (1), 48–78.
- Dell, P.F., 2017. Is high hypnotizability a necessary diathesis for pathological dissociation? J. Trauma Dissociation 18 (1), 58–87.
- Dienes, Z., Perner, J., 2007. Executive control without conscious awareness: the cold control theory of hypnosis. In: Jamieson, G.A. (Ed.), Hypnosis and Conscious States: The Cognitive Neuroscience Perspective. Oxford University Press, Oxford, UK, pp. 293–314.
- Diolaiuti, F., Huber, A., Ciaramella, A., Santarcangelo, E.L., Sebastiani, L., 2019. Hypnotisability-related interoceptive awareness and inhibitory/activating emotional traits. Arch. Ital. Biol. 157 (4), 111–119. Dec 1.
- DuHamel, K.N., Difede, J., Foley, F., Greenleaf, M., 2002. Hypnotizability and trauma symptoms after burn injury. Int. J. Clin. Exp. Hypn. 50 (1), 33–50.
- Ellenberger, H.F., 1970. The Discovery of The Unconscious. Basic Books, New York. Faul, F., Erdfelder, E., Buchner, A., Lang, A.G., 2009. Statistical power analyses using G*Power 3.1: tests for correlation and regression analyses. Behav. Res. Methods 41 (4). 1149–1160.
- Frischholz, E.J., Braun, B.G., Lipman, L.S., Sachs, R., 1992. Suggested posthypnotic amnesia in psychiatric patients and normals. Am. J. Clin. Hypn. 57 (2), 110–121.
- Good, M.I., 1989. Substance-induced dissociative disorders and psychiatric nosology. J. Clin. Psychopharmacol. 9 (2), 88–93.
- Gras, A., Wardrope, A., Hirsch, E., et al., 2021. Use of suggestive seizure manipulation methods in the investigation of patients with possible psychogenic nonepileptic seizures-an international ILAE survey. Epilepsia Open 6 (3), 472–482. https://doi. org/10.1002/epi4.12521.
- Grover, M.P., Jensen, M.P., Patterson, D.R., Gertz, K.J., Day, M.A., 2018. The association between mindfulness and hypnotizability: clinical and theoretical implications. Am. J. Clin. Hypn. 61 (1), 4–17.
- Hilgard, E.R., 1986. Divided Consciousness: Multiple Controls in Human Thought and Action. Wiley, New York, NY (Rev. ed.).
- Holmes, E., Brown, R., Mansell, W., Fearon, R., Hunter, E., Frasquilho, F., Oakley, D., 2005. Are there two qualitatively distinct forms of dissociation? A review and some clinical implications. Clin. Psychol. Rev. 25 (1), 1–23.
- Hunter, E.C.M., Phillips, M.L., Chalder, T., Sierra, M., David, A.S., 2003. Depersonalization disorder: a cognitive-behavioural conceptualisation. Behav. Res. Ther. 41 (12), 1451–1467.
- Hunter, E.C.M., Salkovskis, P.M., David, A.S., 2014. Attributions, appraisals and attention for symptoms in depersonalization disorder. Behav. Res. Ther. 53, 20–29.
 Janet, P., 1889. L'automatisme Psychologique. Félix Alcan, Paris.
- Jungilligens, J., Wellmer, J., Schlegel, U., Kessler, H., Axmacher, N., Popkirov, S., 2019. Impaired emotional and behavioural awareness and control in patients with dissociative seizures. Psychol. Med. 50 (16), 2731–2739. https://doi.org/10.1017/ S0033291719002861.
- Keuroghlian, A.S., Butler, L.D., Neri, E., Spiegel, D., 2010. Hypnotizability, posttraumatic stress, and depressive symptoms in metastatic breast cancer. Int. J. Clin. Exp. Hypn. 58 (1), 39–52.
- Kirsch, I., Lynn, S.J., 1998. Social-cognitive alternatives to dissociation theories of hypnotic involuntariness. Rev. Gen. Psychol. 2 (1), 66–80.
- Kwong, A.S.F., Pearson, R.M., Adams, M.J., et al., 2021. Mental health before and during the COVID-19 pandemic in two longitudinal UK population cohort. Br. J. Psychiatry 218 (6), 334–343.
- Lambert, M.V., Senior, C., Phillips, M.L., Sierra, M., Hunter, E., David, A.S., 2001. Visual imagery and depersonalisation. Psychopathology 34 (5), 259–264.
- Lotfinia, S., Soorgi, Z., Mertens, Y., Daniels, J., 2020. Structural and functional brain alterations in psychiatric patients with dissociative experiences: A systematic review of magnetic resonance imaging studies. J. Psychiatr. Res. 128, 5–15.
- Lush, P., Caspar, E.A., Cleeremans, A., Haggard, P., Magalhaes De Saldanha de Gama, P. A., Dienes, Z., 2017. The power of suggestion: posthypnotically induced changes in the temporal binding of intentional action outcomes. Psychol. Sci. 28, 661–669.
- Lush, P., Naish, P., Dienes, Z., 2016. Metacognition of intentions in mindfulness and hypnosis. Neurosci. Conscious. 2016 (1), 1–10. https://doi.org/10.1093/nc/niw007.
- Lynn, S.J., Maxwell, R., Merckelbach, H., Lilienfeld, S.O., Kloet, D.V.H., Miskovic, V., 2019. Dissociation and its disorders: competing models, future directions, and a way forward. Clin. Psychol. Rev. 73, 101755.
- Lyssenko, L., Schmahl, C., Bockhacker, L., Vonderlin, R., Bohus, M., Kleindienst, N., 2018. Dissociation in psychiatric disorders: a meta-analysis of studies using the dissociative experiences scale. Am. J. Psychiatry 175 (1), 37–46.
- Madden, S.P., Einhorn, P.M., 2018. Cannabis-induced depersonalization-derealization disorder. Am. J. Psychiatry Resid. J. 13 (2), 3–6. https://doi.org/10.1176/appi.ajp-rj.2018.130202.
- Marks, D.F., 1973. Visual imagery differences in the recall of pictures. Br. J. Psychol. 64 (1), 17–24.
- Mertens, J.B.C., Vermetten, E., 2018. The value of hypnotizability in differentiating dissociative from psychotic disorders. Psychosis, Trauma and Dissociation. John Wiley & Sons, Ltd, pp. 223–239.

Michal, M., Beutel, M.E., Jordan, J., Zimmermann, M., Wolters, S., Heidenreich, T., 2007. Depersonalization, mindfulness, and childhood trauma. J. Nerv. Ment. Dis. 195 (8), 693–696.

- Michal, M., Koechel, A., Canterino, M., Adler, J., Reiner, I., et al., 2013. Depersonalization disorder: disconnection of cognitive evaluation from autonomic responses to emotional stimuli. PLoS One 8 (9), e74331.
- Michal, M., Adler, J., Wiltink, J., Reiner, I., Tschan, R., Wolfling, K., Weimert, S., Tuin, I., Subic-Wrana, C., Beutel, M.E., Zwerenz, R., 2016. A case series of 223 patients with depersonalization-derealization syndrome. BMC Psychiatry 16, 203.
- Milling, L.S., Valentine, K.E., LoStimolo, L.M., Nett, A.M., McCarley, H.S., 2021. Hypnosis and the alleviation of clinical pain: a comprehensive meta-analysis. Int. J. Clin. Exp. Hypn. 69 (3), 297–322.
- Millman, L.S.M., Hunter, E.C.M., Orgs, G., David, A.S., Terhune, D.B., 2021. Symptom variability in depersonalization-derealization disorder: a latent profile analysis. J. Clin. Psychol. 78 (4), 637–655. https://doi.org/10.1002/jclp.23241.
- Moene, F.C., Spinhoven, P., Hoogduin, C.A.L., Sandyck, P., Roelofs, K., 2001. Hypnotizability, dissociation and trauma in patients with a conversion disorder: an exploratory study. Clin. Psychol. Psychother. 8 (6), 400–410.
- Montgomery, G.H., Schnur, J.B., David, D., 2011. The impact of hypnotic suggestibility in clinical care settings. Int. J. Clin. Exp. Hypn. 59 (3), 294–309.
- Nestler, S., Sierra, M., Jay, E.L., David, A.S., 2015. Mindfulness and body awareness in depersonalization disorder. Mindfulness 6, 1282–1285.
- Pettinati, H.M., Kogan, L.G., Evans, F.J., Wade, J.H., Horne, R.L., Staats, J.M., 1990. Hypnotizability of psychiatric inpatients according to two different scales. Am. J. Psychiatry 147 (1), 69–75.
- Phillips, M.L., Medford, N., Senior, C., Bullmore, E.T., Suckling, J., Brammer, M.J., Andrew, C., Sierra, M., Williams, S.C.R., David, A.S., 2001. Depersonalization disorder: thinking without feeling. Psychiatry Res. Neuroimaging 108 (3), 145–160.
- Pick, S., Rojas-Aguiluz, M., Butler, M., Mulrenan, H., Nicholson, T.R., Goldstein, L.H., 2020. Dissociation and interoception in functional neurological disorder. Cogn. Neuropsychiatry 25 (4), 294–311.
- Polito, V., Barnier, A.J., Woody, E.Z., Connors, M., 2014. Measuring agency change across the domain of hypnosis. Psychol. Conscious. Theory Res. Pract. 1 (1), 3–19.
- Popkirov, S., Stone, J., Buchan, A.M., 2020. Functional neurological disorder: a common and treatable stroke mimic. Stroke 51, 1629–1635.
- Putnam, F.W., 1989. Pierre Janet and modern views of dissociation. J. Trauma Stress 2, 413–429.
- Putnam, F.W., Helmers, K., Horowitz, L.A., Trickett, P.K., 1995. Hypnotizability and dissociativity in sexually abused girls. Child Abuse Negl. 19 (5), 645–655. May.
- R Core Team, 2021. R: A Language and Environment For Statistical Computing. R. Foundation for Statistical Computing, Vienna, Austria. URL. https://www.R-project.org/.
- Roelofs, K., Hoogduin, K.A.L., Keijsers, G.P.J., Näring, G.W.B., Moene, F.C., Sandijck, P., 2002. Hypnotic susceptibility in patients with conversion disorder. J. Abnorm. Psychol. 111 (2), 390–395.
- Schulz, S.M., 2016. Neural correlates of heart-focused interoception: a functional magnetic resonance imaging meta-analysis. Philos. Trans. R. Soc. B Biol. Sci. 371 (1708), 1–15.
- Semmens-Wheeler, R., Dienes, Z., 2012. The contrasting role of higher order awareness in hypnosis and meditation. J. Mind-Body Regul. 2 (1), 43–57.
- Seth, A.K., 2013. Interoceptive inference, emotion, and the embodied self. Trends Cogn. Sci. 17 (11), 565–573.
- Sheehan, P.W., Robertson, R., 1996. Imagery and hypnosis: trends and patternings in effects. In: Kunzendorf, R.G., Spanos, N.P., Wallace, B. (Eds.), Hypnosis and Imagination. Amityville, NY: Baywood, pp. 1–17.
- Sierra, M., Baker, D., Medford, N., David, A.S., 2005. Unpacking the depersonalization syndrome: an exploratory factor analysis on the Cambridge depersonalization scale. Psychol. Med. 35 (10), 1523–1532.
- Sierra, M., Berrios, G.E., 1998. Depersonalization: neurobiological perspectives. Biol. Psychiatry 44 (9), 898–908, 1.
- Sierra, M., Berrios, G.E., 2000. The Cambridge depersonalization scale: a new instrument for the measurement of depersonalization. Psychiatry Res. 93 (2), 153–164.
- Sierra, M., David, A.S., 2011. Depersonalisation: a selective impairment of self-awareness. Conscious. Cogn. 20 (1), 99–108.
- Simeon, D., Knutelska, M., Nelson, D., Guralnik, O., 2003. Feeling unreal: a depersonalization disorder update of 117 cases. J. Clin. Psychiatry 64, 990–997.
- Soffer-Dudek, N., 2014. Dissociation and dissociative mechanisms in panic disorder, obsessive-compulsive disorder, and depression: a review and heuristic framework. Am. Psychol. Assoc. 1 (3), 243–270.
- Soffer-Dudek, N., 2017. Daily elevations in dissociative absorption and depersonalization in a nonclinical sample are related to daily stress and psychopathological symptoms. Psychiatry 80 (3), 265–278. https://doi.org/10.1080/00332747.2016.1247622.
- Spiegel, D., Hunt, T., Dondershine, H.E., 1988. Dissociation and hypnotizability in posttraumatic stress disorder. Am. J. Psychiatry 145 (3), 301–305.
- Spinhoven, P., Van Dyck, R., Hoogduin, K., Schaap, C., 1991. Differences in hypnotisability of Dutch psychiatric outpatients according to two different scales. Aust. J. Clin. Exp. Hypn. 19 (2), 107–116.
- Spitzer, C., Barnow, S., Freyberger, H.J., Grabe, H.J., 2006a. Recent developments in the theory of dissociation. World Psychiatry 5 (2), 82–86.
- Spitzer, R.L., Kroenke, K., Williams, J.B.W., Löwe, B., 2006b. A brief measure for assessing generalized anxiety disorder: the GAD-7. Arch. Intern. Med. 166 (10), 1092–1097.
- Terhune, D.B., Cardeña, E., 2015. Dissociative subtypes in posttraumatic stress disorders and hypnosis: Neurocognitive parallels and clinical implications. Curr. Dir. Psychol. Sci. 24 (6), 452–457.

- Terhune, D.B., Cardeña, E., Lindgren, M., 2011. Dissociative tendencies and individual differences in high hypnotic suggestibility. Cogn. Neuropsychiatry 16, 113–135.
- Terhune, D.B., Hedman, LRA., 2017. Metacognition of agency is reduced in high hypnotic suggestibility. Cognition 168, 176–181.
- Terhune, D.B., Oakley, D.A., 2020. Hypnosis and imagination. In: Abraham, A. (Ed.), Cambridge Handbook of Imagination. Cambridge University Press, pp. 711–727.
- Vannikov-Lugassi, M., Shalev, H., Soffer-Dudek, N., 2020. From brooding to detachment: rumination longitudinally predicts an increase in depersonalization and derealisation. Psychol. Psychother. Theory Res. Pract. https://doi.org/10.1111/ papt.12279.
- Vonderlin, R., Kleindienst, N., Alpers, G.W., Bohus, M., Lyssenko, L., Schmahl, C., 2018. Dissociation in victims of childhood abuse or neglect: a meta-analytic review. Psychol. Med. 48 (15), 2467–2476.
- Weitzenhoffer, A.M., 1978. Hypnotism and altered states of consciousness. In:
 Sugarman, A., Tarter, R.E. (Eds.), Expanding Dimensions of Consciousness. Springer,
 New York

- Wells, A., Matthews, G., 1994. Attention and Emotion: A Clinical Perspective. Lawrence Erlbaum Associates, Inc.
- Wieder, L., Brown, R., Thompson, T., Terhune, D.B., 2021. Suggestibility in functional neurological disorder: a meta-analysis. J. Neurol. Neurosurg. Psychiatry 92 (2), 150–157. https://doi.org/10.1136/jnnp-2020-323706.
- Wieder, L., Brown, R.J., Thompson, T., Terhune, D.B., 2022. Hypnotic suggestibility in dissociative and related disorders: a meta-analysis. Neurosci. Biobehav. Rev.
- Wieder, L., Terhune, D.B., 2019. Trauma and anxious attachment influence the relationship between suggestibility and dissociation: a moderated-moderation analysis. Cogn Neuropsychiatry 24 (3), 191–207.
- Woody, E.Z., Sadler, P., 2008. Dissociation theories of hypnosis. In: Nash, M., Barnier, A. J. (Eds.), The Oxford Handbook of Hypnosis: Theory, Research and Practice. Oxford University Press, Oxford, pp. 81–110.
- Yard, S.S., DuHamel, K.N., Galynker, II., 2008. Hypnotizability as a potential risk factor for posttraumatic stress: a review of quantitative studies. Int. J. Clin. Exp. Hypn. 56 (3), 334–356. Jul.